



What's in This Section

Parts Illustration	. 7
Parts Illustration - Interior View	. 7
Parts Illustration - Exterior View	. 8
Parts Illustration - 2-Panel (ASR)	. 9
Parts Illustration - 2-Panel (AP)	10
Parts Illustration - 3-Panel (SASR)	11
Unit Sizes	12
Standard and Custom Door Sizes	12
400 Series Product Label	12
Unit Size Chart - Single Panel and 2-Panel Doors	13
Unit Size Chart - 3-Panel Doors	
Panel Replacement Reference	15
Product History	16
Milestones	16
Panels - Active	
Active Panel Graphic	
Active Panel Size Table	
Active Panels	
Active Panel - High-Performance-Low-E4® Tempered Blinds Between Glass	
Active Panel - High-Performance-Low-E4® Tempered	
Active Panel - High-Performance-Low-E4 [®] Smart Sun Tempered	
Active Panel - High-Performance-Low-E4 [®] Sun Tempered	
Active Panel - High-Performance™ Sun II Tempered	27
Active Panel - High-Performance-Low-E4 [®] Tempered Finelight™ Colonial	28
Panel Parts - Active	29
Panels - Passive	31
Passive Panel Graphic	31
Passive Panel Size Table	32
Passive Panels - Handle Activated (1993 to Present)	33
Passive Panel - High-Performance-Low-E4® Tempered Blinds Between Glass	33
Passive Panel - Handle Activated / High-Performance-Low-E4® Tempered	
Passive Panel - Handle Activated / High-Performance-Low-E4 [®] Smart Sun Temp	37
Passive Panel - Handle Activated / High-Performance-Low-E4 [®] Sun Tempered	40
Passive Panel - Handle Activated / High-Performance™ Sun II Tempered	43
Passive Panel - Handle Activated / HP-Low-E4 [®] Temp Finelight™ Colonial	44
Panel Astragal - Handle Activated (2004 to Present)	47
Panel Astragal - Handle Activated (1993 to 2003)	48



Astragal Parts	50
Panels - Stationary/Sidelight	51
Stationary Panel Graphic Stationary Panel Size Table Stationary/Sidelight Panels	52
Stat/Side Panel - High-Performance-Low-E4 [®] Tempered Blinds Between Glass Stationary/Sidelight Panel - High-Performance-Low-E4 [®] Tempered	53 54
Stationary/Sidelight Panel - High-Performance-Low-E4 [®] Smart Sun Tempered Stationary/Sidelight Panel - High-Performance-Low-E4 [®] Sun Tempered	
Stationary/Sidelight Panel - High-Performance-Low-E4 Sun I Tempered	
Stationary/Sidelight Panel - HP-Low-E4® Tempered Finelight™ Colonial	
Panel Stops - Stationary	
Panel Astragal - Stationary	
Panel Parts - Stationary/Sidelight	
Shared Panel Parts	
Panel Parts - Binds Between the Glass	68
Glass Stops	69
Gasket Weatherstrip	70
Watershed	. 70
Watershed Weatherstrip	. 71
Cartons	71
Insect Screens	72
Insect Screen Graphic - Gliding	72
Insect Screens - Gliding (Universal)	73
Insect Screen Parts and Hardware - Gliding	74
Insect Screen Graphic - Hinged	
Insect Screen - Hinged	
Insect Screen Bug Strips - Hinged	
Insect Screen Parts and Hardware - Hinged	
Insect Screen Astragal - Hinged / Double	
Double Insect Screen Track Kits	
Double Insect Screen Tracks	
Double Insect Screen Track Covers (Read)	
Universal Insect Rescreening Kits	
Grilles	
Interior Grilles - Custom	
Interior Grilles - Custom Interior Grilles - Colonial / 7/8" Wood / Natural Interior	
Interior Grilles - Colonial / 7/8" Wood / Natural Interior	
Interior Grilles - Coloniar / //a Wood / Premished interior	
Interior Grilles - Prairie A / 7/8" Wood / Prefinished Interior	
Interior Grille Parts	
Hardware	



	Andersen® Half Trim Set Kits - Interior	. 99
	Andersen® Half Trim Set Kits - Exterior	100
	Construction Trim Set	101
	Andersen® Hardware - Tribeca®	102
	Andersen® Hardware - Anvers®	106
	Andersen® Hardware - Albany	109
	Andersen® Hardware - Newbury®	112
	Andersen® Hardware - Covington™	116
	Andersen® Hardware - Whitmore®	119
	Andersen® Hardware - Encino®	123
	Andersen® Hardware - Yuma®	126
	Designer Hardware - FSB®	129
	Designer Hardware - Baldwin®	135
	Designer Hardware - Ashley Norton	140
	Andersen® Shared Trim Set Parts	144
	Andersen® Shared Key Lock Parts	147
	Andersen® Vintage Trim Set Hardware	149
	Lock Mechanisms	150
	Service Lock Mechanisms	152
	Vintage Lock Mechanisms	153
	Hook Bolt Parts	153
	Vintage Hook Bolt Parts	154
	Flush Bolt Parts	
	Vintage Flush Bolt Parts	156
	Latch Bolt Parts	157
	Vintage Latch Bolt Parts	158
	Hinge Parts	159
	Vintage Hinge Parts	161
	Installation Kits	164
	Andersen® Miscellaneous Hardware Parts	165
	Fasteners	167
Frame	es	169
	Frame - Single Panel	169
	Frames	
	Sill Components	171
	Installation Flanges	173
	Installation Kits	173
	Astragal	174
	Insect Screen Head Guide	175
	Fastener Covers	176
	Extension Jambs - Interior	178
	Extension Jamb Kits - Exterior	183
	Extension Jamb Covers	186
	Sill Ramp Parts	187



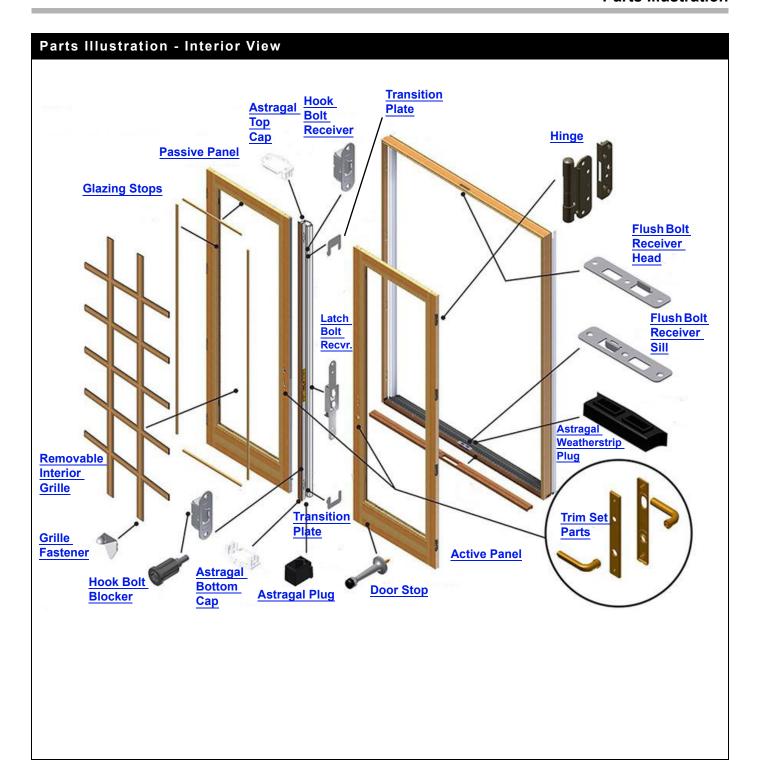
	Frame Parts	189
	Joining Components	190
	Fiberglass Joining Exploded View	190
	Fiberglass Joining Kits	191
	Fiberglass Joining Hardware Kits	192
	Fiberglass Joining Kit Components	193
	Narrow Mull Joining Kits	
	Support Mull Joining Kits	
	Aluminum Reinforced Joining Kit Components	
	Vintage LVL Joining Kit Components	
	Universal Drip Cap - Continuous	
	Art Glass Components	203
	Art Glass Stops	
	Art Glass Hardware	203
•		
Sto	ormwatch® Protection (Coastal Product)	
	Panels - Active	205
	Panel - Active / Single (Impact Resistant)	205
	Panel - Active / Double / AP (Impact Resistant)	
	Panel - Active / Double / PA (Impact Resistant)	206
	Panels - Passive	207
	Panel - Passive	207
	Panel Astragal - Stainless Steel (Impact Resistant)	208
	Panels - Stationary	209
	Panel - Stationary (Impact Resistant)	209
	Hardware 2	210
	Lock Mechanism (Impact Resistant)	210
	Frames	211
	Complete Sill Assembly (Impact Resistant)	211
	Head Jamb Assembly (Impact Resistant)	
	Side Jamb Assembly (Impact Resistant)	
	Sill Components (Impact Resistant)	211
Sei	rvice Replacement	13
	Service Replacement Only Parts	213
	Service Replacement Only Parts	213
	Exterior Grilles	214
	Exterior Grilles - Low Definition (LDN)	
	Exterior Grilles - High Definition (HDN)	
	Interior Grilles - High Definition (HDN)	
	Shims	218



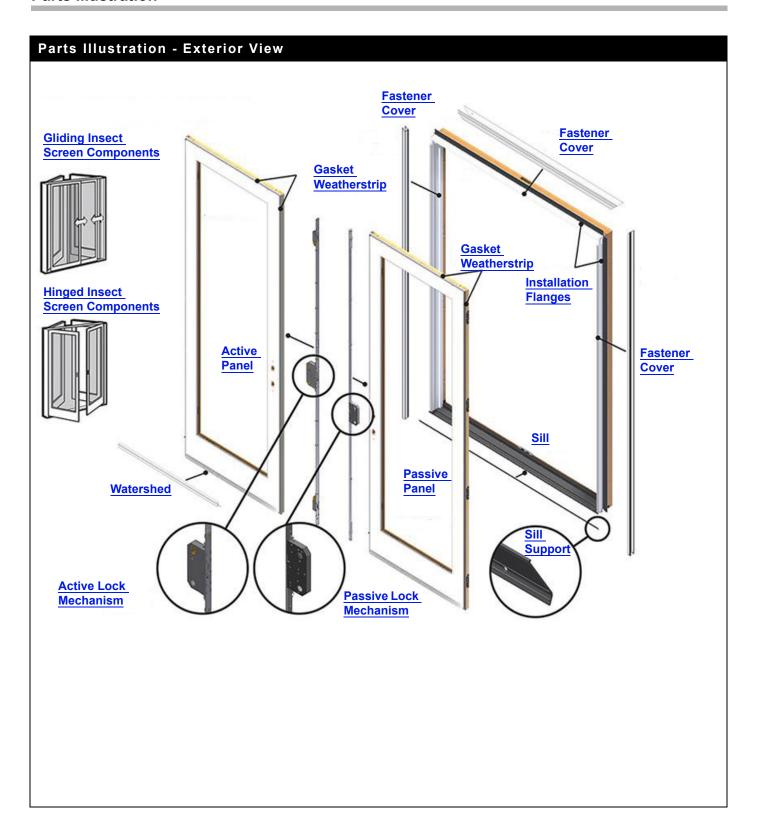


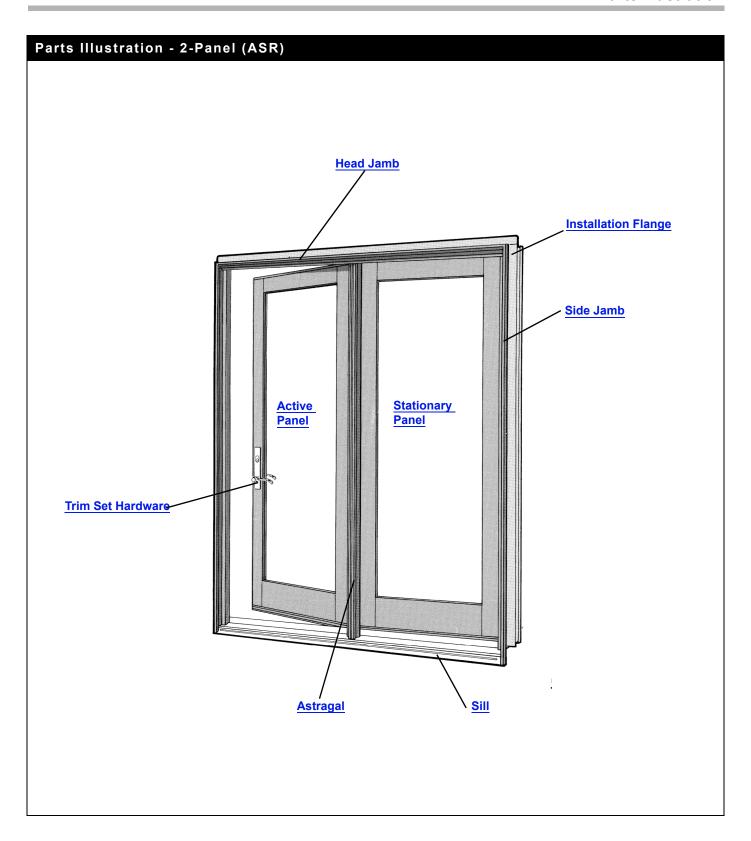


2 Panel, 3 Panel, and Stationary

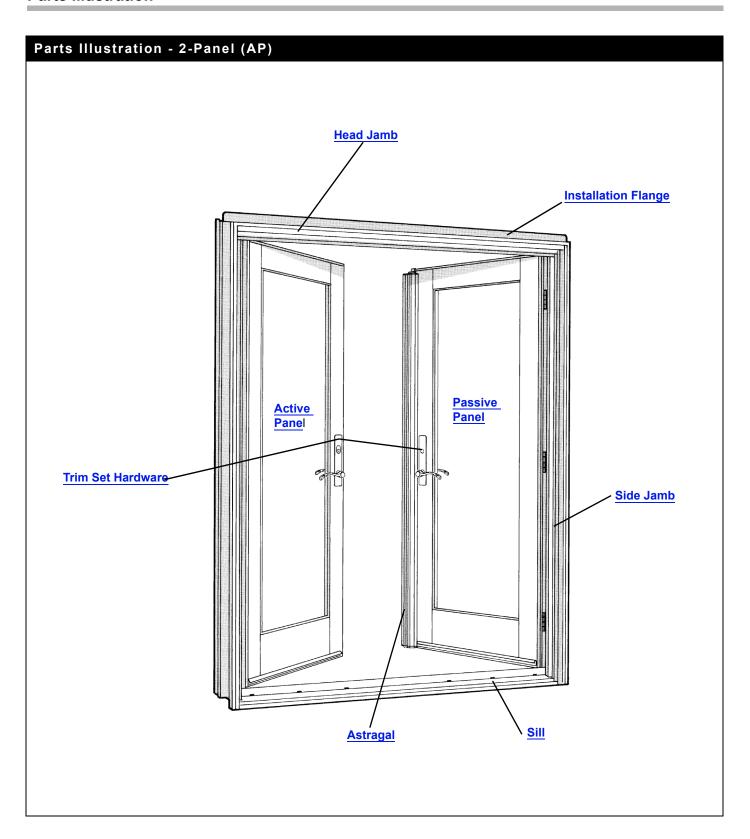


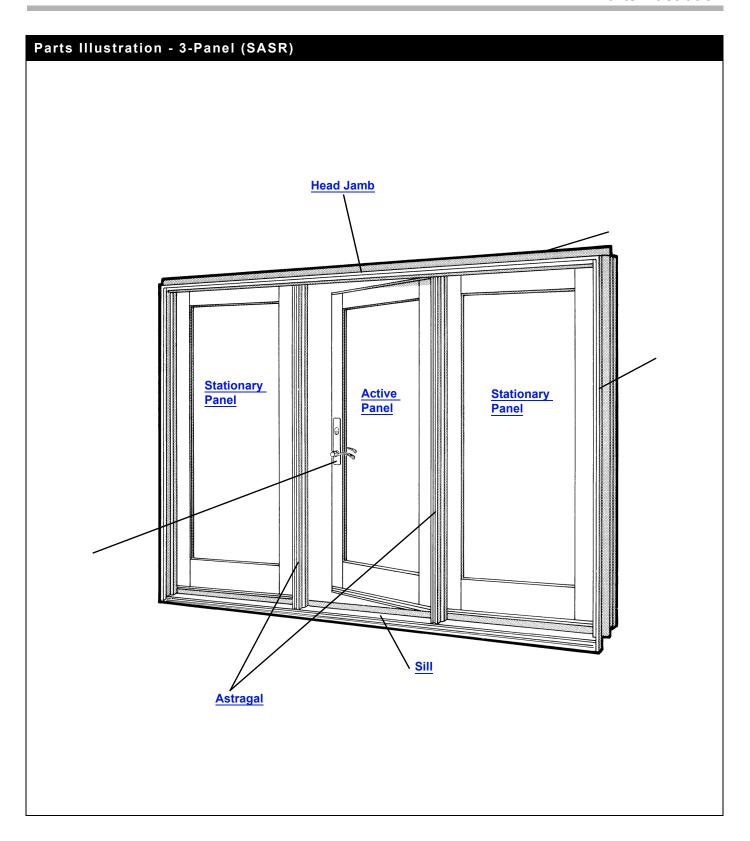














Unit Sizes

Standard and Custom Door Sizes

Note:

Frenchwood Hinged Doors are available in standard sizes (see standard size charts, <u>page 13</u>). Replacement parts for some standard doors can be ordered using the numbers listed in this catalog. Many replacement parts for standard doors are made to order. These items are ordered using the Product ID found on the identification label and a description of the part needed. See <u>Service Guide 9051877</u>.

Frenchwood Hinged Doors are also available in custom sizes in 1/8" increments between the smallest and the largest standard sizes. Most replacement parts for custom-sized doors are made to order and can be ordered with the Product ID found on the identification label and a description of the part needed. See Service Guide 9051877.

400 Series Product Label

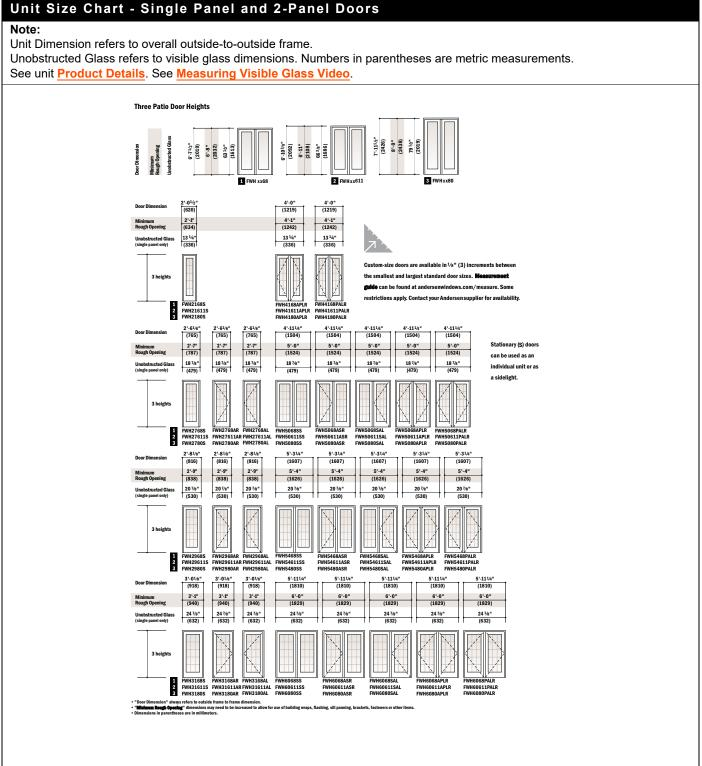
Note:

Every Frenchwood Hinged Door will have an identification label **or** glass etching containing a unique Product ID. The Product ID on Frenchwood Hinged Door will be located at the top of the door frame or etched into the glass. See <u>Service Guide 9051877</u>. The Product ID may be up to 14 digits long (excluding hyphens), depending on the age of the unit. Replacement parts will also get their own unique Product ID. When ordering replacement parts, providing the Product ID ensures that replacement parts match the specifications.

400 Series Frenchwood® Hinged Doors (1988 to Present)

2 Panel, 3 Panel, and Stationary

Unit Sizes



Unit viewed from exterior.



Unit Sizes

Unit Size Chart - 3-Panel Doors

Note:

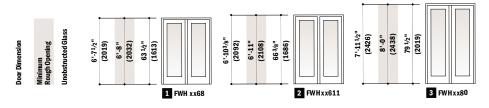
Unit Dimension refers to overall outside-to-outside frame.

Unobstructed Glass refers to visible glass dimensions. Numbers in parentheses are metric measurements.

See Measuring Visible Glass Video.

Three Patio Door Heights

7'-111/8"



7'-111/8"

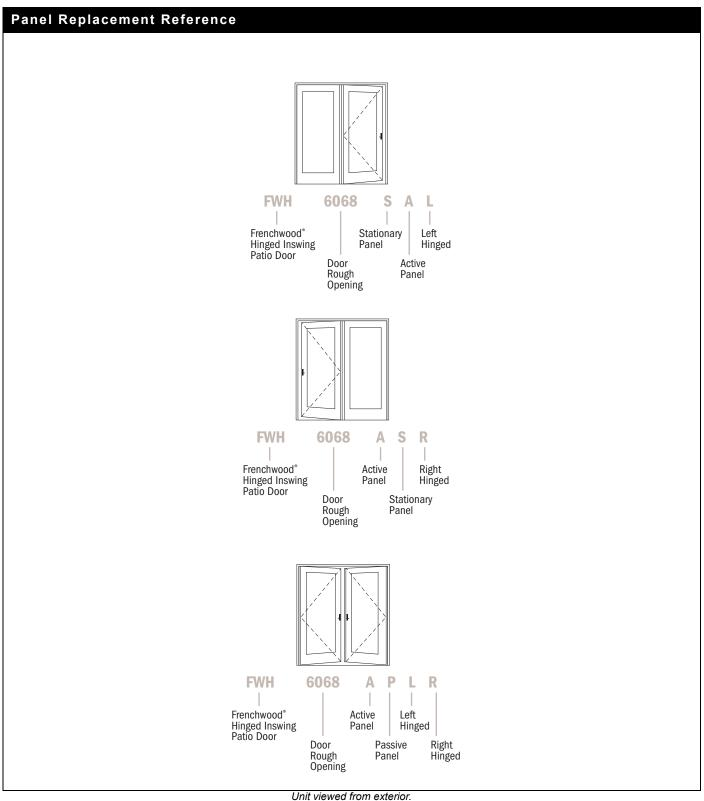
1 -11-/8	1 -11-/8	1 -11-/8
(2416)	(2416)	(2416)
8'-0"	8'-0"	8'-0"
(2438)	(2438)	(2438)
20 7/8"	20 7/8"	20 7/8"
(530)	(530)	(530)
FWH80611SSS	FWH80611SASR	FWH8068SASL FWH80611SASL FWH8081SASL
8'-111/8"	8'-11 ¹ /8"	8'-11 ¹ /8"
(2721)	(2721)	(2721)
9'-0"	9'-0"	9'-0"
(2743)	(2743)	(2743)
24 7/8"		24 7/8"
	24 7/8"	
(632)	(632)	(632)
FWH9068SSS FWH90611SSS FWH9080SSS	FWH9068SASR FWH90611SASR FWH9080SASR	FWH9068SASL FWH90611SASL FWH9080SASL

7'-111/8"

- "Door Dimension" always refers to outside frame to frame dimension.
- "Minimum Rough Opening" dimensions may need to be increased to allow for use of building wraps, flashing, sill panning, brackets, fasteners or other items.
 Dimensions in parentheses are in millimeters.

Unit viewed from exterior.

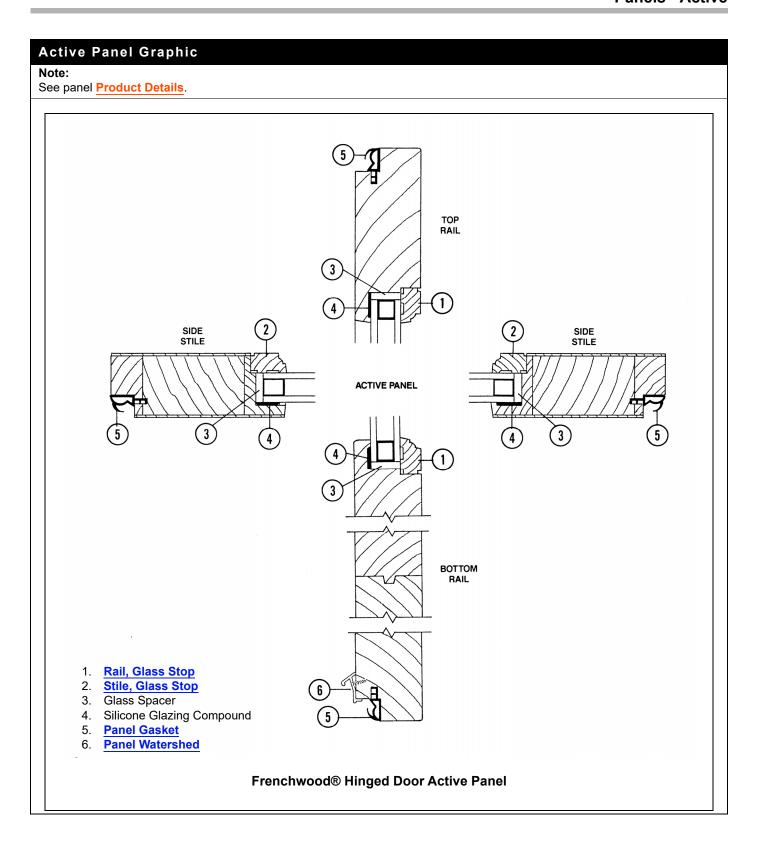
Unit Sizes





Product History

Milestones 2022 Interior White finish changed to painted finish. See Bulletin 14.22 2012 Decommission of Andersen® 400 Series Frenchwood® Patio Doors with Stormwatch® Protection. 2009 Albany Hardware in finishes of White, Stone, Gold Dust and Black introduced. 2007 Custom sizes introduced in Product Guide for Professionals. See Standard and Custom Door Sizes. 2007 Factory assembled doors introduced. 2004 Hardware finishes of Distressed Bronze and Distressed Nickel introduced. 2004 Hardware collections with seven hardware styles introduced. 2003 Stormwatch® Protection (Coastal Product) with design pressure upgrades, glass options and structural enhancements introduced. 2001 Forest Green introduced. 2000 PI option (pre-finished inside) for panels and grilles introduced. 1999 Maple and Oak interiors introduced. 1998 Estate Style hardware (now called Newbury®) introduced. 1994 Hinged insect screens (double AP/PA) introduced. 1992 Exterior extension jambs introduced. 1991 Sandtone color introduced. 1991 Neutral color (gray) sill introduced. 1990 Hinged insect screens (single) introduced. 1990 Mull kits (narrow and support) introduced. 1990 Exterior sill extender introduced. 1990 Double jamb (AP/PA) doors introduced. 1988 Frenchwood® Hinged Doors introduced.





Active Panel Size Table

Note:

This product is not intended to be reglazed. Panels with defective glass should be replaced.

1" finelight profile is standard, with color matching exterior color of panel.

Maple and Oak finishes introduced in 1999.

White painted finish in 2000.

White PVC veneer wrap in 2001.

Overall Active Panel is measured outside edge to outside edge of frame.

Unobstructed Glass is dimension from outside edge to outside edge of visible glass only.

Actual Glass is dimension of outside edge to outside edge of glass, including glass that is not visible.

Guide to door types:

A: active panel; P: passive panel; S: stationary panel

Unit No.	Type	Overall Active Panel (w x h)	Unobstructed Glass (w x h)	Actual Glass (w x h)
FWH2168	Α	22 ¹ / ₈ × 76 ¹⁵ / ₃₂	13 ¹ / ₄ × 63 ¹ / ₂	14 ³ / ₈ × 64 ⁹ / ₁₆
FWH21611	Α	22 ¹ / ₈ × 79 ¹¹ / ₃₂	13 ¹ / ₄ × 66 ³ / ₈	14 ³ / ₈ × 67 ⁹ / ₁₆
FWH2176	Α	22 ¹ / ₈ × 86 ¹⁵ / ₃₂	13 ¹ / ₄ × 73 ¹ / ₂	14 ³ / ₈ × 74 ⁹ / ₁₆
FWH2180	Α	22 ¹ / ₈ × 92 ¹⁵ / ₃₂	13 ¹ / ₄ × 79 ¹ / ₂	14 ³ / ₈ × 80 ⁹ / ₁₆
FWH2768	Α	27 ³ / ₄ × 76 ¹⁵ / ₃₂	18 ⁷ / ₈ × 63 ¹ / ₂	20 × 64 ⁹ / ₁₆
FWH27611	Α	27 ³ / ₄ × 79 ¹¹ / ₃₂	18 ⁷ / ₈ × 66 ³ / ₈	20 × 67 ⁹ / ₁₆
FWH2776	Α	27 ³ / ₄ × 86 ¹⁵ / ₃₂	18 ⁷ / ₈ × 73 ¹ / ₂	20 × 74 ⁹ / ₁₆
FWH2780	Α	27 ³ / ₄ × 92 ¹⁵ / ₃₂	18 ⁷ / ₈ × 79 ¹ / ₂	20 × 80 ⁹ / ₁₆
FWH2968	Α	29 ³ / ₄ × 76 ¹⁵ / ₃₂	20 ⁷ / ₈ × 63 ¹ / ₂	22 × 64 ⁹ / ₁₆
FWH29611	Α	29 ³ / ₄ × 79 ¹¹ / ₃₂	20 ⁷ / ₈ × 66 ³ / ₈	22 × 67 ⁹ / ₁₆
FWH2976	Α	29 ³ / ₄ × 86 ¹⁵ / ₃₂	20 ⁷ / ₈ × 73 ¹ / ₂	22 × 74 ⁹ / ₁₆
FWH2980	Α	29 ³ / ₄ × 92 ¹⁵ / ₃₂	20 ⁷ / ₈ × 79 ¹ / ₂	22 × 80 ⁹ / ₁₆
FWH3168	Α	33 ³ / ₄ × 76 ¹⁵ / ₃₂	24 ⁷ / ₈ × 63 ¹ / ₂	$26 \times 64^{9}/_{16}$
FWH31611	Α	33 ³ / ₄ × 79 ¹¹ / ₃₂	24 ⁷ / ₈ × 66 ³ / ₈	26 × 67 ⁹ / ₁₆
FWH3176	Α	33 ³ / ₄ × 86 ¹⁵ / ₃₂	24 ⁷ / ₈ × 73 ¹ / ₂	26 × 74 ⁹ / ₁₆
FWH3180	Α	33 ³ / ₄ × 92 ¹⁵ / ₃₂	24 ⁷ / ₈ × 79 ¹ / ₂	26 × 80 ⁹ / ₁₆

400 Series Frenchwood® Hinged Doors (1988 to Present)

2 Panel, 3 Panel, and Stationary

Panels - Active

Active Panels

Note

Active panels for custom sized doors are made to order. Product ID label is located on head jamb frame cover. Maple and oak finish introduced in 1999, prefinished white in 2000. Panel includes watershed and gasket. See iQ+ for additional glazing types available by description/configured.

See Service Guide 0005106.

To order, state:

- 1. Description of part (Active Panel)
- 2. Handing (RH or LH)
- 3. Quantity
- 4. Product ID (from product label, see Service Guide 9051877.)
- 5. Options Desired (if different than original product)

Active Panel - High-Performance-Low-E4® Tempered Blinds Between Glass

Note:

Select sizes available in Pine.

Active	Active Panel / High-Performance-Low-E4® Tempered BBG / Pine Interior (2019 to Present)											
					Exte	erior						
		Wh	nite	Terra	itone	Sand	Itone	Forest	Green			
						rior						
					PII	NE						
	Unit No.	Left	Right	Left	Right	Left	Right	Left	Right			
27	FWH2768	By description										
21	FWH27611	By description										
31	FWH3168	By description										
JI	FWH31611	By description										



Active Panel - High-Performance-Low-E4® Tempered

Note:

Available in Pine, Maple, Oak and White.

Activ	Active Panel / High-Performance-Low-E4® Tempered / Pine Interior											
	Exterior											
		Wh	nite	Terra	itone	Sand	Itone	Forest Green				
					Inte							
					PII	VE						
	Unit No.	Left	Right	Left	Right	Left	Right	Left	Right			
	FWH2168	By description										
21	FWH21611	By description										
41	FWH2176	By description										
	FWH2180	By description										
	FWH2768	2576404	2576402	2666404	2666402	0922004	0922002	By description	By description			
27	FWH27611	2576405	2576403	2666405	By description	0922005	0922003	By description	By description			
21	FWH2776	By description	By description	By description	By description	0923947	0923946	By description	By description			
	FWH2780	2576604	2576602	2666604	2666602	0922204	0922202	By description	By description			
	FWH2968	2576410	2576408	2666410	2666408	0922010	0922008	By description	By description			
29	FWH29611	2576411	2576409	2666411	2666409	0922011	0922009	By description	By description			
29	FWH2976	By description										
	FWH2980	2576610	2576608	2666610	By description	0922210	0922208	By description	By description			
	FWH3168	2576416	2576414	2666416	2666414	0922016	0922014	1267019	1267020			
31	FWH31611	2576417	2576415	2666417	2666415	0922017	0922015	By description	By description			
31	FWH3176	By description										
	FWH3180	2576616	2576614	2666616	2666614	0922216	0922214	By description	By description			

400 Series Frenchwood® Hinged Doors (1988 to Present) 2 Panel, 3 Panel, and Stationary

Panels - Active

Activ	e Panel / <u>High</u>	n-Performan	ce-Low-E4®	Tempered	/ Maple Inte	erior					
			Exterior								
		Wh	nite	Terra	itone	Sand	ltone	Forest	Green		
					Inte						
					MAI	PLE					
	Unit No.	Left	Right	Left	Right	Left	Right	Left	Right		
	FWH2168	By description	By description	By description	By description	By description	By description	By description	By description		
21	FWH21611	By description	By description	By description	By description	By description	By description	By description	By description		
4 I	FWH2176	By description	By description	By description	By description	By description	By description	By description	By description		
	FWH2180	By description	By description	By description	By description	By description	By description	By description	By description		
	FWH2768	By description	By description	By description	By description	By description	By description	By description	By description		
27	FWH27611	By description	By description	By description	By description	By description	By description	By description	By description		
4 1	FWH2776	By description	By description	By description	By description	By description	By description	By description	By description		
	FWH2780	By description	By description	By description	By description	By description	By description	By description	By description		
	FWH2968	By description	By description	By description	By description	By description	By description	By description	By description		
29	FWH29611	By description	By description	By description	By description	By description	By description	By description	By description		
29	FWH2976	By description	By description	By description	By description	By description	By description	By description	By description		
	FWH2980	By description	By description	By description	By description	By description	By description	By description	By description		
	FWH3168	2576788	By description	By description	By description	By description	0922190	By description	By description		
31	FWH31611	By description	By description	By description	By description	By description	By description	By description	By description		
JI	FWH3176	By description	By description	By description	By description	By description	0922191	By description	By description		
	FWH3180	By description	By description	By description	By description	By description	By description	By description	By description		



Activ	e Panel / <u>High</u>	-Performan	ce-Low-E4®	Tempered	/ Oak Interi	or			
					Exte	erior			
		Wh	nite	Terra	itone	Sand	Itone	Forest	Green
					Inte				
					0/				
	Unit No.	Left	Right	Left	Right	Left	Right	Left	Right
	FWH2168	By description	By description	By description	By description	By description	By description	By description	By description
21	FWH21611	By description	By description	By description	By description	By description	By description	By description	By description
4 I	FWH2176	By description	By description	By description	By description	By description	By description	By description	By description
	FWH2180	By description	By description	By description	By description	By description	By description	By description	By description
	FWH2768	2576715	By description	By description	By description	By description	By description	By description	By description
27	FWH27611	By description	By description	By description	By description	By description	By description	By description	By description
4 1	FWH2776	By description	By description	By description	By description	By description	By description	By description	By description
	FWH2780	By description	By description	By description	By description	By description	By description	By description	By description
	FWH2968	By description	By description	By description	By description	By description	By description	By description	By description
29	FWH29611	By description	By description	By description	By description	By description	By description	By description	By description
29	FWH2976	By description	By description	By description	By description	By description	By description	By description	By description
	FWH2980	By description	By description	By description	By description	By description	By description	By description	By description
	FWH3168	2576727	2576725	2666532	2666530	0922132	0922130	By description	By description
31	FWH31611	By description	By description	By description	By description	By description	By description	By description	By description
31	FWH3176	By description	By description	By description	By description	By description	By description	By description	By description
	FWH3180	By description	By description	By description	By description	By description	By description	By description	By description

Active	Panel / High-Perf	ormance-Low-E	4® Tempered /	Interior	White			
		Exte	erior			Exte	erior	
		Wh	nite			Wł	nite	
		Inte	rior			Inte	rior	
		Wh	nite			White		
	Unit No.	Left	Right		Unit No.	Left	Right	
	FWH2168	By description	By description	29	FWH2968	2578654	2578655	
21	FWH21611	By description	By description		FWH29611	2578656	2578657	
4 I	FWH2176	By description	By description		23	23	FWH2976	By description
	FWH2180	By description	By description		FWH2980	By description	2578659	
	FWH2768	2578648	2578649		FWH3168	2578660	2578661	
27	FWH27611	2578650	2578651	31	FWH31611	2578662	2578663	
41	FWH2776	By description	By description	31	FWH3176	By description	By description	
	FWH2780	2578652	2578653		FWH3180	2578664	2578665	

400 Series Frenchwood® Hinged Doors (1988 to Present)

2 Panel, 3 Panel, and Stationary

Panels - Active

Active Panel - High-Performance-Low-E4® Smart Sun Tempered

Active Panel / High-Performance-Low-E4® Smart Sun Tempered

Note:

High-Performance™ Smart Sun Tempered Active Panels in Pine, Maple, Oak and Interior White are available by description.



Active Panel - High-Performance-Low-E4® Sun Tempered

Note:

Available in Pine, $\underline{\text{Maple}}$, $\underline{\text{Oak}}$ and $\underline{\text{White}}$.

		Exterior								
		Wh	nite	Terra	itone	Sand	ltone	Forest	Green	
						rior				
						NE				
	Unit No.	Left	Right	Left	Right	Left	Right	Left	Right	
	FWH2168	By description								
21	FWH21611	By description								
4 I	FWH2176	By description								
	FWH2180	By description								
	FWH2768	2576834	2576832	2666834	2666832	0922404	0922402	By description	By description	
27	FWH27611	By description								
Z I	FWH2776	By description								
	FWH2780	By description	0922602	By description	By description					
	FWH2968	2576840	2576838	2666840	2666838	0922410	0922408	By description	By description	
29	FWH29611	2576841	By description	2666841	By description					
23	FWH2976	By description								
	FWH2980	2577040	By description							
	FWH3168	2576846	2576844	2666846	2666844	0922416	0922414	By description	By description	
31	FWH31611	2576847	2576845	2666847	By description	0922417	0922415	By description	By description	
JI	FWH3176	By description								
	FWH3180	2577046	2577044	2667046	2667044	0922616	0922614	By description	By description	

400 Series Frenchwood® Hinged Doors (1988 to Present) 2 Panel, 3 Panel, and Stationary

Panels - Active

Activ	e Panel / <u>High</u>	n-Performan	ce-Low-E4®	Sun Temp	ered / Mapl	e Interior				
					Exte	erior				
		Wh	nite	Terra	Terratone Sandtone				Green	
					Inte					
		MAPLE								
	Unit No.	Left	Right	Left	Right	Left	Right	Left	Right	
	FWH2168	By description	By description	By description	By description	By description	By description	By description	By description	
21	FWH21611	By description	By description	By description	By description	By description	By description	By description	By description	
4 I	FWH2176	By description	By description	By description	By description	By description	By description	By description	By description	
	FWH2180	By description	By description	By description	By description	By description	By description	By description	By description	
	FWH2768	By description	By description	By description	By description	By description	By description	By description	By description	
27	FWH27611	By description	By description	By description	By description	By description	By description	By description	By description	
Z 1	FWH2776	By description	By description	By description	By description	By description	By description	By description	By description	
	FWH2780	By description	By description	By description	By description	By description	By description	By description	By description	
	FWH2968	By description	By description	By description	By description	By description	By description	By description	By description	
29	FWH29611	By description	By description	By description	By description	By description	By description	By description	By description	
23	FWH2976	By description	By description	By description	By description	By description	By description	By description	By description	
	FWH2980	By description	By description	By description	By description	By description	By description	By description	By description	
	FWH3168	By description	By description	By description	By description	By description	By description	By description	By description	
31	FWH31611	By description	By description	By description	By description	By description	By description	By description	By description	
JI	FWH3176	By description	By description	By description	By description	By description	By description	By description	By description	
	FWH3180	By description	By description	By description	By description	By description	By description	By description	By description	



Activ	e Panel / <u>High</u>	ı-Performan	ce-Low-E4®	Sun Temp	ered / Oak I	nterior			
					Exte	erior			
		Wh	nite	Terratone San			dtone Forest		Green
						erior			
					<u>O</u> /;	<u>AK</u>			
	Unit No.	Left	Right	Left	Right	Left	Right	Left	Right
	FWH2168	By description							
21	FWH21611	By description							
4 I	FWH2176	By description							
	FWH2180	By description							
	FWH2768	By description							
27	FWH27611	By description							
4 1	FWH2776	By description							
	FWH2780	By description							
	FWH2968	By description							
29	FWH29611	By description							
23	FWH2976	By description							
	FWH2980	By description							
	FWH3168	By description							
31	FWH31611	By description							
J 1	FWH3176	By description							
	FWH3180	By description							

		Exte	erior			Exte	erior
		Wh	ite			Wh	nite
		Inte	rior			Inte	erior
		Wh	ite			Wi	nite
	Unit No.	Left	Right		Unit No.	Left	Right
	FWH2168	By description	By description	29	FWH2968	By description	By description
21	FWH21611	By description	By description		FWH29611	By description	By description
4 I	FWH2176	By description	By description	29	FWH2976	By description	By description
	FWH2180	By description	By description		FWH2980	By description	By description
	FWH2768	By description	By description		FWH3168	2578349	2578350
27	FWH27611	By description	By description	21	FWH31611	2578351	By description
4 1	FWH2776	By description	By description	31	FWH3176	By description	By description
	FWH2780	By description	By description		FWH3180	2578353	2578354

400 Series Frenchwood® Hinged Doors (1988 to Present)

2 Panel, 3 Panel, and Stationary

Panels - Active

Active Panel - High-Performance™ Sun II Tempered

Panels - Active / High-Performance™ Sun II Tempered

Note

High-Performance™ Sun II Tempered Active Panels in Pine, Maple, Oak, and Interior White are available by description.



Active Panel - High-Performance-Low-E4® Tempered Finelight™ Colonial

Note:

Available in Pine, Maple, Oak and White.

					Exte	erior			
		Wh	nite	Terra	Terratone		ltone	Forest Green	
					Inte				
					PII	NE			
	Unit No.	Left	Right	Left	Right	Left	Right	Left	Right
	FWH2168	By description							
21	FWH21611	By description							
4 I	FWH2176	By description							
	FWH2180	By description							
	FWH2768	By description							
27	FWH27611	By description							
Z I	FWH2776	By description							
	FWH2780	By description							
	FWH2968	By description	2576426	By description	By description	By description	0922026	By description	By description
29	FWH29611	By description							
29	FWH2976	By description							
	FWH2980	By description							
	FWH3168	2576430	2576431	2666430	2666431	0922030	0922031	By description	By description
31	FWH31611	2576445	2576446	By description	By description	0922045	0922046	By description	By description
JI	FWH3176	By description							
	FWH3180	By description							

400 Series Frenchwood® Hinged Doors (1988 to Present)

2 Panel, 3 Panel, and Stationary

Panels - Active

Panel Parts - Active

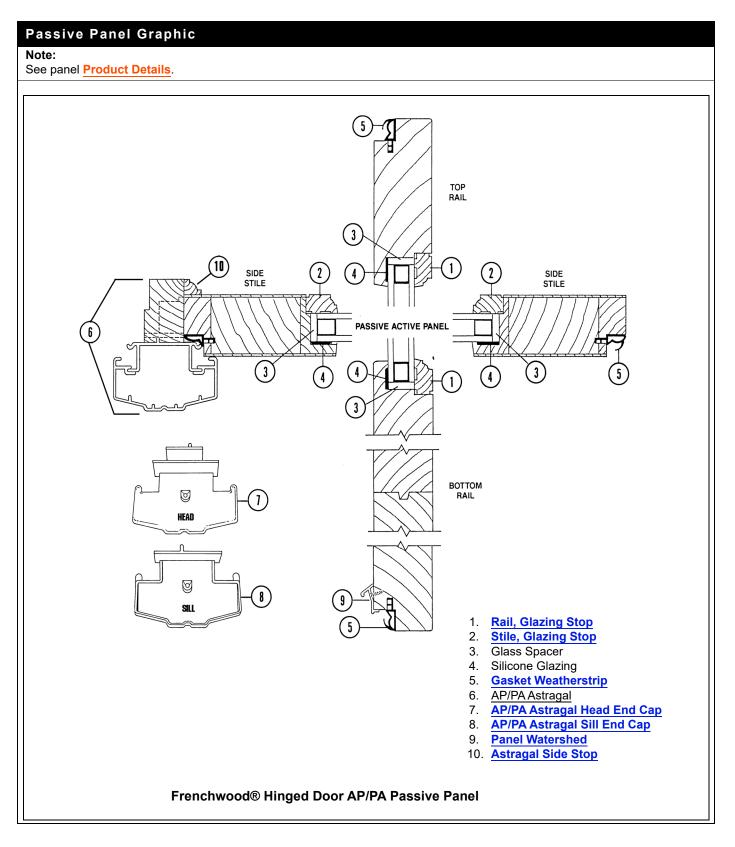
Panel	- Active / Hig	ıh-Performaı	nce-Low-E4	® Tempere	d Finelight [⊤]	M Colonial /	Maple Inter	rior		
					Exte	erior				
		Wh	iite	Terra	itone	Sand	ltone	one Forest Green		
					Inte MA	rior PLE				
	Unit No.	Left	Right	Left	Right	Left	Right	Left	Right	
	FWH2168	By description	By description	By description	By description	By description	By description	By description	By description	
21	FWH21611	By description	By description	By description	By description	By description	By description	By description	By description	
4 I	FWH2176	By description	By description	By description	By description	By description	By description	By description	By description	
	FWH2180	By description	By description	By description	By description	By description	By description	By description	By description	
	FWH2768	By description	By description	By description	By description	By description	By description	By description	By description	
27	FWH27611	By description	By description	By description	By description	By description	By description	By description	By description	
4 1	FWH2776	By description	By description	By description	By description	By description	By description	By description	By description	
	FWH2780	By description	By description	By description	By description	By description	By description	By description	By description	
	FWH2968	By description	By description	By description	By description	By description	By description	By description	By description	
29	FWH29611	By description	By description	By description	By description	By description	By description	By description	By description	
23	FWH2976	By description	By description	By description	By description	By description	By description	By description	By description	
	FWH2980	By description	By description	By description	By description	By description	By description	By description	By description	
	FWH3168	By description	By description	By description	By description	By description	By description	By description	By description	
31	FWH31611	By description	By description	By description	By description	By description	By description	By description	By description	
JI	FWH3176	By description	By description	By description	By description	By description	By description	By description	By description	
	FWH3180	By description	By description	By description	By description	By description	By description	By description	By description	



					Exte	erior					
		Wh	nite	Terra	Terratone		Sandtone		Green		
		Interior OAK									
	Unit No.	Left	Right	Left	Right	Left	Right	Left	Right		
	FWH2168	By description									
21	FWH21611	By description									
4 I	FWH2176	By description									
	FWH2180	By description									
	FWH2768	By description									
27	FWH27611	By description									
Z I	FWH2776	By description									
	FWH2780	By description									
	FWH2968	By description									
29	FWH29611	By description									
2 3	FWH2976	By description									
	FWH2980	By description									
	FWH3168	2576887	2576888	By description							
31	FWH31611	By description									
JI	FWH3176	By description									
	FWH3180	By description									

Panel	- Active / High-Pe	rformance-Low	-E4® Tempered	Finelig	<u>ht™ Colonial</u> / Ir	nterior White	
		Exte	erior			Ext	erior
		Wh	nite			WI	nite
		Inte	rior			Inte	erior
		Wh	nite			Wi	nite
	Unit No.	Left	Right		Unit No.	Left	Right
	FWH2168	By description	By description	29	FWH2968	By description	By description
21	FWH21611	By description	By description		FWH29611	By description	By description
4 I	FWH2176	By description	By description	29	FWH2976	By description	By description
	FWH2180	By description	By description		FWH2980	By description	By description
	FWH2768	By description	By description		FWH3168	2578147	2578148
27	FWH27611	By description	By description	21	FWH31611	2578149	2578150
21	FWH2776	By description	By description	31	FWH3176	By description	By description
	FWH2780	By description	By description		FWH3180	2578151	By description

Panels - Passive





Panels - Passive

Passive Panel Size Table

Note:

This product is not intended to be reglazed. Panels with defective glass should be replaced.

1" finelight profile is standard, with color matching exterior color of panel.

Maple and Oak finishes introduced in 1999.

White painted finish in 2000.

White PVC veneer wrap in 2001.

Overall Passive Panel is measured outside edge to outside edge of frame.

Unobstructed Glass is dimension from outside edge to outside edge of visible glass only.

Actual Glass is dimension of outside edge to outside edge of glass, including glass that is not visible.

Guide to door types

A: active panel; P: passive panel; S: stationary panel

Unit No.	Type	Overall Passive Panel (w x h)	Unobstructed Glass (w x h)	Actual Glass (w x h)
FWH2168	Р	$22^{1}/_{8} \times 76^{15}/_{32}$	13 ¹ / ₄ × 63 ¹ / ₂	14 ³ / ₈ × 64 ⁹ / ₁₆
FWH21611	Р	22 ¹ / ₈ × 79 ¹¹ / ₃₂	13 ¹ / ₄ × 66 ³ / ₈	14 ³ / ₈ × 67 ⁹ / ₁₆
FWH2176	Р	22 ¹ / ₈ × 86 ¹⁵ / ₃₂	13 ¹ / ₄ × 73 ¹ / ₂	14 ³ / ₈ × 74 ⁹ / ₁₆
FWH2180	Р	$22^{1}/_{8} \times 92^{15}/_{32}$	13 ¹ / ₄ × 79 ¹ / ₂	14 ³ / ₈ × 80 ⁹ / ₁₆
FWH2768	Р	27 ³ / ₄ × 76 ¹⁵ / ₃₂	18 ⁷ / ₈ × 63 ¹ / ₂	20 × 64 ⁹ / ₁₆
FWH27611	Р	27 ³ / ₄ × 79 ¹¹ / ₃₂	18 ⁷ / ₈ × 66 ³ / ₈	20 × 67 ⁹ / ₁₆
FWH2776	Р	27 ³ / ₄ × 86 ¹⁵ / ₃₂	18 ⁷ / ₈ × 73 ¹ / ₂	20 × 74 ⁹ / ₁₆
FWH2780	Р	27 ³ / ₄ × 92 ¹⁵ / ₃₂	18 ⁷ / ₈ × 79 ¹ / ₂	20 × 80 ⁹ / ₁₆
FWH2968	Р	29 ³ / ₄ × 76 ¹⁵ / ₃₂	20 ⁷ / ₈ × 63 ¹ / ₂	22 × 64 ⁹ / ₁₆
FWH29611	Р	29 ³ / ₄ × 79 ¹¹ / ₃₂	20 ⁷ / ₈ × 66 ³ / ₈	22 × 67 ⁹ / ₁₆
FWH2976	Р	29 ³ / ₄ × 86 ¹⁵ / ₃₂	20 ⁷ / ₈ × 73 ¹ / ₂	22 × 74 ⁹ / ₁₆
FWH2980	Р	$29^{3}/_{4} \times 92^{15}/_{32}$	20 ⁷ / ₈ × 79 ¹ / ₂	22 × 80 ⁹ / ₁₆
FWH3168	Р	$33^{3}/_{4} \times 76^{15}/_{32}$	24 ⁷ / ₈ × 63 ¹ / ₂	26 × 64 ⁹ / ₁₆
FWH31611	Р	$33^{3}/_{4} \times 79^{11}/_{32}$	24 ⁷ / ₈ × 66 ³ / ₈	26 × 67 ⁹ / ₁₆
FWH3176	Р	$33\ ^{3}/_{4} \times 86\ ^{15}/_{32}$	24 ⁷ / ₈ × 73 ¹ / ₂	26 × 74 ⁹ / ₁₆
FWH3180	Р	$33^{3}/_{4} \times 92^{15}/_{32}$	24 ⁷ / ₈ × 79 ¹ / ₂	26 × 80 ⁹ / ₁₆

400 Series Frenchwood® Hinged Doors (1988 to Present)

2 Panel, 3 Panel, and Stationary

Panels - Passive

Passive Panels - Handle Activated (1993 to Present)

Note:

Passive panels for custom sized doors are made to order. Product ID label is located on head jamb frame cover. Maple and oak finish introduced in 1999, prefinished white in 2000. Panel includes watershed and gasket. See iQ+ for additional glazing types available by description/configured.

To order, state:

- 1. Description of part (Passive Panel)
- 2. Handing (RH or LH)
- 3. Quantity
- 4. Product ID (from product label, see Service Guide 9051877.)
- 5. Options Desired (if different than original product)

Passive Panel - High-Performance-Low-E4® Tempered Blinds Between Glass

Note:

Select sizes available in Pine.

Passi	Passive Panel / High-Performance-Low-E4® Tempered BBG / Pine Interior (2019 to Present)											
					Exte	erior						
		White		Terra	Terratone		Sandtone		Green			
						rior						
						NE						
	Unit No.	Left	Right	Left	Right	Left	Right	Left	Right			
27	FWH2768	By description										
21	FWH27611	By description										
31	FWH3168	By description										
J1	FWH31611 By description By description By description By description			By description	By description	By description	By description					



Panels - Passive

Passive Panel - Handle Activated / High-Performance-Low-E4® Tempered

Note:

Available in Pine, $\underline{\text{Maple}}$, $\underline{\text{Oak}}$ and $\underline{\text{White}}$.

	to Present) /				Exte	erior				
		Wh	nite	Terratone Sand			Itone Fore		st Green	
					Inte P[[
	Unit No.	Left	Right	Left	Right	Left	Right	Left	Right	
	FWH2168	By description								
21	FWH21611	By description								
4 I	FWH2176	By description								
	FWH2180	By description								
	FWH2768	2576503	2576505	2666503	2666505	0922103	0922105	By description	By description	
27	FWH27611	2576506	2576508	By description	By description	0922110	By description	By description	By description	
21	FWH2776	By description								
	FWH2780	2576703	2576705	By description	2666705	By description	By description	By description	By description	
	FWH2968	By description	2576517	By description	2666517	0922116	0922117	By description	By description	
29	FWH29611	By description	2576513	By description						
23	FWH2976	By description								
	FWH2980	By description	2576713	By description	2666708	By description	By description	By description	By description	
	FWH3168	2576507	2576509	2666507	2666509	0922107	0922109	By description	By description	
31	FWH31611	2576514	2576515	2666514	2666515	0922114	0922115	By description	By description	
JI	FWH3176	By description								
	FWH3180	2576707	2576709	By description	2666709	0922307	0922309	By description	By description	

400 Series Frenchwood® Hinged Doors (1988 to Present) 2 Panel, 3 Panel, and Stationary

Panels - Passive

	ve Panel / <u>Hig</u> to Present) /		nce™ Low-	E4® Tempe	red with Ha	indle Activa	ted Head a	nd Foot Bol	ts	
					Exte	erior				
		Wh	nite	Terratone		Sandtone		Forest Green		
				Interior MAPLE						
	Unit No.	Left	Right	Left	Right	Left	Right	Left	Right	
	FWH2168	By description	By description	By description	By description	By description	By description	By description	By description	
21	FWH21611	By description	By description	By description	By description	By description	By description	By description	By description	
4 I	FWH2176	By description	By description	By description	By description	By description	By description	By description	By description	
	FWH2180	By description	By description	By description	By description	By description	By description	By description	By description	
	FWH2768	By description	By description	By description	By description	By description	By description	By description	By description	
27	FWH27611	By description	By description	By description	By description	By description	By description	By description	By description	
21	FWH2776	By description	By description	By description	By description	By description	By description	By description	By description	
	FWH2780	By description	By description	By description	By description	By description	By description	By description	By description	
	FWH2968	By description	By description	By description	By description	By description	By description	By description	By description	
29	FWH29611	By description	By description	By description	By description	By description	By description	By description	By description	
29	FWH2976	By description	By description	By description	By description	By description	By description	By description	By description	
	FWH2980	By description	By description	By description	By description	By description	By description	By description	By description	
	FWH3168	By description	By description	By description	By description	By description	By description	By description	By description	
31	FWH31611	By description	By description	By description	By description	By description	By description	By description	By description	
31	FWH3176	By description	By description	By description	By description	By description	By description	By description	By description	
	FWH3180	By description	By description	By description	By description	By description	By description	By description	By description	



Panels - Passive

					Exte	erior					
		Wh	iite	Terratone S		Sand	ltone	Forest Green			
		Interior OAK									
	Unit No.	Left	Right	Left	Right	Left	Right	Left	Right		
	FWH2168	By description									
21	FWH21611	By description									
4 I	FWH2176	By description									
	FWH2180	By description									
	FWH2768	By description									
27	FWH27611	By description									
4 <i>1</i>	FWH2776	By description									
	FWH2780	By description									
	FWH2968	By description									
20	FWH29611	By description									
29	FWH2976	By description									
	FWH2980	By description									
	FWH3168	By description	2576752	By description							
24	FWH31611	By description									
31	FWH3176	By description									
	FWH3180	By description									

(1555	to Present) / Inte		rior			Evt	rior
		Exterior White Interior White				Exterior White Interior	
						White	
Unit No.		Left	Right		Unit No.	Left	Right
21	FWH2168	By description	By description	29	FWH2968	By description	By description
	FWH21611	By description	By description		FWH29611	By description	By description
	FWH2176	By description	By description		FWH2976	By description	By description
	FWH2180	By description	By description		FWH2980	By description	By description
27	FWH2768	2578672	2578673	31	FWH3168	2578684	2578685
	FWH27611	By description	By description		FWH31611	2578686	2578687
	FWH2776	By description	By description		FWH3176	By description	By description
	FWH2780	2578676	By description		FWH3180	2578688	2578689

2 Panel, 3 Panel, and Stationary

Panels - Passive

Passive Panel - Handle Activated / High-Performance-Low-E4® Smart Sun Temp

Note

Available in Pine, Maple, Oak and White.

					Exte	erior			
		Wh	nite	Terra	tone	Sand	tone	Forest	Green
					Inte	rior			
	Unit No.	Left	Right	Left	Right	Left	Right	Left	Right
	FWH2168	By description							
21	FWH21611	By description							
4 I	FWH2176	By description							
	FWH2180	By description							
	FWH2768	By description							
27	FWH27611	By description							
4 1	FWH2776	By description							
	FWH2780	By description							
	FWH2968	By description							
29	FWH29611	By description							
23	FWH2976	By description							
	FWH2980	By description							
	FWH3168	By description							
24	FWH31611	By description							
31	FWH3176	By description							
	FWH3180	By description							



Panels - Passive

	ve Panel / <u>Hig</u> (1993 to Pres			E4® Smart	Sun Tempe	red with Ha	ndle Activa	ted Head ar	nd Foot
					Exte	erior			
		Wh	nite	Terra	itone	Sand	ltone	Forest	Green
					Inte	rior PLE			
	Unit No.	Left	Right	Left	Right	Left	Right	Left	Right
	FWH2168	By description							
21	FWH21611	By description							
4 I	FWH2176	By description							
	FWH2180	By description							
	FWH2768	By description							
27	FWH27611	By description							
21	FWH2776	By description							
	FWH2780	By description							
	FWH2968	By description							
20	FWH29611	By description							
29	FWH2976	By description							
	FWH2980	By description							
	FWH3168	By description							
24	FWH31611	By description							
31	FWH3176	By description							
	FWH3180	By description							

400 Series Frenchwood® Hinged Doors (1988 to Present) 2 Panel, 3 Panel, and Stationary

Panels - Passive

					Exte	erior			
		Wh	nite	Terra	tone	Sand	Itone	Forest	Green
					Inte	rior			
	Unit No.	Left	Right	Left	Right	Left	Right	Left	Right
	FWH2168	By description							
21	FWH21611	By description							
4 I	FWH2176	By description							
	FWH2180	By description							
	FWH2768	By description							
27	FWH27611	By description							
21	FWH2776	By description							
	FWH2780	By description							
	FWH2968	By description							
29	FWH29611	By description							
23	FWH2976	By description							
	FWH2980	By description							
	FWH3168	By description							
24	FWH31611	By description							
31	FWH3176	By description							
	FWH3180	By description							

	ve Panel / <u>High-Po</u> (1993 to Present)		ow-E4® Smart S	un Tem	pered with Han	dle Activated Hea	d and Foot
		Exte	erior			Exte	erior
		Wh	nite			Wi	nite
		Inte	rior			Inte	rior
		White				Wh	nite
	Unit No.	Left	Right		Unit No.	Left	Right
	FWH2168	By description	By description	29	FWH2968	By description	By description
21	FWH21611	By description	By description		FWH29611	By description	By description
4 I	FWH2176	By description	By description	29	FWH2976	By description	By description
	FWH2180	By description	By description		FWH2980	By description	By description
	FWH2768	By description	By description		FWH3168	By description	By description
27	FWH27611	By description	By description	31	FWH31611	By description	By description
21	FWH2776	By description	By description	31	FWH3176	By description	By description
	_	By description	By description	-	FWH3180	By description	By description



Panels - Passive

Passive Panel - Handle Activated / High-Performance-Low-E4® Sun Tempered

Note:

Available in Pine, $\underline{\text{Maple}},\,\underline{\text{Oak}}$ and $\underline{\text{White}}.$

	ve Panel / Hig to Present) /		nce™ Low-	E4® Sun Tei	mpered witl	h Handle Ad	tivated Hea	nd and Foot	Bolts
					Exte	erior			
		Wh	nite	Terra	itone	Sand	Itone	Forest	Green
						rior NE			
	Unit No.	Left	Right	Left	Right	Left	Right	Left	Right
	FWH2168	By description							
21	FWH21611	By description							
4 I	FWH2176	By description							
	FWH2180	By description							
	FWH2768	By description	2576935	By description	By description	0922503	By description	By description	By description
27	FWH27611	By description							
21	FWH2776	By description							
	FWH2780	By description	By description	By description	By description	0922703	By description	By description	By description
	FWH2968	By description	2576906	By description					
29	FWH29611	By description							
25	FWH2976	By description							
	FWH2980	By description							
	FWH3168	2576937	2576939	2666937	2666939	0922507	0922509	By description	By description
21	FWH31611	By description	2576945	By description					
31	FWH3176	By description							
	FWH3180	2577137	2577139	2667137	2667139	By description	0922709	By description	By description

400 Series Frenchwood® Hinged Doors (1988 to Present) 2 Panel, 3 Panel, and Stationary

Panels - Passive

	ve Panel / <u>Hig</u> to Present) /		nce™ Low-	E4® Sun Te	empered wit	th Handle A	ctivated He	ad and Foo	t Bolts	
					Exte	erior				
		Wh	nite	Terra	itone	Sand	Itone	Forest Green		
				Interior MAPLE						
	Unit No.	Left	Right	Left	Right	Left	Right	Left	Right	
	FWH2168	By description								
21	FWH21611	By description								
4 I	FWH2176	By description								
	FWH2180	By description								
	FWH2768	By description								
27	FWH27611	By description								
21	FWH2776	By description								
	FWH2780	By description								
	FWH2968	By description								
29	FWH29611	By description								
25	FWH2976	By description								
	FWH2980	By description								
	FWH3168	By description								
31	FWH31611	By description								
3 I	FWH3176	By description								
	FWH3180	By description								



Panels - Passive

FWH3180

					Exte	erior							
		Wh	nite	Terratone		Sandtone		Forest Green					
		Interior OAK											
	Unit No.	Left	Right	Left	Right	Left	Right	Left	Right				
	FWH2168	By description	By description	By description	By description	By description	By description	By description	By description				
24	FWH21611	By description	By description	By description	By description	By description	By description	By description	By description				
21	FWH2176	By description	By description	By description	By description	By description	By description	By description	By description				
	FWH2180	By description	By description	By description	By description	By description	By description	By description	By description				
	FWH2768	By description	By description	By description	By description	By description	By description	By description	By description				
27	FWH27611	By description	By description	By description	By description	By description	By description	By description	By descriptio				
Z I	FWH2776	By description	By description	By description	By description	By description	By description	By description	By description				
	FWH2780	By description	By description	By description	By description	By description	By description	By description	By description				
	FWH2968	By description	By description	By description	By description	By description	By description	By description	By description				
29	FWH29611	By description	By description	By description	By description	By description	By description	By description	By description				
25	FWH2976	By description	By description	By description	By description	By description	By description	By description	By description				
	FWH2980	By description	By description	By description	By description	By description	By description	By description	By description				
	FWH3168	By description	By description	By description	By description	By description	By description	By description	By description				
31	FWH31611	By description	By description	By description	By description	By description	By description	By description	By description				
JI	FWH3176	By description	By description	By description	By description	By description	By description	By description	By description				

		Exte	erior			Exte	rior
		Wh	nite			Wh	iite
		Inte	erior			Inte	rior
		Wh	nite			Wh	iite
	Unit No.	Left	Right		Unit No.	Left	Right
	FWH2168	By description	By description		FWH2968	By description	By description
21	FWH21611	By description	By description	29	FWH29611	By description	By description
4 I	FWH2176	By description	By description	29	FWH2976	By description	By description
	FWH2180	By description	By description		FWH2980	By description	By description
	FWH2768	By description	By description		FWH3168	2578373	2578374
27	FWH27611	By description	By description	24	FWH31611	By description	By description
41	FWH2776	By description	By description	31	FWH3176	By description	By description
	FWH2780	By description	By description		FWH3180	By description	By description

By description By description

2 Panel, 3 Panel, and Stationary

Panels - Passive

Passive Panel - Handle Activated / High-Performance™ Sun II Tempered

Passive Panel / Handle Activated / High-Performance™ Sun II Tempered

Note

High-Performance™ Sun II Tempered Passive Panels in Pine, Maple, Oak and Interior White are available by description.



Panels - Passive

Passive Panel - Handle Activated / HP-Low-E4® Temp Finelight™ Colonial

Note:

Available in Pine, $\underline{\text{Maple}}$, $\underline{\text{Oak}}$ and $\underline{\text{White}}$.

Passive Panel / High-Performance-Low-E4® Tempered Finelight™ Colonial with Handle Activated Head and Foot Bolts (1993 to Present) / Pine Exterior White Terratone Sandtone Forest Green Interior PINE

					Inte	rior			
					PII	NE			
	Unit No.	Left	Right	Left	Right	Left	Right	Left	Right
	FWH2168	By description							
21	FWH21611	By description							
4 I	FWH2176	By description							
	FWH2180	By description							
	FWH2768	By description							
27	FWH27611	By description							
4 1	FWH2776	By description							
	FWH2780	By description							
	FWH2968	By description							
29	FWH29611	By description							
25	FWH2976	By description							
	FWH2980	By description							
	FWH3168	2576433	2576434	By description					
31	FWH31611	By description	2576449	By description					
31	FWH3176	By description							
	FWH3180	By description							

400 Series Frenchwood® Hinged Doors (1988 to Present) 2 Panel, 3 Panel, and Stationary

Panels - Passive

	ve Panel / <u>Hig</u> Bolts (1993 to			l® Tempere	d Finelight ¹	[™] Colonial w	vith Handle	Activated H	lead and
					Exte	erior			
		Wh	iite	Terra	tone	Sand	Itone	Forest	Green
					Inte MA	rior PLE			
	Unit No.	Left	Right	Left	Right	Left	Right	Left	Right
	FWH2168	By description	By description	By description	By description	By description	By description	By description	By description
21	FWH21611	By description	By description	By description	By description	By description	By description	By description	By description
4 I	FWH2176	By description	By description	By description	By description	By description	By description	By description	By description
	FWH2180	By description	By description	By description	By description	By description	By description	By description	By description
	FWH2768	By description	By description	By description	By description	By description	By description	By description	By description
27	FWH27611	By description	By description	By description	By description	By description	By description	By description	By description
21	FWH2776	By description	By description	By description	By description	By description	By description	By description	By description
	FWH2780	By description	By description	By description	By description	By description	By description	By description	By description
	FWH2968	By description	By description	By description	By description	By description	By description	By description	By description
29	FWH29611	By description	By description	By description	By description	By description	By description	By description	By description
23	FWH2976	By description	By description	By description	By description	By description	By description	By description	By description
	FWH2980	By description	By description	By description	By description	By description	By description	By description	By description
	FWH3168	By description	By description	By description	By description	By description	By description	By description	By description
31	FWH31611	By description	By description	By description	By description	By description	By description	By description	By description
31	FWH3176	By description	By description	By description	By description	By description	By description	By description	By description
	FWH3180	By description	By description	By description	By description	By description	By description	By description	By description



By description By description

Panels - Passive

FWH3180

					Exte	erior						
		Wh	nite	Terratone		Sandtone		Forest Green				
		Interior OAK										
	Unit No.	Left	Right	Left	Right	Left	Right	Left	Right			
	FWH2168	By description	By description	By description	By description	By description	By description	By description	By description			
21	FWH21611	By description	By description	By description	By description	By description	By description	By description	By description			
4 I	FWH2176	By description	By description	By description	By description	By description	By description	By description	By description			
	FWH2180	By description	By description	By description	By description	By description	By description	By description	By description			
	FWH2768	By description	By description	By description	By description	By description	By description	By description	By description			
27	FWH27611	By description	By description	By description	By description	By description	By description	By description	By description			
4 I	FWH2776	By description	By description	By description	By description	By description	By description	By description	By description			
	FWH2780	By description	By description	By description	By description	By description	By description	By description	By description			
	FWH2968	By description	By description	By description	By description	By description	By description	By description	By description			
29	FWH29611	By description	By description	By description	By description	By description	By description	By description	By description			
29	FWH2976	By description	By description	By description	By description	By description	By description	By description	By description			
	FWH2980	By description	By description	By description	By description	By description	By description	By description	By description			
	FWH3168	By description	By description	By description	By description	By description	By description	By description	By description			
31	FWH31611	By description	By description	By description	By description	By description	By description	By description	By description			
JI	FWH3176	By description	By description	By description	By description	By description	By description	By description	By description			

		Exte	erior			Exte	erior	
		Wh	nite			White		
		Inte	rior			Inte	rior	
		Wh	nite			Wh	iite	
	Unit No.	Left	Right		Unit No.	Left	Right	
	FWH2168	By description	By description		FWH2968	By description	By description	
21	FWH21611	By description	By description	29	FWH29611	By description	By description	
4 I	FWH2176	By description	By description	29	FWH2976	By description	By description	
	FWH2180	By description	By description		FWH2980	By description	By description	
	FWH2768	By description	By description		FWH3168	By description	By description	
27	FWH27611	By description	By description	31	FWH31611	By description	By description	
4 1	FWH2776	By description	By description	31	FWH3176	By description	By description	
	FWH2780	By description	By description	-	FWH3180	By description	By description	

By description By description By description By description By description By description

2 Panel, 3 Panel, and Stationary

Panels - Passive

Panel Astragal - Handle Activated (2004 to Present)

Note:

Astragal comes complete with transition plates and screws. For units manufactured 2004 to present. Also shown in Stormwatch® section. See Service Guide 0005379.

Panel Astr	agal - Pine								
	-				Exte	rior			
		Wh	nite	Terra	itone	Sand	ltone	Forest	Green
					Inte	rior			
					PI	JE			
Unit No.	Length	AP	PA	AP	PA	AP	PA	AP	PA
FWH68	74 ²⁷ / ₆₄	2563080	2563081	2664282	2664283	0914182	0914183	1208682	1208683
FWH611	77 ¹⁹ / ₆₄	2563082	2563083	2664284	2664285	0914184	0914185	1208684	1208685
FWH80	90 ²⁷ / ₆₄	2563084	2563085	2664286	2664287	0914186	0914187	1208686	1208687
Panel Astr	agal - Maple								
					Exte	rior			
		Wh	nite	Terra	itone	Sand	ltone	Forest	Green
					Inte	rior			
					MAI	PLE			
Unit No.	Length	AP	PA	AP	PA	AP	PA	AP	PA
FWH68	74 ²⁷ / ₆₄	2563086	2563087	2664288	2664289	0914188	0914189	1208688	1208689
FWH611	77 ¹⁹ / ₆₄	2563088	2563089	2664290	2664291	0914190	0914191	1208690	1208691
FWH80	90 ²⁷ / ₆₄	2563090	2563091	2664292	2664293	0914192	0914193	1208692	1208693
Panel Astr	agal - Oak								
					Exte	rior			
		Wh	nite	Terra	itone	Sand	ltone	Forest	Green
					Inte				
Unit No.	Length	AP	PA	AP	PA	AP	PA	AP	PA
FWH68	74 ²⁷ / ₆₄	2563092	2563093	2664294	2664295	0914194	0914195	1208694	1208695
FWH611	77 ¹⁹ / ₆₄	2563094	2563095	2664296	2664297	0914196	0914197	1208696	1208697
FWH80	90 ²⁷ / ₆₄	2563096	2563097	2664298	2664299	0914198	0914199	1208698	1208699
Panel Astr	agal - Interio	or White							
								Exte	
								Wh	
								Inte	
						Unit No	Longth	Wh	
						Unit No. FWH68	T4 27/ ₆₄	AP 2563098	PA 2563099
						FWH611	77 ¹⁹ / ₆₄	2563101	2563102
						FWH80		2563101	2563102
						LANDOO	90 ²⁷ / ₆₄	2003103	2503104

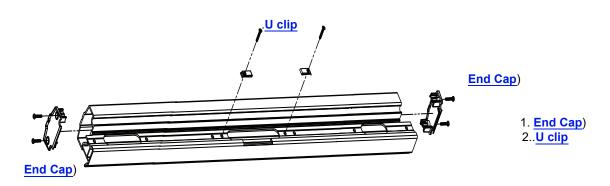


Panels - Passive

Panel Astragal - Handle Activated (1993 to 2003)

Note:

Astragal comes complete with transition plates and screws. For units manufactured 2004 to present, use impact resistant astragal for replacement also shown in Stormwatch® section.



Panel Astra	agal - Pine								
				1		erior			
		Wi	nite	Terra	Terratone Sandtone		ltone	Forest Green	
					Inte	erior			
						NE			
Unit No.	Length	AP	PA	AP	PA	AP	PA	AP	PA
FWH68	74 ²⁷ / ₆₄	2577671	2577672	2667931	2667932	0921028	0921029	1277845	1277846
FWH611	77 ¹⁹ / ₆₄	2577673	2577674	2667933	2667934	0921030	0921031	1277847	1277848
FWH80	90 ²⁷ / ₆₄	2577675	2577676	2667935	2667936	0921032	0921033	1277849	1277850
Panel Astra	agal - Maple	<u> </u>	1	'		'	1	1	
			Exterior						
		WI	nite	Terra	atone	Sand	itone	Forest	Green
					Inte	rior		•	
					MA	PLE			
Unit No.	Length	AP	PA	AP	PA	AP	PA	AP	PA
FWH68	74 ²⁷ / ₆₄	2577677	2577678	2667937	2667938	0921034	0921035	1277851	1277852
FWH611	77 ¹⁹ / ₆₄	2577679	2577680	2667939	2667940	0921036	0921037	1277853	1277854
FWH80	90 ²⁷ / ₆₄	2577681	2577682	2667941	2667942	0921038	0921039	1277855	1277856
Panel Astra	agal - Oak								
					Ext	erior			
		WI	nite	Terra	atone	Sand	ltone	Forest	Green
					Inte	erior			
					0//	AK			
Unit No.	Length	AP	PA	AP	PA	AP	PA	AP	PA

1					EXI	51101			
		Wi	nite	Terra	itone	Sand	ltone	Forest	Green
					Inte	rior		,	
			OAK						
Unit No.	Length	AP	PA	AP	PA	AP	PA	AP	PA
FWH68	74 ²⁷ / ₆₄	2577683	2577684	2667943	2667944	0921040	0921041	1277857	1277858
FWH611	77 ¹⁹ / ₆₄	2577685	2577685 2577686 2667945 2667946 0921042 0921043 1277859 127					1277860	
FWH80	90 27/ ₆₄	2577687						1277862	
Panel Astr	agal - Interio	r White							

400 Series Frenchwood® Hinged Doors (1988 to Present) 2 Panel, 3 Panel, and Stationary

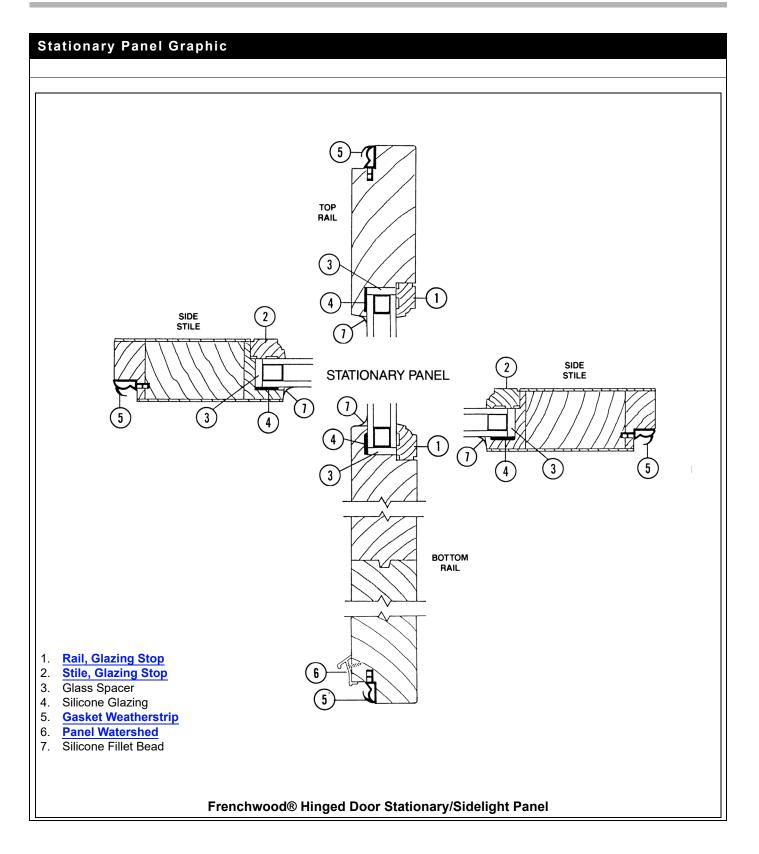
Panels - Passive

Panel Astragal -	Handle Activated (1993 to 2003)				
		Unit No.	Length		/Interior nite
		FWH68	74 ²⁷ / ₆₄	2577689	2577690
		FWH611	77 ¹⁹ / ₆₄	2577691	2577692
		FWH80	90 ²⁷ / ₆₄	2577693	2577694
Screws					
_	Description			Orde	r No.
8	10 -12 x 3 1/2" panhead stainless steel screw typ	A		257	9414



Panels - Passive

ransition Plate	ts					
Tansition Flate	•				Δ	\P
					Head	Sill
					2579396	2579398
						PA
Head Si	II				Head	Sill
					2579397	2579399
Astragal Cap (1	993 to 200)3				
				Color	Sill AP/PA	Head AP/PA
	M I			White	N/A	N/A
				Terratone	N/A	N/A
				Sandtone	N/A	N/A
				Forest Green	1267408	1267407
ind Can Unive	orool / Al	D/DA (2002 to Present)				
ind Cap - Onive	ersai / Ai	P/PA (2003 to Present)			Color	Order No.
					White	2579998
					Terratone	2668601
Garts.andersenwindow	/s.co					
					Sandtone Forest Groop	0924601
					Forest Green	1267299
Astragal Panel	Stop - Al	P/PA / Side				
Note:			tons			
Note: Jse these panel a	ıstragal sid	P/PA / Side le stops to replace vintage s d stops with vinyl wrapped F		sides must be rep	Forest Green	
Note: Jse these panel a	ıstragal sid	le stops to replace vintage s d stops with vinyl wrapped F	PVC white stops, all four		Forest Green	1267299 Vinyl Wrapped
Note: Jse these panel a	ıstragal sid	e stops to replace vintage s	PVC white stops, all four	sides must be rep Maple N/A	Forest Green	1267299 Vinyl Wrapped
Note: Jse these panel a	ıstragal sid	le stops to replace vintage s d stops with vinyl wrapped F Unit N	o. Pine	Maple	Forest Green placed. Oak	Vinyl Wrapped PVC White
Note: Jse these panel a	ıstragal sid	le stops to replace vintage s d stops with vinyl wrapped F Unit N FWH68	o. Pine N/A	Maple N/A	Porest Green placed. Oak N/A	Vinyl Wrapped PVC White 2578894
Note: Jse these panel a	ıstragal sid	le stops to replace vintage s d stops with vinyl wrapped F Unit N FWH68 FWH611	o. Pine N/A N/A	Maple N/A N/A	Porest Green Polaced. Oak N/A N/A	Vinyl Wrapped PVC White 2578894 2578895
Note: Jse these panel a Vhen replacing wh	ıstragal sid	le stops to replace vintage s d stops with vinyl wrapped F Unit N FWH68 FWH611	o. Pine N/A N/A	Maple N/A N/A	Porest Green Polaced. Oak N/A N/A	Vinyl Wrapped PVC White 2578894 2578895
Note: Jse these panel a Vhen replacing wh	ıstragal sid	le stops to replace vintage s d stops with vinyl wrapped F Unit N FWH68 FWH611	o. Pine N/A N/A	Maple N/A N/A	Porest Green Polaced. Oak N/A N/A	Vinyl Wrapped PVC White 2578894 2578895 2578896
Note: Jse these panel a Vhen replacing wh	istragal sid	Unit N FWH68 FWH611 FWH80	o. Pine N/A N/A	Maple N/A N/A	Porest Green Polaced. Oak N/A N/A	Vinyl Wrapped PVC White 2578894 2578896 Order No.
Note: Use these panel a When replacing when replacing when stragal Plug	istragal sid	Unit N FWH68 FWH611 FWH80	o. Pine N/A N/A N/A	Maple N/A N/A	Porest Green Polaced. Oak N/A N/A	Vinyl Wrapped PVC White 2578894 2578896 Order No. 9013253





Stationary Panel Size Table

Note:

This product is not intended to be reglazed. Panels with defective glass should be replaced.

1" finelight profile is standard, with color matching exterior color of panel.

Maple and Oak finishes introduced in 1999.

White painted finish in 2000.

White PVC veneer wrap in 2001.

Overall Stationary Panel is measured outside edge to outside edge of frame.

Unobstructed Glass is dimension from outside edge to outside edge of visible glass only.

Actual Glass is dimension of outside edge to outside edge of glass, including glass that is not visible.

Guide to door types:

A: active panel; P: passive panel; S: stationary panel

Unit No.	Type	Overall Stationary Panel (w x h)	Unobstructed Glass (w x h)	Actual Glass (w x h)
FWH2168	S	22 ¹ / ₈ × 76 ¹⁵ / ₃₂	13 ¹ / ₄ × 63 ¹ / ₂	14 ³ / ₈ × 64 ⁹ / ₁₆
FWH21611	S	22 ¹ / ₈ × 79 ¹¹ / ₃₂	13 ¹ / ₄ × 66 ³ / ₈	14 ³ / ₈ × 67 ⁹ / ₁₆
FWH2176	S	22 ¹ / ₈ × 86 ¹⁵ / ₃₂	13 ¹ / ₄ × 73 ¹ / ₂	14 ³ / ₈ × 74 ⁹ / ₁₆
FWH2180	S	22 ¹ / ₈ × 92 ¹⁵ / ₃₂	13 ¹ / ₄ × 79 ¹ / ₂	14 ³ / ₈ × 80 ⁹ / ₁₆
FWH2768	S	27 ³ / ₄ × 76 ¹⁵ / ₃₂	18 ⁷ / ₈ × 63 ¹ / ₂	20 × 64 ⁹ / ₁₆
FWH27611	S	27 ³ / ₄ × 79 ¹¹ / ₃₂	18 ⁷ / ₈ × 66 ³ / ₈	20 × 67 ⁹ / ₁₆
FWH2776	S	27 ³ / ₄ × 86 ¹⁵ / ₃₂	18 ⁷ / ₈ × 73 ¹ / ₂	20 × 74 ⁹ / ₁₆
FWH2780	S	27 ³ / ₄ × 92 ¹⁵ / ₃₂	18 ⁷ / ₈ × 79 ¹ / ₂	20 × 80 ⁹ / ₁₆
FWH2968	S	29 ³ / ₄ × 76 ¹⁵ / ₃₂	20 ⁷ / ₈ × 63 ¹ / ₂	22 × 64 ⁹ / ₁₆
FWH29611	S	29 ³ / ₄ × 79 ¹¹ / ₃₂	20 ⁷ / ₈ × 66 ³ / ₈	22 × 67 ⁹ / ₁₆
FWH2976	S	29 ³ / ₄ × 86 ¹⁵ / ₃₂	20 ⁷ / ₈ × 73 ¹ / ₂	22 × 74 ⁹ / ₁₆
FWH2980	S	29 ³ / ₄ × 92 ¹⁵ / ₃₂	20 ⁷ / ₈ × 79 ¹ / ₂	22 × 80 ⁹ / ₁₆
FWH3168	S	33 ³ / ₄ × 76 ¹⁵ / ₃₂	24 ⁷ / ₈ × 63 ¹ / ₂	26 × 64 ⁹ / ₁₆
FWH31611	S	33 ³ / ₄ × 79 ¹¹ / ₃₂	24 ⁷ / ₈ × 66 ³ / ₈	26 × 67 ⁹ / ₁₆
FWH3176	S	33 ³ / ₄ × 86 ¹⁵ / ₃₂	24 ⁷ / ₈ × 73 ¹ / ₂	20 × 74 ⁹ / ₁₆
FWH3180	S	33 ³ / ₄ × 92 ¹⁵ / ₃₂	24 ⁷ / ₈ × 79 ¹ / ₂	26 × 80 ⁹ / ₁₆

2 Panel, 3 Panel, and Stationary

Panels - Stationary/Sidelight

Stationary/Sidelight Panels

Note:

Stationary panels for custom sized doors are made to order. Product ID label is located on head jamb frame cover. Panel ships with stops and hardware. Maple and oak finish introduced in 1999, prefinished white in 2000. Panel includes **panel stops**, **brackets** and **spacers**. See iQ+ for additional glazing types available by description/configured. See **Service Guide 0004297**.

To order, state:

- 1. Description of part (Stationary Panel)
- 2. Quantity
- 3. Product ID (from product label, see Service Guide 9051877)
- 4. Options Desired (if different than original product)

Stat/Side Panel - High-Performance-Low-E4® Tempered Blinds Between Glass

Note:

Select sizes available in Pine. Handing determined by location of blind controller as viewed from the interior.

Statio	nary Panel /	High-Perforr	nance-Low	-E4® Tempe	red BBG / F	ine Interior	(2019 to Pre	sent)	
					Exte	erior			
		Wł	nite	Terra	Terratone		Sandtone		Green
					Inte	rior			
					PII	NE			
	Unit No.	Left	Right	Left	Right	Left	Right	Left	Right
27	FWH2768	By description							
Z I	FWH27611	By description							
31	FWH3168	By description							
JI	FWH31611	By description							



Stationary/Sidelight Panel - High-Performance-Low-E4® Tempered

Note:

Available in Pine, Maple, Oak and White.

Statio	nary/Sideligh	t Panel - High-Performa	ance-Low-E4® Tempere	ed / Pine	
			Ext	erior	
		White	Terratone	Sandtone	Forest Green
				erior	
ı	Unit No.			NE	
	FWH2168	By description	2666465	0922065	By description
21	FWH21611	By description	2666466	By description	By description
4 I	FWH2176	By description	By description	By description	By description
	FWH2180	By description	By description	0922067	By description
	FWH2768	2576406	2666406	0922006	1267149
27	FWH27611	2576407	By description	0922007	By description
Z I	FWH2776	By description	By description	By description	By description
	FWH2780	2576606	By description	0922206	By description
	FWH2968	2576412	2666412	0922012	By description
29	FWH29611	2576413	2666413	0922013	By description
4 3	FWH2976	By description	By description	By description	By description
	FWH2980	2576612	2666612	0922212	By description
	FWH3168	2576418	2666418	0922018	1267155
31	FWH31611	2576419	2666419	0922019	By description
J I	FWH3176	By description	By description	By description	By description
	FWH3180	2576618	2666618	0922218	By description

2 Panel, 3 Panel, and Stationary

			Exte	erior	
		White	Terratone	Sandtone	Forest Green
				erior	
	Unit No.			PLE	
	FWH2168	By description	By description	By description	By description
21	FWH21611	By description	By description	By description	By description
4 I	FWH2176	By description	By description	By description	By description
	FWH2180	By description	By description	By description	By description
	FWH2768	By description	By description	By description	By description
27	FWH27611	By description	By description	By description	By description
21	FWH2776	By description	By description	By description	By description
	FWH2780	By description	By description	By description	By description
	FWH2968	By description	By description	By description	By description
29	FWH29611	By description	By description	By description	By description
4 3	FWH2976	By description	By description	By description	By description
	FWH2980	By description	By description	By description	By description
	FWH3168	By description	2666594	By description	By description
31	FWH31611	By description	By description	By description	By description
JI	FWH3176	By description	By description	By description	By description
	FWH3180	By description	By description	By description	By description



Statio	nary/Sideligh	t Panel - <u>High-Performa</u>	ance-Low-E4® Tempe	red / Oak	
			Ext	terior	
		White	Terratone	Sandtone	Forest Green
			Int	erior	
	Unit No.			AK	
	FWH2168	By description	By description	By description	By description
21	FWH21611	By description	By description	By description	By description
4 I	FWH2176	By description	By description	By description	By description
	FWH2180	By description	By description	By description	By description
	FWH2768	By description	By description	By description	By description
27	FWH27611	By description	By description	By description	By description
21	FWH2776	By description	By description	By description	By description
	FWH2780	By description	By description	By description	By description
	FWH2968	By description	By description	By description	By description
29	FWH29611	By description	By description	By description	By description
23	FWH2976	By description	By description	By description	By description
	FWH2980	By description	By description	By description	By description
	FWH3168	2576729	2666534	0922134	By description
31	FWH31611	By description	By description	By description	By description
3 I	FWH3176	By description	By description	By description	By description
	FWH3180	By description	By description	By description	By description

o tu ti o i	nary/Sidelight Par			10111	/ William		
		Exte				Exte	
		Wh	iite			Wh	ite
		Inte	rior			Inte	rior
		Wh	ite			Wh	ite
	Unit No.	Left	Right		Unit No.	Left	Right
	FWH2168	By des	cription		FWH2968	2578325	
21	FWH21611	By des	cription	29	FWH29611	2578	3326
4 I	FWH2176	By des	cription	23	FWH2976	By description	
	FWH2180	By des	cription		FWH2980	By desc	cription
	FWH2768	2578	3322		FWH3168	2578	3328
27	FWH27611	2578323		31	FWH31611	2578329	
4 1	FWH2776	By des	By description		FWH3176	By description	
	FWH2780	By des	cription		FWH3180	2578	3330

2 Panel, 3 Panel, and Stationary

Panels - Stationary/Sidelight

Stationary/Sidelight Panel - High-Performance-Low-E4® Smart Sun Tempered

Note:

Available in Pine, Maple, Oak and White.

	· , · · · · · ·	.	ance-Low-E4® Smart S		
			Ext	erior	
		White	Terratone	Sandtone	Forest Green
				erior	
ı	Unit No.			NE	
	FWH2168	By description	By description	By description	By description
21	FWH21611	By description	By description	By description	By description
4 I	FWH2176	By description	By description	By description	By description
	FWH2180	By description	By description	By description	By description
	FWH2768	By description	By description	By description	By description
27	FWH27611	By description	By description	By description	By description
4 1	FWH2776	By description	By description	By description	By description
	FWH2780	By description	By description	By description	By description
	FWH2968	By description	By description	By description	By description
29	FWH29611	By description	By description	By description	By description
23	FWH2976	By description	By description	By description	By description
	FWH2980	By description	By description	By description	By description
	FWH3168	By description	By description	By description	By description
31	FWH31611	By description	By description	By description	By description
JI	FWH3176	By description	By description	By description	By description
	FWH3180	By description	By description	By description	By description



			Ext	erior	
		White	Terratone	Sandtone	Forest Green
				erior PLE	
	Unit No.				
	FWH2168	By description	By description	By description	By description
21	FWH21611	By description	By description	By description	By description
4 I	FWH2176	By description	By description	By description	By description
	FWH2180	By description	By description	By description	By description
	FWH2768	By description	By description	By description	By description
27	FWH27611	By description	By description	By description	By description
4 I	FWH2776	By description	By description	By description	By description
	FWH2780	By description	By description	By description	By description
	FWH2968	By description	By description	By description	By description
29	FWH29611	By description	By description	By description	By description
4 3	FWH2976	By description	By description	By description	By description
	FWH2980	By description	By description	By description	By description
	FWH3168	By description	By description	By description	By description
31	FWH31611	By description	By description	By description	By description
JI	FWH3176	By description	By description	By description	By description
	FWH3180	By description	By description	By description	By description

2 Panel, 3 Panel, and Stationary

Statio	nary/Sideligh	t Panel - <u>High-Performa</u>	nce-Low-E4® Smart S	Sun Tempered / Oak	
			Ext	erior	
		White	Terratone	Sandtone	Forest Green
			Inte	erior	
ı	Unit No.				
	FWH2168	By description	By description	By description	By description
21	FWH21611	By description	By description	By description	By description
4 I	FWH2176	By description	By description	By description	By description
	FWH2180	By description	By description	By description	By description
	FWH2768	By description	By description	By description	By description
27	FWH27611	By description	By description	By description	By description
21	FWH2776	By description	By description	By description	By description
	FWH2780	By description	By description	By description	By description
	FWH2968	By description	By description	By description	By description
29	FWH29611	By description	By description	By description	By description
23	FWH2976	By description	By description	By description	By description
	FWH2980	By description	By description	By description	By description
	FWH3168	By description	By description	By description	By description
31	FWH31611	By description	By description	By description	By description
J I	FWH3176	By description	By description	By description	By description
	FWH3180	By description	By description	By description	By description

Station	nary/Sidelight Par	nel - <u>High-Perfo</u>	rmance-Low-E	4® Smaı	rt Sun Tempered	/ White	
		Exte	erior			Ext	erior
		Wh	nite			W	hite
	Interior				Inte	erior	
		White				W	hite
	Unit No.	Left	Right		Unit No.	Left	Right
	FWH2168	By des	cription		FWH2968	By de:	scription
21	FWH21611	By des	cription	29	FWH29611	By description	
4 I	FWH2176	By des	cription		FWH2976	By description	
	FWH2180	By des	cription		FWH2980	By de:	scription
	FWH2768	By des	cription		FWH3168	By description	
27	FWH27611	By des	cription	24	FWH31611	By de:	scription
41	FWH2776	By des	cription	31	FWH3176	By de:	scription
	FWH2780	By des	cription		FWH3180	By de	scription



Stationary/Sidelight Panel - High-Performance-Low-E4® Sun Tempered

Note:

Available in Pine, Maple, Oak and White.

			Ext	terior	
		White	Terratone	Sandtone	Forest Green
				erior	
	Unit No.			NE	
	FWH2168	By description	By description	By description	By description
21	FWH21611	By description	By description	By description	By description
4 I	FWH2176	By description	By description	By description	By description
	FWH2180	By description	By description	By description	By description
	FWH2768	2576836	2666836	0922406	By description
27	FWH27611	By description	By description	By description	By description
Z I	FWH2776	By description	By description	By description	By description
	FWH2780	By description	By description	0922606	By description
	FWH2968	2576842	2666842	0922412	By description
29	FWH29611	By description	By description	By description	By description
23	FWH2976	By description	By description	By description	By description
	FWH2980	By description	2667042	By description	By description
	FWH3168	2576848	2666848	0922418	By description
31	FWH31611	2576849	2666849	0922419	By description
J I	FWH3176	By description	By description	By description	By description
	FWH3180	2577048	2667048	0922618	By description

2 Panel, 3 Panel, and Stationary

			Ext	erior	
		White	Terratone	Sandtone	Forest Green
				erior	
	Unit No.			PLE	
	FWH2168	By description	By description	By description	By description
21	FWH21611	By description	By description	By description	By description
4 I	FWH2176	By description	By description	By description	By description
	FWH2180	By description	By description	By description	By description
	FWH2768	By description	By description	By description	By description
27	FWH27611	By description	By description	By description	By description
21	FWH2776	By description	By description	By description	By description
	FWH2780	By description	By description	By description	By description
	FWH2968	By description	By description	By description	By description
29	FWH29611	By description	By description	By description	By description
4 3	FWH2976	By description	By description	By description	By description
	FWH2980	By description	By description	By description	By description
	FWH3168	By description	By description	By description	By description
31	FWH31611	By description	By description	By description	By description
JI	FWH3176	By description	By description	By description	By description
	FWH3180	By description	By description	By description	By description



Statio	nary/Sideligh	t Panel - <u>High-Performa</u>	ance-Low-E4® Sun Te	mpered / Oak	
			Ext	erior	
		White	Terratone	Sandtone	Forest Green
			Inte	erior	
	Unit No.				
	FWH2168	By description	By description	By description	By description
21	FWH21611	By description	By description	By description	By description
4 I	FWH2176	By description	By description	By description	By description
	FWH2180	By description	By description	By description	By description
	FWH2768	By description	By description	By description	By description
27	FWH27611	By description	By description	By description	By description
4 1	FWH2776	By description	By description	By description	By description
	FWH2780	By description	By description	By description	By description
	FWH2968	By description	By description	By description	By description
29	FWH29611	By description	By description	By description	By description
23	FWH2976	By description	By description	By description	By description
	FWH2980	By description	By description	By description	By description
	FWH3168	By description	By description	By description	By description
31	FWH31611	By description	By description	By description	By description
3 I	FWH3176	By description	By description	By description	By description
	FWH3180	By description	By description	By description	By description

Station	nary/Sidelight Par	nel - <u>High-Perfo</u>	rmance-Low-	E4® Sun	Tempered / White	9	
		Exte	erior			Ext	erior
		Wh	nite			W	nite
		Interior White				Inte	erior
						WI	nite
	Unit No.	Left	Right		Unit No.	Left	Right
	FWH2168	By des	cription		FWH2968	2578385	
21	FWH21611	By des	cription	29	FWH29611	By description	
4 I	FWH2176	By des	cription	23	FWH2976	By description	
	FWH2180	By des	cription		FWH2980	By des	scription
	FWH2768	257	8382		FWH3168	257	8388
27	FWH27611	By des	cription	31	FWH31611	By des	scription
4 1	FWH2776	By des	cription	31	FWH3176	By des	scription
	FWH2780	By des	cription		FWH3180	By des	scription

2 Panel, 3 Panel, and Stationary

Panels - Stationary/Sidelight

Stationary/Sidelight Panel - High-Performance™ Sun II Tempered

Stationary/Sidelight Panel - High-Performance™ Sun II Tempered / Pine

Note

High-Performance™ Sun II Tempered Stationary/Sidelight Panels in Pine, Maple, Oak and Interior White are available by description.

Stationary/Sidelight Panel - HP-Low-E4® Tempered Finelight™ Colonial

Note:

Available in Pine, Maple, Oak and White.

Stationary/Sidelight Panel - High-Performance-Low-E4® Tempered Finelight™ Colonial / Pine									
			Ext	terior					
		White	Terratone	Sandtone	Forest Green				
			Int	erior					
	Unit No.	PINE							
	FWH2168	By description	By description	By description	By description				
21	FWH21611	By description	By description	By description	By description				
4 I	FWH2176	By description	By description	By description	By description				
	FWH2180	By description	By description	By description	By description				
	FWH2768	By description	By description	By description	By description				
27	FWH27611	By description	By description	By description	By description				
21	FWH2776	By description	By description	By description	By description				
	FWH2780	By description	By description	By description	By description				
	FWH2968	By description	By description	By description	By description				
29	FWH29611	By description	By description	By description	By description				
29	FWH2976	By description	By description	By description	By description				
	FWH2980	By description	By description	By description	By description				
	FWH3168	2576432	2666432	0922032	By description				
31	FWH31611	By description	By description	By description	By description				
JI	FWH3176	By description	By description	By description	By description				
	FWH3180	By description	By description	By description	By description				



			Ext	erior	
		White	Terratone	Sandtone	Forest Green
				erior	
	Unit No.			PLE	
	FWH2168	By description	By description	By description	By description
21	FWH21611	By description	By description	By description	By description
4 I	FWH2176	By description	By description	By description	By description
	FWH2180	By description	By description	By description	By description
	FWH2768	By description	By description	By description	By description
27	FWH27611	By description	By description	By description	By description
Z I	FWH2776	By description	By description	By description	By description
	FWH2780	By description	By description	By description	By description
	FWH2968	By description	By description	By description	By description
29	FWH29611	By description	By description	By description	By description
4 3	FWH2976	By description	By description	By description	By description
	FWH2980	By description	By description	By description	By description
	FWH3168	By description	By description	By description	By description
31	FWH31611	By description	By description	By description	By description
JI	FWH3176	By description	By description	By description	By description
	FWH3180	By description	By description	By description	By description

400 Series Frenchwood® Hinged Doors (1988 to Present) 2 Panel, 3 Panel, and Stationary

Statio	nary/Sideligh	t Panel - <u>High-Performa</u>	ance-Low-E4® Temper	ed Finelight™ Colonial	/ Oak				
			Ext	erior					
		White	Terratone	Sandtone	Forest Green				
			Inte	erior					
l	Unit No.	UAK							
	FWH2168	By description	By description	By description	By description				
21	FWH21611	By description	By description	By description	By description				
4 I	FWH2176	By description	By description	By description	By description				
	FWH2180	By description	By description	By description	By description				
	FWH2768	By description	By description	By description	By description				
27	FWH27611	By description	By description	By description	By description				
4 1	FWH2776	By description	By description	By description	By description				
	FWH2780	By description	By description	By description	By description				
	FWH2968	By description	By description	By description	By description				
29	FWH29611	By description	By description	By description	By description				
4 3	FWH2976	By description	By description	By description	By description				
	FWH2980	By description	By description	By description	By description				
	FWH3168	By description	By description	By description	By description				
31	FWH31611	By description	By description	By description	By description				
JI	FWH3176	By description	By description	By description	By description				
	FWH3180	By description	By description	By description	By description				

		Exte	erior			Exte	erior
		Wh	nite			Wh	nite
	Interior				Inte	rior	
		White				Wh	nite
	Unit No.	Left	Right		Unit No.	Left	Right
	FWH2168	By des	cription		FWH2968	By description	
21	FWH21611	By des	cription	29	FWH29611	By description	
4 I	FWH2176	By des	cription	29	FWH2976	By description	
	FWH2180	By des	cription		FWH2980	By des	cription
	FWH2768	By des	cription		FWH3168	257	8186
27	FWH27611	By des	cription	31	FWH31611	By des	cription
4 1	FWH2776	By des	cription	31	FWH3176	By des	cription
	FWH2780	By des	cription		FWH3180	By des	cription



Panel Stops - Stationary

Note:

When replacing white painted stops with vinyl wrapped PVC white stops, all four sides must be replaced.

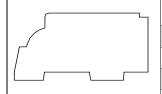
Note:

Stationary panel stops for custom sized doors are made to order. Product ID label is located on head jamb frame cover.

To order, state:

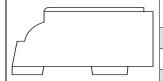
- 1. Description of part (Stationary Panel Stops)
- 2. Quantity
- 3. Product ID (from product label, see Service Guide 9051877.)
- 4. Options Desired (if different than original product)

Panel Stop - Head / Sill



Unit No.	Dimensions	Pine	Maple	Oak	Vinyl Wrapped PVC White
FWH21	21 3/32	2578811	2578817	2578807	2578887
FWH27	26 ²³ / ₃₂	2578812	2578831	2578809	2578888
FWH29	28 ²³ / ₃₂	2578814	2578832	2578813	2578889
FWH31	32 ²³ / ₃₂	2578816	2578833	2578815	2578890

Panel Stop - Side



Unit No.	Dimensions	Pine	Maple	Oak	Vinyl Wrapped PVC White
FWH68	76 ²⁵ / ₃₂	2578818	2578837	2578834	2578891
FWH611	79 41/64	2578819	2578838	2578835	2578892
FWH80	92 25/32	2578810	2578839	2578836	2578893

Panel Astragal - Stationary

Note:

Panel astragals are not available as a replacement part and entire frame replacement required if part is needed. Product ID label is located on head jamb frame cover.

2 Panel, 3 Panel, and Stationary

Panels - Stationary/Sidelight

Panel Parts - Stationary/Sidelight

Panel Accessory Page	ckage - Stationary		
	Package Includes:	Unit No.	Order No.
	(6) Stationary panel brackets (6) Spacers	FWH68/611	2573867
	(30) Screws 6-20 x 3/4" Typ AB Instructions	FWH80	2573868

Panel Accessory Kit - Stationary

Kit Includes:

- (6) Stationary panel brackets
- (6) Spacers
- (30) Screws 6-20 x 3/4" Typ AB
- (2) Side stops

See **head/sill stops** that are NOT included in kit.

Unit No.	Pine	Oak	Maple	Interior White
FWH68	2573660	2573682	2573685	2573688
FWH611	2573669	2573683	2573686	2573689
FWH80	2573662	2573684	2573687	2573690



Shared Panel Parts

Panel Parts - Binds Between the Glass

Operator Kit W/End Cap - Blinds Between the Glass				
Tilt/Height Adjustment	Unit No.	Color	Type	Order No.
	All	White	Tilt/Height	9179702

2 Panel, 3 Panel, and Stationary

Shared Panel Parts

Glass Stops

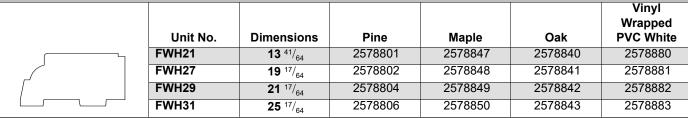
Note:

Active, passive, and stationary panels use the same glass stops. When replacing white painted stops with vinyl wrapped PVC white stops, all four sides must be replaced. Glass stops for custom sized doors are made to order. Product ID label is located on head jamb frame cover. Sizes not shown available by description.

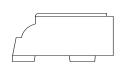
To order, state:

- 1. Description of part (Glass Stop, Rail or Stile)
- 2. Quantity
- 3. Product ID (from product label, see Service Guide 9051877)
- 4. Options Desired (if different than original product)

Glass Stop - Rail Ref No. 1 page 17 and page 31



Glass Stop - Stile Ref No. 2 page 17 and page 31

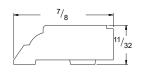


Unit No.	Dimensions	Pine	Maple	Oak	Wrapped PVC White
FWH68	65 ¹¹ / ₆₄	2578808	2578851	2578844	2578884
FWH611	68 ³ / ₆₄	2578821	2578852	2578845	2578885
FWH80	81 ¹¹ / ₆₄	2578820	2578853	2578846	2578886

Glass Stop - Rail / 1" Ref No. 1 page 17 and page 31

Note:

One inch glass stops used with triple pane glass and BBG.

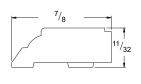


Unit No.	Dimensions	Pine	Maple	Oak	Wrapped PVC White
FWH27	19 17/ ₆₄	9179501			9179500
FWH31	25 17/ ₆₄	9179503			9179502
FWH33	27 17/ ₆₄	By description	By description	By description	By description

Glass Stop - Stile / 1" Ref No. 2 page 17 and page 31

Note:

One inch glass stops used with triple pane glass and BBG.



Unit No.	Dimensions	Pine	Maple	Oak	Wrapped PVC White
FWH68	65 ¹¹ / ₆₄	9179505			9179504
FWH611	68 ³ / ₆₄	9179507			9179506
FWH80	81 ¹¹ / ₆₄	By description	By description	By description	By description



2011-present

Shared Panel Parts

Gasket Weatherstrip

Gasket Weatherstrip Ref No. 5 page 17 and page 31

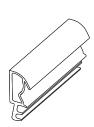
Note:

Active, passive, and stationary panels use the same gasket weatherstrip.

See Weatherstrip Replacement Video.

Passive panel, the astragal must be removed to replace the gasket weatherstrip

See Astragal Replacement Video.



Unit No.	Type	Gray	Unit No.	Type	Gray
FWH2168	A/P/S	2579046	FWH2968	A/P/S	2579004
FWH21611	A/P/S	2579047	FWH29611	A/P/S	2579005
FWH2180	A/P/S	2579048	FWH2980	A/P/S	2579010
FWH2768	A/P/S	2579002	FWH3168	A/P/S	2579006
FWH27611	A/P/S	2579003	FWH31611	A/P/S	2579007
FWH2776	A/P/S	2578293	FWH3176	A/P/S	2578294
FWH2780	A/P/S	2579008	FWH3180	A/P/S	2579012

Watershed

Watershed Ref No. 6 page 17 and No. 9 page 31

Note:

Vintage used through 2011 no longer available. Replace with current A Series Hinged watershed shown below. Pre-drill and secure with (4) screws.

1988-2011

							/5		
Unit No.	Size	White	Terratone	Sandtone	Forest Green	White	Terratone	Sandtone	Forest Green
FWH21	20 15/16	N/A	N/A	N/A	N/A	9000629	9000631	9000630	9000632
FWH27	26 9/16	N/A	N/A	N/A	N/A	9000639	9000641	9000640	9000642
FWH29	28 9/16	N/A	N/A	N/A	N/A	9000649	9000651	9000650	9000652
FWH31	32 9/16	N/A	N/A	N/A	N/A	9000659	9000661	9000660	9000662

Watershed Screws		
(\$) (\$)	Description	Order No.
Ennananana	8-15 x 5/8 TR 302 Type 17 PASS	3622310

400 Series Frenchwood® Hinged Doors (1988 to Present) 2 Panel, 3 Panel, and Stationary

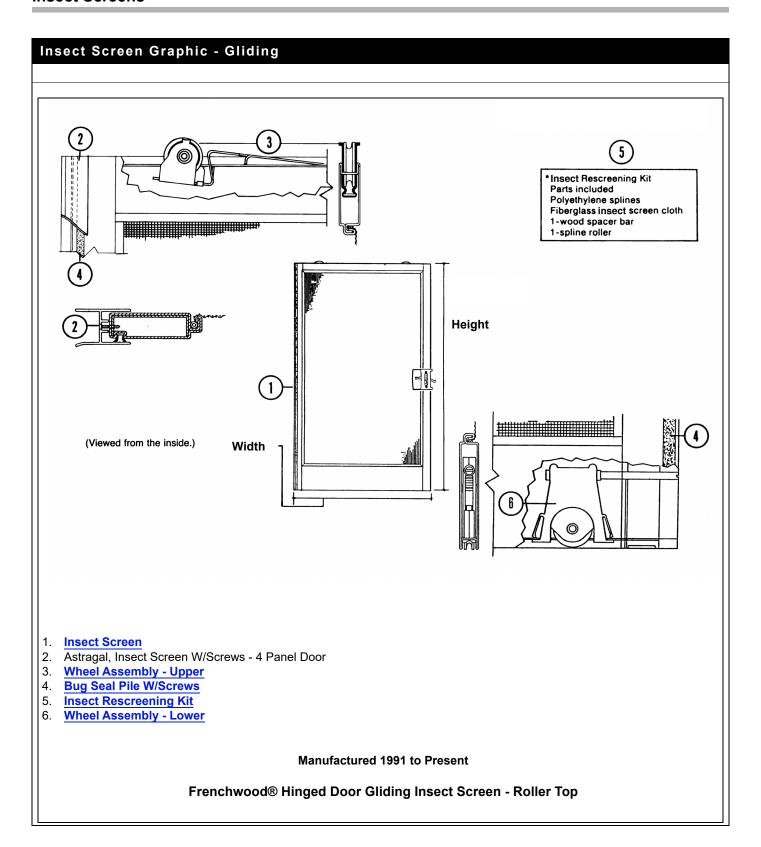
Shared Panel Parts

Watershed Weathersti	ip	
Weatherstrip - Fin Pile		
	Size	Order No.
	50 FT	9134936

artons		
artons - Panel		
lote: o ship via van only.	Unit No.	Order No.
	FWH2168/611	4757601
	FWH2780	4757602
	FWH27/2980	4757603
	FWH3180	4757605
	FWH2180	4757606
	FWH2768/611	4757607
	FWH2968/611	4757608
	FWH3168/611	4757609
	FWH/FWG 5068 50611	4757498
	FWH/FWG 6068/ 60611	4757500
	FWH/FWG 8068/ 80611	4757503



Insect Screens



2 Panel, 3 Panel, and Stationary

Insect Screens

Insect Screens - Gliding (Universal)

Note

Gliding insect screens for custom sized doors are made to order. Product ID label is located on head jamb frame cover.

Replacement screens ship with top and bottom rollers and hardware. See Accessory Guide 0001666. See Installation Video.

To order, state:

- 1. Description of part (Gliding Insect Screen)
- 2. Quantity
- 3. Product ID (from product label, see Service Guide 9051877.)
- 4. Options Desired (if different than original product)

Gliding Screen Usage Chart					
	FWI	l Unit			
Screen	Used on Double Units (One or two active panels)	Used on Triple Units (One active panel)			
PD2668	FWH5068	N/A			
PD26611	FWH50611	N/A			
PD2680	FWH5080	N/A			
PD2868	FWH5468	FWH8068			
PD28611	FWH54611	FWH80611			
PD2880	FWH5480	FWH8080			
PD3068	FWH6068	FWH9068			
PD30611	FWH60611	FWH90611			
PD3080	FWH6080	FWH9080			

Universal Gliding Insect Screens							
Unit No.	Dimensions (w x h)	White	Terratone	Sandtone	Forest Green		
PD2668	29 ¹ / ₂ × 77 ⁹ / ₁₆	1974128	2601022	0900202	1262501		
PD26611	29 ¹ / ₂ × 80 ⁷ / ₁₆	2565309	2650309	0910105	1262505		
PD2680	29 ¹ / ₂ × 93 ⁹ / ₁₆	2576018	2666018	0910112	1262509		
PD2868	31 ¹ / ₂ × 77 ⁹ / ₁₆	2576008	2666008	0920902	1262502		
PD28611	31 ¹ / ₂ × 80 ⁷ / ₁₆	2565310	2650310	0910106	1262506		
PD2880	31 ¹ / ₂ × 93 ⁹ / ₁₆	2576020	2666020	0920906	1262510		
PD3068	35 ¹ / ₂ × 77 ⁹ / ₁₆	2565308	2650306	0910102	1262503		
PD30611	35 ¹ / ₂ × 80 ⁷ / ₁₆	2565311	2650311	0910107	1262507		
PD3080	35 ¹ / ₂ × 93 ⁹ / ₁₆	2576022	2666022	0910114	1262511		



Insect Screen Parts and Hardware - Gliding

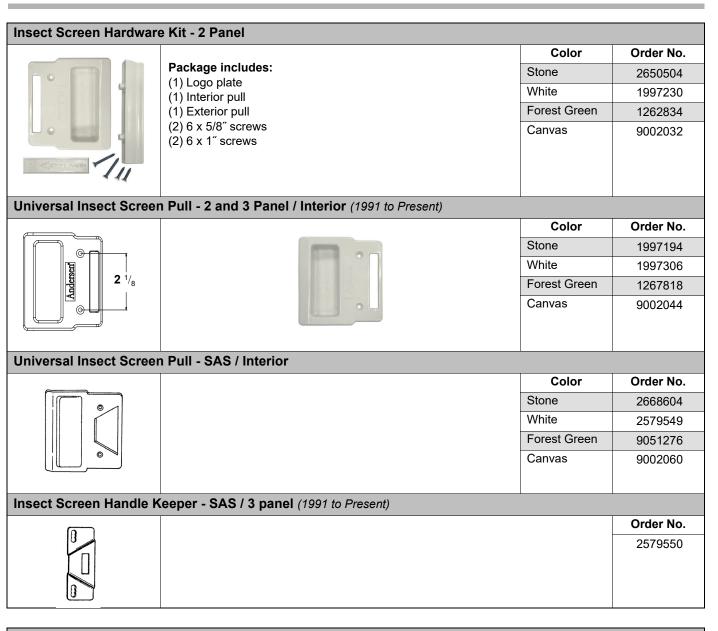
Note:

Stone hardware used on sandtone and terratone units.

Stone nardware used on sandtone and terratione units.							
Insect Screen Latch Spacer							
		Color	Active AP/PA	Passive AP/PA			
		Stone	0924606	0924608			
		White	2579570	2579571			
Active							
Passive							
Insect Screen Door Late	ch with Screws						
		Color	2 Panel AS/SA	3 Panel SAS			
		Stone	0924602	2668602			
		White	2579551	2579547			
2-Panel		Forest Green	1267822	9002072			
		Canvas	9002026	9002066			
3-Panel		Dark Bronze	9021386	9131696			

Insect Screen Door Latch Screws					
	Description		Order No.		
Qty 8 -18 x 1 panhead stainless steel PASS typ AB					
Universal Insect Screen	n Pull - 2 and 3 Panel / Exterior				
		Color	Order No.		
		Stone	1997195		
		White	1997307		
		Forest Green	1267819		
2 1/9"		Canvas	9002038		

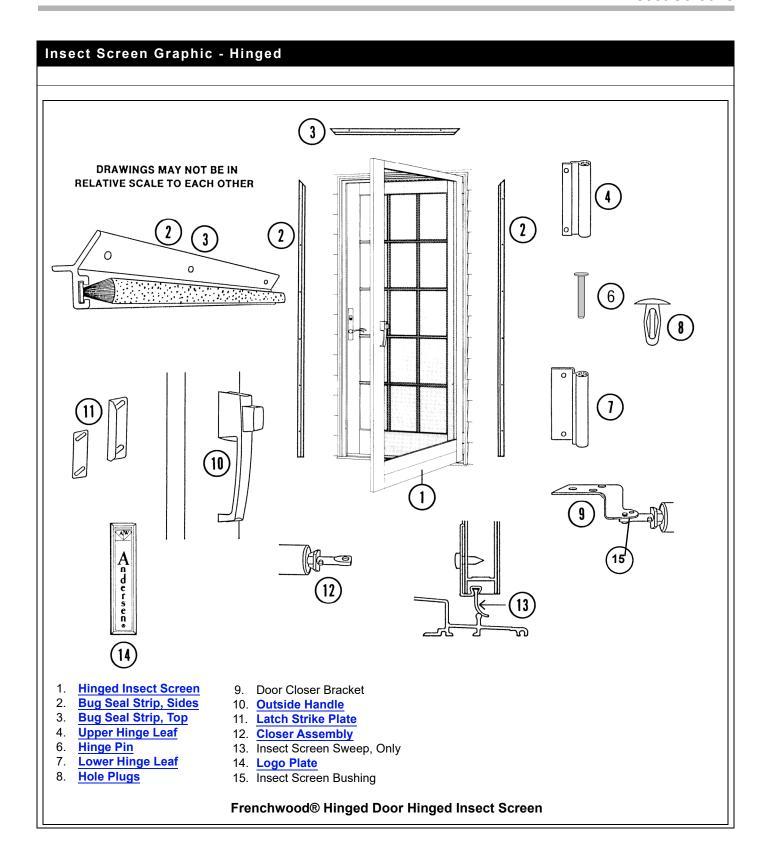
2 Panel, 3 Panel, and Stationary



Insect Screen Wheel A	Insect Screen Wheel Assembly (1991 to Present) Ref. No. 3 and 6 page 72						
	Note:	Upper	Lower				
nd mwindows.com	No fasteners are needed for this wheel assembly.	1997063	1997310				
	See Replacement Video.						
Upper							
211/16" 21/16" Lower							



Insect Screen Wheel As	ssembly - Lower (1987 to 1991)		
<u></u> 1¾"			Order No.
115/18"			1274104
Universal Top Rail Inse	ct Screen Spring		
			Order No.
parts.andersenwindo.ex.com			1997196
Universal Insect Screen	1 Logo Plate with Screws		
		Finish	Order No.
No.		Stone	2641206
A		White	1997197
de 11		Forest Green	1262841
-000		Canvas	9002050
Logo Plate Screw		'	
	5/8" x #6 F.H. steel	Finish	Order No.
		Stone	
		White	
Bug Seal - Insect Scree	n/Gliding		
_	Note:		Order No.
	Order by the foot. Used to replace gliding screen weatherstrip.		2579073
Insect Screen Bumper	with Screws - SAS		
			Order No.
parts.andersenwindows.co.d			2579548
Insect Screen Bumper	Screws		
	Description		Order No.
	Insect screen bumper screws, Qty 8 -18 x 1 panhead		3269030
	Insect screen bumper screws, Qty 8 -18 x 1 1/4 panhead		3621350





Insect Screen - Hinged

Note:

Hinged insect screens for custom sized doors are made to order. Product ID label is located on head jamb frame cover.

To order, state:

- 1. Description of part (Hinged Insect Screen)
- 2. Quantity
- 3. Product ID (from product label, see Service Guide 9051877.)
- 4. Options Desired (if different than original product)

Hinged Insect Screen Kits - Single

Note:

Parts included are listed in Accessory Guide 0005328. See Installation Video.

Unit No.	Type	Dimensions (w x h)	White	Terratone	Sandtone	Forest Green
FWH2768	_	27 ³ / ₄ × 77 ¹ / ₂	2576002	2666002	0920910	1267617
FWH27611	_	$27^{3}/_{4} \times 80^{3}/_{8}$	2576003	2666003	0920911	1267618
FWH2776	_	27 ³ / ₄ x 87 ¹ / ₂	2576032	By description	0921956	By description
FWH2780	_	$27^{3}/_{4} \times 93^{1}/_{2}$	2576010	2666010	0920916	1267619
FWH2968	1	$29^{3}/_{4} \times 77^{1}/_{2}$	2576004	2666004	0920912	1267620
FWH29611	_	29 ³ / ₄ × 80 ³ / ₈	2576005	2666005	0920913	1267621
FWH2980	_	29 ³ / ₄ × 93 ¹ / ₂	2576012	2666012	0920918	1267622
FWH3168	_	33 ³ / ₄ × 77 ¹ / ₂	2576006	2666006	0920914	1267623
FWH31611	_	33 ³ / ₄ × 80 ³ / ₈	2576007	2666007	0920915	1267624
FWH3176	_	33 ³ / ₄ x 87 ¹ / ₂	2576033	By description	0921957	By description
FWH3180	1	$33^{3}/_{4} \times 93^{1}/_{2}$	2576014	2666014	0920920	1267625

2 Panel, 3 Panel, and Stationary

Insect Screens

Insect Screen Kits - Hinged / Double

Note:

Parts included are listed in **Accessory Guide 0005328**.

Unit No.	Туре	Dimensions (w x h)	White	Terratone	Sandtone	Forest Green
FWH4168	AP/PA	22 ¹ / ₈ x 77 ¹ / ₂	2576035	2666036	0920936	1265980
FWH41611	AP	22 ¹ / ₈ x 80 ³ / ₈	2576036	2666037	0920937	1265981
FWH41611	PA	22 ¹ / ₈ x 80 ³ / ₈	2576037	2666038	0920938	1265982
FWH4180	AP	22 ¹ / ₈ x 93 ¹ / ₂	2576038	2666039	0920939	1265983
FWH4180	PA	22 ¹ / ₈ x 93 ¹ / ₂	2576039	2666040	0920940	1265984
FWH5068	AP/PA	27 ³ / ₄ × 77 ¹ / ₂	2576023	2666023	0920923	1265985
FWH50611	AP	27 ³ / ₄ × 80 ³ / ₈	2576013	2666029	0920929	1265986
FWH50611	PA	27 ³ / ₄ × 80 ³ / ₈	2576015	2666030	0920930	1265987
FWH5076	AP	27 ³ / ₄ x 87 ¹ / ₂	2576097	By description	0921938	By description
FWH5076	PA	27 ³ / ₄ x 87 ¹ / ₂	2576098	By description	0921939	By description
FWH5080	AP	27 ³ / ₄ × 93 ¹ / ₂	2576025	2666025	0920925	1265988
FWH5080	PA	27 ³ / ₄ × 93 ¹ / ₂	2576026	2666026	0920926	1265989
FWH5468	AP/PA	29 ³ / ₄ × 77 ¹ / ₂	2576029	2666033	0920933	1265990
FWH54611	AP	29 ³ / ₄ × 80 ³ / ₈	2576009	2666015	0920921	1265991
FWH54611	PA	29 ³ / ₄ × 80 ³ / ₈	2576011	2666016	0920922	1265992
FWH5480	AP	29 ³ / ₄ × 93 ¹ / ₂	2576030	2666034	0920934	1265993
FWH5480	PA	29 ³ / ₄ × 93 ¹ / ₂	2576031	2666035	0920935	1265994
FWH6068	AP/PA	33 ³ / ₄ × 77 ¹ / ₂	2576024	2666024	0920924	1265995
FWH60611	AP	33 ³ / ₄ × 80 ³ / ₈	2576016	2666031	0920931	1265996
FWH60611	PA	33 ³ / ₄ × 80 ³ / ₈	2576017	2666032	0920932	1265997
FWH6076	AP	33 ³ / ₄ x 87 ¹ / ₂	2576099	By description	0921940	By description
FWH6076	PA	33 ³ / ₄ x 87 ¹ / ₂	2576101	By description	0921941	By description
FWH6080	AP	33 ³ / ₄ × 93 ¹ / ₂	2576027	2666027	0920927	1265998
FWH6080	PA	33 ³ / ₄ × 93 ¹ / ₂	2576028	2666028	0920928	1265999



Insect Screen Bug Strips - Hinged

Insect Screen Bug Strips with Rivets - Head Ref. No. 3 page 77

Note:

Bug seals up to unit size FWH31 include 3 - 1/8" x 7/32" rivets. Unit sizes FWH41 and larger include 4 - 1/8 x 7/32 rivets.

Unit No.	Dimensions	White	Terratone	Sandtone	Forest Green
FWH27	27 ⁶³ / ₆₄	2579470	2668618	0924479	1267396
FWH29	29 63/64	2579471	2668619	0924480	1267397
FWH31	33 63/64	2579472	2668620	0924481	1267398
FWH41	45 7/32	2579460	2668631	0924497	1267403
FWH50	56 ¹⁵ / ₃₂	2579473	2668621	0924482	1267401
FWH54	60 15/32	2579062	2668644	0924717	1210009
FWH60	68 15/32	2579474	2668622	0924483	1267402

Insect Screen Bug Strip with Rivets - Side Ref. No. 2 page 77

Note:

Includes 10 - 1/8" x 7/32" rivets.

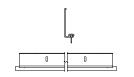
Unit No.	Dimensions	White	Terratone	Sandtone	Forest Green
FWH68	77 17/ ₃₂	2579468	2668616	0924477	1267405
FWH611	80 13/32	2579467	2668613	0924488	1267404
FWH80	93 17/32	2579469	2668617	0924478	1267406

Insect Screen Sweep Covers

Note:

Assembly includes cover and sweep fin.

Insect Screen Sweep Cover with Screws - Active



Unit No.	Length	White	Terratone	Sandtone	Forest Green
FWH 21/41	21 45/ ₆₄	2579054	2668636	0924709	1210001
FWH 27/50	27 ¹⁹ / ₆₄	2579055	2668637	0924710	1210002
FWH 29/54	29 ¹⁹ / ₆₄	2579056	2668638	0924711	1210003
FWH 31/60	33 ¹⁹ / ₆₄	2579057	2668639	0924712	1210004

Insect Screen Sweep Cover with Screws - Passive



Unit No.	Length	White	Terratone	Sandtone	Forest Green
FWH 21/41	20 ⁶¹ / ₆₄	2579058	2668640	0924713	1210005
FWH 27/50	26 37/ ₆₄	2579059	2668641	0924714	1210006
FWH 29/54	28 ³⁷ / ₆₄	2579060	2668642	0924715	1210007
FWH 31/60	32 37/ ₆₄	2579061	2668643	0924716	1210008

2 Panel, 3 Panel, and Stationary

Insect Screens

Insect Screen Parts and Hardware - Hinged

Note:

See Accessory Guide 0005328. See Hinged Screen Hinge Replacement Video.

Installation Hardware P	ackage - Single Ref. No. 4, 6, 7, 14 page 7	<u>7</u>		
		Color	68/611	80
	Package Includes:	White	2579063	2579064
	Upper hinge leafs, lower hinge leafs, hinge pins, rivets, screws, cover plates, template.	Terratone	2668645	2668646
	Use with single active screens/doors.	Sandtone	0924718	0924719
		Forest Green	1210010	1210011
Installation Hardware P	ackage - Double Ref. No. 4, 6, 7, 14 page	77		
		Color	68/611	80
	Package Includes: Upper hinge leafs, lower hinge leafs, hinge	White	2579066	2579067
	pins, rivets, screws, cover plates, template, sill seal, head clip. Use with double active screens/doors.	Terratone	2668647	2668648
		Sandtone	0924721	0924722
		Forest Green	1210013	1210014
Latch and Closure Kit	Ref. No. 10, 11, 12 page 77	_	_	
			Color	Order No.
	Kit Includes:		White	2579065
	Outside handle, outside handle release button, Inside latch and operator, unkeyed steel spindle spindle spring, handle bolts (2), and screw (1)		Terratone/ Sandtone	0924720
	Closure assembly, hold open washer, head jamb bracket, head jamb bracket screws		Forest Green	1210012

Leaf Hinge - Upper Re	Leaf Hinge - Upper Ref. No. 4 page 77					
	Note:	Color	Order No.			
	Upper hinge leaf is mounted on insect screen. 68 and 611 units require 2; 80 units require 3.	White	2579476			
	require 2, 00 units require 3.	Terratone	2668624			
		Sandtone	0924484			
		Forest Green	1269106			
Hinge Leaf with 2 Larg	e Rivets - Lower Ref. No. 7 page 77					
	Note:	Color	Order No.			
0 159	ower hinge leaf is mounted on the jamb. 68 and 611 units	White	2579475			
	require 2, 00 utilis require 3.	Terratone	2668625			
		Sandtone	0924485			
0		Forest Green	1269105			
2						



Hinge Pin Ref. No. 6	page 77		
	Note:	Color	Order No.
	68 and 611 units require 2 pins; 80 units require 3 pins	White	2579477
		Terratone	2668629
		Sandtone	0924486
		Forest Green	1269107
nsect Screen Rivet -	Lower Hinge Leaf		
	Description		Order No.
	3/16 x 9/32		2668623
nsect Screen Rivet -	Bug Seal Strips		
	Description		Order No.
	1/8 x 7/32		2579482
Plastic Hole Plug Re	f. No. 8 <u>page 77</u>		
	Note:		Order No.
	68 units require 4 plugs; 611 and 80 units require 6 plugs		2579478
(())			
O			
atch Hole Cover Plat	e - Single Ref. No. 14 page 77		
		Color	Order No.
		White	2579479
		Stone	2668626
ndersen.		Forest Green	1262835
A C (l	10		
Screw Cover for Insec	t Screen Astragai		0.1.1.
		Color	Order No.
P		White	2579481
		Terratone	0924487
		Sandtone	0924487
		Forest Green	1267479
		1 Olest Gleen	1201419
Handle Bolt		1 orest Green	1201419
landle Bolt	Description	Color	Order No.
landle Bolt	Description 3/4 x 6 -32		
Handle Bolt	-	Color White Terratone	Order No.
Handle Bolt	-	Color White	Order No. 2579480
	3/4 x 6 -32	Color White Terratone	Order No. 2579480 2668627
nsect Screen Hook -	3/4 x 6 -32	Color White Terratone	Order No. 2579480

2 Panel, 3 Panel, and Stationary

Insect Screens

Insect Screen Clip with	2 Small Rivets - Head		
		Color	Order No.
		White	2579090
		Terratone	2668649
		Sandtone	0924729
		Forest Green	1210023
Sill Seal			
			Order No.
Althesive Bucker Sopporte adhesive Selector of ried			2579484
Hinge Screen Template			
	Description		Order No.
	5 5/16"		2579074

Screw - Hinge Screen			
	Note:	Finish	Order No.
	#8 X 1/2" screw. Used to secure interior sweep and upper hinge leaf.	White	2579076
	Tillige leat.	Sandtone/Terratone	0924723
		Forest Green	1210015

Insect Screen Astragal - Hinged / Double

Insect Screen Astragal Kit with Screws - Hinged / Double						
Unit No.	Type	Length	White	Terratone	Sandtone	Forest Green
FWH68	AP/PA	77 1/ ₂	2579487	2668521	0924620	1267304
FWH611	AP	80 ²⁵ / ₆₄	2579490	2668518	0924617	1267301
FWH611	PA	80 ²⁵ / ₆₄	2579491	2668519	0924618	1267302
FWH80	AP	93 ¹ / ₂	2579488	2668522	0924621	1267305
FWH80	PA	93 ¹ / ₂	2579486	2668520	0924619	1267303

Astragal Hardware Kit					
Ki	t Includes:	Color	Order No.		
St	rike and latch	White	2579489		
		Terratone	2668523		
		Sandtone	0924622		
		Forest Green	1267765		



Astragal Weatherstrip						
	Note:	Color	Length	Order No.		
	Cut to size if necessary.	White	93 1/2	2579463		
		Terratone		2668635		
		Sandtone		0924501		
		Forest Green		1210022		

2 Panel, 3 Panel, and Stationary

Insect Screens


Double Insect Screen Track Kits

Note

Double insect screen track kits for custom sized doors are made to order. Product ID label is located on head jamb frame cover. See <u>Accessory Guide 0005207</u>.

To order, state:

- 1. Description of part (Double Insect Screen Track Kit)
- 2. Quantity
- 3. Product ID (from product label, see Service Guide 9051877.)
- 4. Options Desired (if different than original product)



Kit Includes:

Head track, head track cover, side tracks, side track covers, screw packs and exterior gasket.

Unit No.	Type	White	Terratone	Sandtone	Forest Green
FWH5068	AP/PA	2577702	2667902	0921302	1267770
FWH50611	AP/PA	2577706	2667909	0921307	1267776
FWH5080	AP/PA	2577710	2667906	0921306	1267774
FWH5468	AP/PA	2577703	2667903	0921303	1267771
FWH54611	AP/PA	2577707	2667910	0921309	1267777
FWH5480	AP/PA	2577705	2667905	0921305	1267773
FWH6068	AP/PA	2577704	2667904	0921304	1267772
FWH60611	AP/PA	2577708	2667911	0921310	1267778
FWH6080	AP/PA	2577712	2667908	0921308	1267775

Screw Pack - Double Screen Track Kit / 5 1/4" Wall

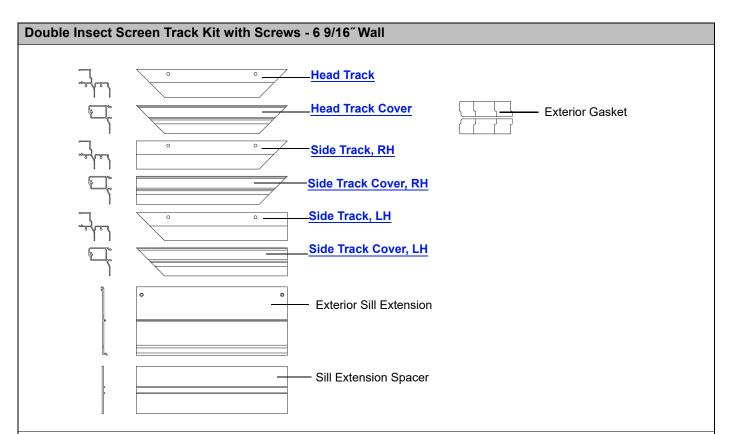
Note:

Screw packs are available for 5 1/4", 6 9/16" and 7 9/16" double screen track kits. Order by description.

Pack Includes:

Screws, spacers, latches, gaskets and rivets.





Kit Includes:

Head track, head track cover, side tracks, side track covers, exterior sill extension, sill extension spacer, screw packs and exterior gasket.

Unit No.	Туре	White	Terratone	Sandtone	Forest Green
FWH5068	AP/PA	2577713	2667913	0921313	1267779
FWH50611	AP/PA	2577725	2667925	0921311	1267785
FWH5080	AP/PA	2577716	2667916	0921316	1267782
FWH5468	AP/PA	2577714	2667914	0921314	1267780
FWH54611	AP/PA	2577726	2667926	0921312	1267786
FWH5480	AP/PA	2577717	2667917	0921317	1267783
FWH6068	AP/PA	2577715	2667915	0921315	1267781
FWH60611	AP/PA	2577727	2667927	0921325	1267787
FWH6080	AP/PA	2577718	2667918	0921318	1267784

Screw Pack - Double Screen Track Kit / 6 9/16" Wall

Note:

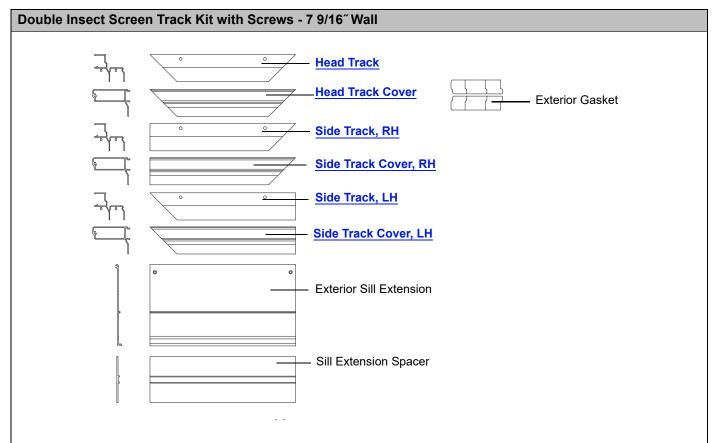
Screw packs are available for 5 1/4", 6 9/16" and 7 9/16" double screen track kits. Order by description.

Pack Includes:

Screws, spacers, latches, gaskets and rivets.

2 Panel, 3 Panel, and Stationary

Insect Screens



Kit Includes:

Head track, head track cover, side tracks, side track covers, exterior sill extension, sill extension spacer, screw packs and exterior gasket.

White			
white	Terratone	Sandtone	Forest Green
A 2577719	2667919	0921319	1267788
'A 2577728	2667928	0921326	1267794
PA 2577722	2667922	0921322	1267791
'A 2577720	2667920	0921320	1267789
A 2577729	2667929	0921327	1267795
PA 2577723	2667923	0921323	1267792
PA 2577721	2667921	0921321	1267790
A 2577730	2667930	0921328	1267796
PA 2577724	2667924	0921324	1267793
	PA 2577719 PA 2577728 PA 2577722 PA 2577720 PA 2577729 PA 2577723 PA 2577721 PA 2577730	PA 2577719 2667919 PA 2577728 2667928 PA 2577722 2667922 PA 2577720 2667920 PA 2577729 2667929 PA 2577723 2667923 PA 2577721 2667921 PA 2577730 2667930	PA 2577719 2667919 0921319 PA 2577728 2667928 0921326 PA 2577722 2667922 0921322 PA 2577720 2667920 0921320 PA 2577729 2667929 0921327 PA 2577723 2667923 0921323 PA 2577721 2667921 0921321 PA 2577730 2667930 0921328

Screw Pack - Double Screen Track Kit / 7 9/16" Wall

Note

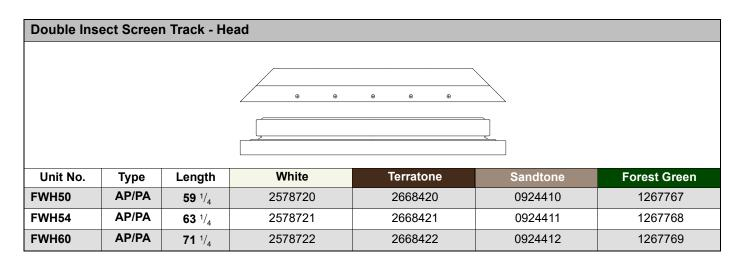
Screw packs are available for 5 1/4", 6 9/16" and 7 9/16" double screen track kits. Order by description.

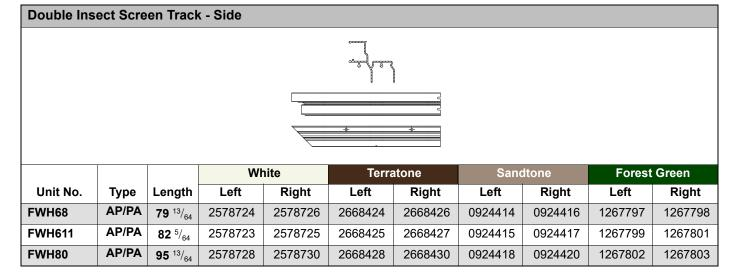
Pack Includes:

Screws, spacers, latches, gaskets and rivets.



Double Insect Screen Tracks



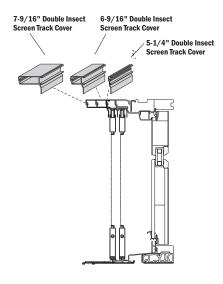


400 Series Frenchwood® Hinged Doors (1988 to Present) 2 Panel, 3 Panel, and Stationary

Insect Screens

Double Insect Screen Track Covers (Head)

See Accessory Guide 0005207.



Head Track Cover - 5 1/4" Wall					
Unit No.	White	Terratone	Sandtone	Forest Green	
FWH50	2578732	2668432	0924422	1267410	
FWH54	2578733	2668433	0924423	1267411	
FWH60	2578734	2668434	0924424	1267412	

Head Track Cover - 6 9/16" Wall								
Unit No.	White	Terratone	Sandtone	Forest Green				
FWH50	2578743	2668443	0924433	1267413				
FWH54	2578744	2668444	0924434	1267414				
FWH60	2578745	2668445	0924435	1267415				

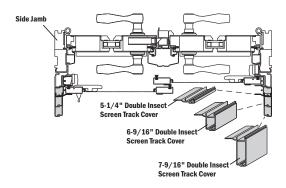
Head Track Cover - 7 9/16" Wall								
Unit No.	White	Terratone	Sandtone	Forest Green				
FWH50	2578746	2668446	0924436	1267416				
FWH54	2578747	2668447	0924437	1267417				
FWH60	2578748	2668448	0924438	1267418				



Double Insect Screen Track Covers (Side)

Note:

See Accessory Guide 0005207. Handing determined as viewed from exterior.



Side Track Cover - 5 1/4" Wall									
	White		Terratone		Sandtone		Forest Green		
Unit No.	Left	Right	Left	Right	Left	Right	Left	Right	
FWH68	2578736	2578738	2668436	2668438	0924426	0924428	1267419	1267420	
FWH611	2578727	2578729	2668437	2668439	0924419	0924421	1267421	1267422	
FWH80	2578740	2578742	2668440	2668442	0924430	0924432	1267423	1267424	

Side Track Cover - 6 9/16" Wall									
	White		Terratone		Sandtone		Forest Green		
Unit No.	Left	Right	Left	Right	Left	Right	Left	Right	
FWH68	2578749	2578750	2668449	2668450	0924439	0924440	1267425	1267426	
FWH611	2578731	2578735	2668487	2668488	0924425	0924427	1267427	1267428	
FWH80	2578751	2578752	2668451	2668452	0924441	0924442	1267429	1267430	

Side Track Cover - 7 9/16" Wall									
	White		Terra	Terratone		Sandtone		Forest Green	
Unit No.	Left	Right	Left	Right	Left	Right	Left	Right	
FWH68	2578753	2578754	2668453	2668454	0924443	0924444	1267431	1267432	
FWH611	2578737	2578739	2668489	2668490	0924429	0924431	1267433	1267434	
FWH80	2578755	2578756	2668455	2668456	0924445	0924446	1267435	1267436	

400 Series Frenchwood® Hinged Doors (1988 to Present) 2 Panel, 3 Panel, and Stationary

Universal Insect Rescreening Kits						
An acamica, arondows, com	Note: One size fits all doors. See Service Guide 0001667. See Service Video. Kit Includes: (2) Polyethylene splines (large and small) (1) Fiberglass insect screen cloth (1) Wood spacer bar (1) Spline roller	Order No. 1274712				



Interior Grilles - Custom

Note:

See <u>Accessory Guide 0005285</u>. See <u>Interior Grille Installation Video</u>. Grilles include fasteners. Interior removable grilles for custom sizes/patterns are made to order. Product ID label is located on head jamb frame cover.

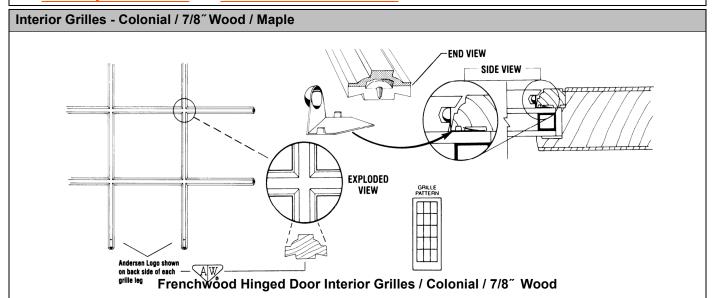
To order, state:

- 1. Description of part (Interior Grilles)
- 2. Quantity
- 3. Product ID (from product label, see Service Guide 9051877.)

Interior Grilles - Colonial / 7/8" Wood / Natural Interior

Note:

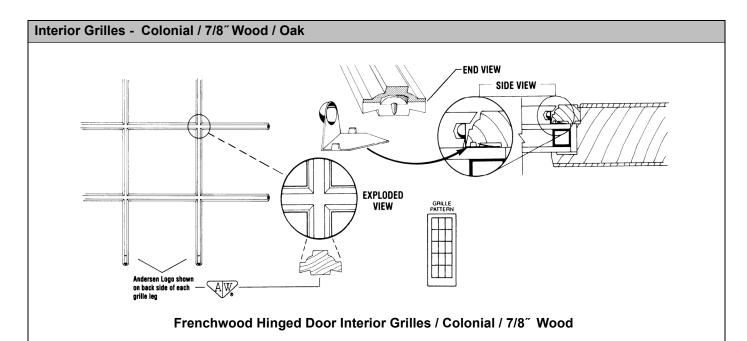
See Accessory Guide 0005285. See Interior Grille Installation Video. Grilles include fasteners.



			Color/Species Exterior						
		†	White	Terratone	Sandtone	Forest Green			
		Dimensions		Inte	rior	-			
	Unit No.	(w x h)		MAPLE					
	FWH2168	13 ⁹ / ₁₆ × 63 ³ / ₄	2576109	2666113	0921013	1265914			
21	FWH21611	13 ⁹ / ₁₆ × 66 ⁵ / ₈	2576111	2666114	0921014	1265915			
	FWH2180	13 ⁹ / ₁₆ × 79 ³ / ₄	2576113	2666115	0921015	1265916			
	FWH2768	19 ³ / ₁₆ × 63 ³ / ₄	2576102	2666102	0921002	1265917			
27	FWH27611	19 ³ / ₁₆ × 66 ⁵ / ₈	2576103	2666103	0921003	1265918			
	FWH2780	19 ³ / ₁₆ × 79 ³ / ₄	2576108	2666108	0921008	1265923			
	FWH2968	21 ³ / ₁₆ × 63 ³ / ₄	2576104	2666104	0921004	1265919			
29	FWH29611	21 ³ / ₁₆ × 66 ⁵ / ₈	2576105	2666105	0921005	1265920			
	FWH2980	21 ³ / ₁₆ × 79 ³ / ₄	2576110	2666110	0921010	1265924			
	FWH3168	25 ³ / ₁₆ × 63 ³ / ₄	2576106	2666106	0921006	1265921			
31	FWH31611	25 ³ / ₁₆ × 66 ⁵ / ₈	2576107	2666107	0921007	1265922			
	FWH3180	25 ³ / ₁₆ × 79 ³ / ₄	2576112	2666112	0921012	1265925			

400 Series Frenchwood® Hinged Doors (1988 to Present) 2 Panel, 3 Panel, and Stationary

Grilles



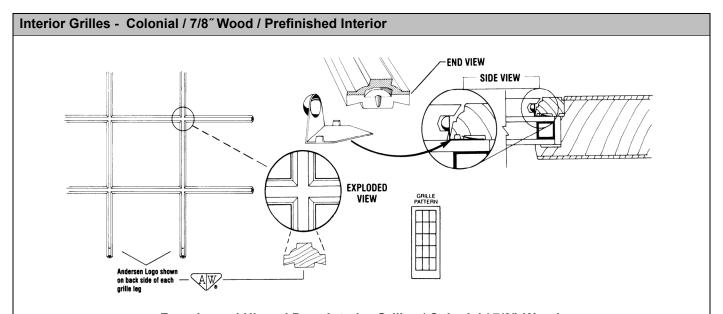
			Color/Species						
				Exterior					
			White	Terratone	Sandtone	Forest Green			
		Dimensions		Inte	rior				
Unit No. (w x h)			OAK						
	FWH2168	13 ⁹ / ₁₆ × 63 ³ / ₄	2576114	2666116	0921016	1265926			
21	FWH21611	13 ⁹ / ₁₆ × 66 ⁵ / ₈	2576118	2666120	0921020	1265930			
	FWH2180	13 ⁹ / ₁₆ × 79 ³ / ₄	2576122	2666124	0921024	1265934			
	FWH2768	19 ³ / ₁₆ × 63 ³ / ₄	2576115	2666117	0921017	1265927			
27	FWH27611	19 ³ / ₁₆ × 66 ⁵ / ₈	2576119	2666121	0921021	1265931			
	FWH2780	19 ³ / ₁₆ × 79 ³ / ₄	2576123	2666125	0921025	1265935			
	FWH2968	21 ³ / ₁₆ × 63 ³ / ₄	2576116	2666118	0921018	1265928			
29	FWH29611	21 ³ / ₁₆ × 66 ⁵ / ₈	2576120	2666122	0921022	1265932			
	FWH2980	21 ³ / ₁₆ × 79 ³ / ₄	2576124	2666126	0921026	1265936			
	FWH3168	$25 \ ^{3}/_{16} \times 63 \ ^{3}/_{4}$	2576117	2666119	0921019	1265929			
31	FWH31611	25 ³ / ₁₆ × 66 ⁵ / ₈	2576121	2666123	0921023	1265933			
	FWH3180	$25 \frac{3}{16} \times 79 \frac{3}{4}$	2576125	2666127	0921027	1265937			



Interior Grilles - Colonial / 7/8" Wood / Prefinished Interior

Note:

See Accessory Guide 0005285. See Interior Grille Installation Video. Grilles include fasteners.



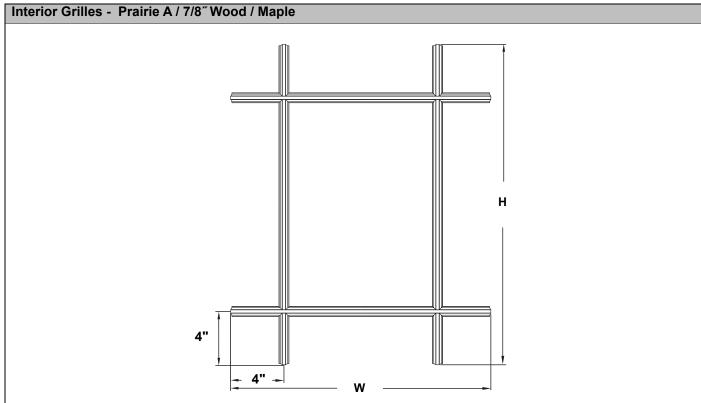
Frenchwood Hinged Door Interior Grilles / Colonial / 7/8" Wood

				Color/	Finish				
				Exterior					
			White	Terratone	Sandtone	Forest Green			
		Dimensions		Inte	rior				
	Unit No.	(w x h)	White	Terratone	Sandtone	Forest Green			
	FWH2168	13 ⁹ / ₁₆ × 63 ³ / ₄	2576126	By description	By description	By description			
21	FWH21611	13 ⁹ / ₁₆ × 66 ⁵ / ₈	2576130	By description	By description	By description			
	FWH2180	13 ⁹ / ₁₆ × 79 ³ / ₄	2576134	By description	By description	By description			
	FWH2768	19 ³ / ₁₆ × 63 ³ / ₄	2576127	By description	By description	By description			
27	FWH27611	19 ³ / ₁₆ × 66 ⁵ / ₈	2576131	By description	By description	By description			
	FWH2780	19 ³ / ₁₆ × 79 ³ / ₄	2576135	By description	By description	By description			
	FWH2968	21 ³ / ₁₆ × 63 ³ / ₄	2576128	By description	By description	By description			
29	FWH29611	21 ³ / ₁₆ × 66 ⁵ / ₈	2576132	By description	By description	By description			
	FWH2980	21 ³ / ₁₆ × 79 ³ / ₄	2576136	By description	By description	By description			
	FWH3168	$25 {}^{3}/_{16} \times 63 {}^{3}/_{4}$	2576129	By description	By description	By description			
31	FWH31611	25 ³ / ₁₆ × 66 ⁵ / ₈	2576133	By description	By description	By description			
	FWH3180	25 ³ / ₁₆ × 79 ³ / ₄	2576137	By description	By description	By description			

Interior Grilles - Prairie A / 7/8" Wood / Natural Interior

Note:

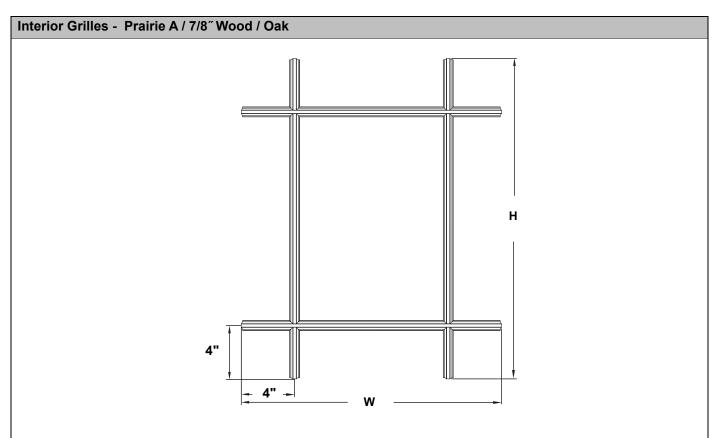
See Accessory Guide 0005285. See Interior Grille Installation Video. Grilles include fasteners.



Frenchwood Hinged Door Interior Grilles / Prairie A / 7/8" Wood

				Color/Species					
				Exterior					
			White	Terratone	Sandtone	Forest Green			
		Dimensions		Inte	rior				
	Unit No.	(w x h)		MAPLE					
	FWH2168	13 ⁹ / ₁₆ × 63 ³ / ₄	2511294	2652708	0931027	1265956			
21	FWH21611	13 ⁹ / ₁₆ × 66 ⁵ / ₈	2511293	2652707	0931026	1265957			
	FWH2180	13 ⁹ / ₁₆ × 79 ³ / ₄	2511295	2652709	0931028	1265958			
	FWH2768	19 ³ / ₁₆ × 63 ³ / ₄	2511297	2652711	0931030	1265959			
27	FWH27611	19 ³ / ₁₆ × 66 ⁵ / ₈	2511296	2652710	0931029	1265960			
	FWH2780	19 ³ / ₁₆ × 79 ³ / ₄	2511298	2652712	0931031	1265961			
	FWH2968	21 ³ / ₁₆ × 63 ³ / ₄	2511301	2652714	0931033	1265962			
29	FWH29611	21 ³ / ₁₆ × 66 ⁵ / ₈	2511299	2652713	0931032	1265963			
	FWH2980	21 ³ / ₁₆ × 79 ³ / ₄	2511302	2652715	0931034	1265964			
	FWH3168	25 ³ / ₁₆ × 63 ³ / ₄	2511304	2652717	0931036	1265965			
31	FWH31611	25 ³ / ₁₆ × 66 ⁵ / ₈	2511303	2652716	0931035	1265966			
	FWH3180	25 ³ / ₁₆ × 79 ³ / ₄	2511305	2652718	0931037	1265967			





Frenchwood Hinged Door Interior Grilles / Prairie A / 7/8" Wood

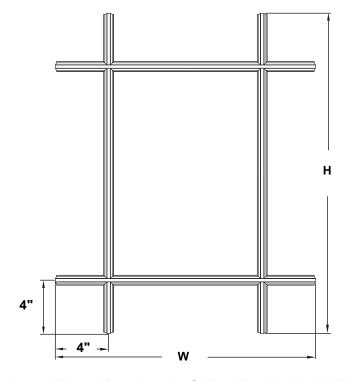
				Color/Species						
				Exte	erior					
			White	Terratone	Sandtone	Forest Green				
		Dimensions	Interior							
	Unit No.	(w x h)	OAK							
	FWH2168	13 ⁹ / ₁₆ × 63 ³ / ₄	2511338	2652751	0931070	1265968				
21	FWH21611	13 ⁹ / ₁₆ × 66 ⁵ / ₈	2511337	2652750	0931069	1265969				
	FWH2180	13 ⁹ / ₁₆ × 79 ³ / ₄	2511339	2652752	0931071	1265970				
	FWH2768	19 ³ / ₁₆ × 63 ³ / ₄	2511341	2652754	0931073	1265971				
27	FWH27611	19 ³ / ₁₆ × 66 ⁵ / ₈	2511340	2652753	0931072	1265972				
	FWH2780	19 ³ / ₁₆ × 79 ³ / ₄	2511342	2652755	0931074	1265973				
	FWH2968	21 ³ / ₁₆ × 63 ³ / ₄	2511344	2652757	0931076	1265974				
29	FWH29611	21 ³ / ₁₆ × 66 ⁵ / ₈	2511343	2652756	0931075	1265975				
	FWH2980	21 ³ / ₁₆ × 79 ³ / ₄	2511345	2652758	0931077	1265976				
	FWH3168	25 ³ / ₁₆ × 63 ³ / ₄	2511347	2652760	0931079	1265977				
31	FWH31611	25 ³ / ₁₆ × 66 ⁵ / ₈	2511346	2652759	0931078	1265978				
	FWH3180	25 ³ / ₁₆ × 79 ³ / ₄	2511348	2652761	0931080	1265979				

Interior Grilles - Prairie A / 7/8" Wood / Prefinished Interior

Note:

See Accessory Guide 0005285. See Interior Grille Installation Video. Grilles include fasteners.

Interior Grilles - Prairie A / 7/8" Wood / Prefinished Interior



Frenchwood Hinged Door Interior Grilles / Prairie A / 7/8" Wood

				Color/Finish					
			Exterior						
			White	Terratone	Sandtone	Forest Green			
		Dimensions		Inte	erior				
	Unit No.	(w x h)	White	Terratone	Sandtone	Forest Green			
	FWH2168	13 ⁹ / ₁₆ × 63 ³ / ₄	2511251	By description	By description	By description			
21	FWH21611	13 ⁹ / ₁₆ × 66 ⁵ / ₈	2511250	By description	By description	By description			
	FWH2180	13 ⁹ / ₁₆ × 79 ³ / ₄	2511252	By description	By description	By description			
	FWH2768	19 ³ / ₁₆ × 63 ³ / ₄	2511254	By description	By description	By description			
27	FWH27611	19 ³ / ₁₆ × 66 ⁵ / ₈	2511253	By description	By description	By description			
	FWH2780	19 ³ / ₁₆ × 79 ³ / ₄	2511255	By description	By description	By description			
	FWH2968	21 ³ / ₁₆ × 63 ³ / ₄	2511257	By description	By description	By description			
29	FWH29611	21 ³ / ₁₆ × 66 ⁵ / ₈	2511256	By description	By description	By description			
	FWH2980	21 ³ / ₁₆ × 79 ³ / ₄	2511258	By description	By description	By description			
	FWH3168	25 ³ / ₁₆ × 63 ³ / ₄	2511260	By description	By description	By description			
31	FWH31611	25 ³ / ₁₆ × 66 ⁵ / ₈	2511259	By description	By description	By description			
	FWH3180	25 ³ / ₁₆ × 79 ³ / ₄	2511261	By description	By description	By description			



Interior Grille Parts	
Grille Fastener for Woo	d Stop
(A)	Order No.
	1974314
Grille Installation Tool	
<u></u>	Order No.
	9019326
-	

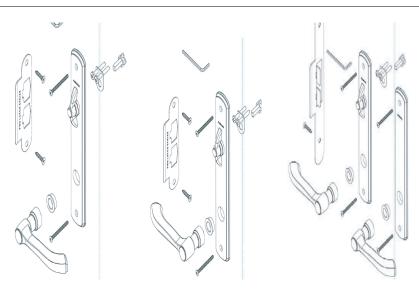
2 Panel, 3 Panel, and Stationary

Hardware

Andersen® Half Trim Set Kits - Interior

Note

Interior half trim sets are available for Newbury®, Covington™, Encino®, Yuma®, Anvers®, Whitmore®, Tribeca®, and Albany Hardware.



Albany Style Shown

Sets include:	AR	AL	AP/PA
Handle, RH Hinged*	NA	1	1
Handle, LH Hinged*	1	NA	1
Plate, Escutcheon, Inside Active Hinged	1	1	1
Turn Knob	1	1	1
Bushing Trim Adaptor	1	1	2
Screw,1/4-20 UNC SS, KNURL CUP PT SET	1	1	2
Limiting Plate	1	1	1
Actuator, Lock	1	1	1
Screw, #10 Fill HD, PH, M5X.8-35MM, Zinc	2	2	2
Screw, #8-32UNC x 2, PH Oval HD, MACH	2	2	4
1/8 Allen Wrench	1	1	1
Plate, Escutcheon, Inside Passive Hinged	NA	NA	1
Strike, Plate Single	1	1	NA
Screw, #10 x 1.000 PH FH S/M/S	2	2	2
Strike, Plate Double	NA	NA	1

*Pack has a RH handle for an active left door and a LH handle for an active right door and both for AP/PA.



Andersen® Half Trim Set Kits - Exterior

Note:

Exterior half trim sets are available for Newbury®, Covington™, Encino®, Yuma®, Anvers®, Whitmore®, Tribeca®, and Albany Hardware.

Tribeca® includes threaded studs.



Sets include:	AR	AL	AP/PA
Handle, RH Hinged*	1	N/A	1
Handle, LH Hinged*	N/A	1	1
Plate, Outside Active	1	1	1
Gasket, Trimset	1	1	2
Straight Spindle	1	1	2
Screw, 1/4-20 UNC SS, KNURL CUP PT SET	1	1	2
Cylinder, Dummy	1	1	1
Plate, Outside Passive	N/A	N/A	1
Bushing Trim Adapter	1	1	2
1/8 Allen Wrench	1	1	1

*Pack has a LH handle for an active left door and a RH handle for an active right door and both for AP/PA.

400 Series Frenchwood® Hinged Doors (1988 to Present) 2 Panel, 3 Panel, and Stationary

Hardware

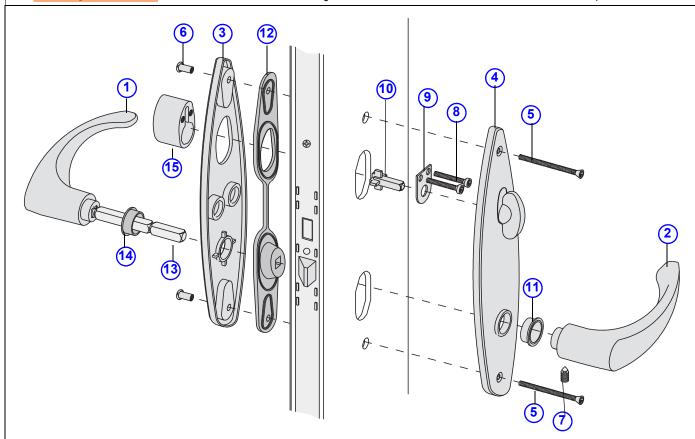
Construction Trim	Construction Trim Set		
Construction Trim Set -	Construction Trim Set - Active		
	Kit Includes:	Order No.	
	Kit Includes: (1) Plate, passive outside	9020356	
	(1) Plate, active inside (assembly)		
	(1) Handle, exterior (assembly)		
	(1) Handle, interior (assembly) (1) Actuator, lock (assembly)		
	(1) Plate, limiting		
	(2) Screws, M5 X .8-35MM PH w/#10 Fill Head Machine, Zinc		
	(1) Retainer, bolt		
	(2) Studs, tapped		
	(2) Screws, #8-32 UNC X 1.625, PH W/#10 Oval Head, Machine (1) Wrench, Allen, 1/8		
	(1) Guide and instructions		
Construction Trim Set -			
	Kit Includes:	Order No.	
6	(1) Plate, passive outside	9020357	
	(1) Handle, exterior (assembly)	0020001	
	(1) Handle, interior (assembly) (2) Studs, tapped		
	(2) Strews, #8-32 UNC X 1.625, PH W/#10 Oval Head, Machine		
	(1) Wrench, Allen, 1/8		
	(1) Guide and instructions		
0			



Andersen® Hardware - Tribeca®

Note:

See Accessory Guide 0005156. Metro hardware on Frenchwood Hinged doors manufactured from 1999 to 2004 uses Tribeca® replacement hardware.



- 1. Exterior Handle (LH Shown)
- Interior Handle (RH Shown)
- 3. Active Exterior Escutcheon Plate 8. Key Cylinder Mounting Bolts
- Active Interior Escutcheon Plate 9. Lock Limiting Plate
- 5. Escutcheon Plate Bolts
- 6. Escutcheon Plate Mounting Studs 11. Nylon Bushing
- Handle Set Screw (Package) 7.

- 10. Lock Actuator

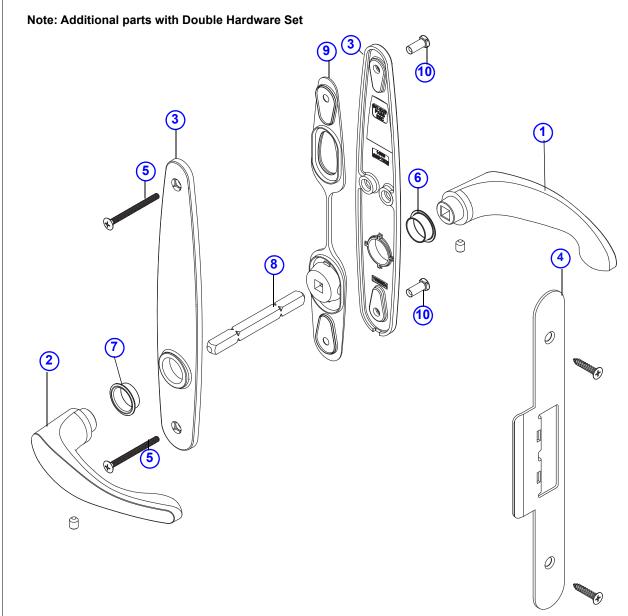
- 12. Trim Set Gasket
- 13. Spindle
- 14. Nylon Bushing
- 15. Dummy Cylinder

Tribeca® Hinged Patio Door Hardware - Single Trim Set

Tribeca® Hardware - Passive Hardware Illustration

Note:

See Accessory Guide 0004286.



- 1. Exterior Handle (LH Shown)
- 2. Interior Handle (RH Shown)
- 3. Passive Exterior/Exterior Escutcheon Plate
- 4. AP/PA Strike Plate
- 5. **Escutcheon Plate Bolts**

- 6. Nylon Bushing
- 7. Nylon Bushing
- 8. Spindle
- 9. Trim Set Gasket
- 10. Escutcheon Plate Mounting Studs

Tribeca® Hinged Patio Door Hardware - Double Trim Set



Complete Trim Set - Tribeca® / Interior and Exterior See Illustration page 102 and page 103			
Note:	Finish	Single	Double AP/PA
manufactured from 1999 to 2004 uses Tribeca®	Stone	2577557	2577558
	White	2577555	2577556
	Black	9184681	9184682

Trim Set - Tribeca® / Interior See Illustration page 99 See Handing Illustration page 7

	Single		Double AP/PA
Finish	Left	Right	Order No.
Stone	2572662	2572772	2572663
White	2572660	2572771	2572661
Black	9184670	9184673	9184671

Trim Set - Tribeca® / Exterior See Illustration page 100 See Handing Illustration page 7

	Single		Double AP/PA
Finish	Left	Right	Order No.
Stone	2572603	2572750	2572604
White	2572601	2572749	2572602
Black	9184668	9184672	9184669

Lever Handle with Screws - Tribeca® Ref. No. 1 and 2 page 102 and page 103 See Handing Illustration page 7				
	Finish	Left	Right	
Left Hand	Stone	2579848	2579849	
	White	2579835	2579836	
	Black	9184685	9184686	
Right Hand				
Right hand				

Escutcheon Plate - Tribeca® Ref. No. 3 and 4 page 102 and page 103



......



Passive

Finish	Active Interior	Active Exterior	Passive Interior/ Exterior
Stone	2579852	2579854	2579853
White	2579839	2579841	2579840
Black	9184687	9184689	9184688

Gasket - Trim Set / Tribeca® Ref. No. 12 & 12 page 102 and page 103 (1999 to Present)



Note:
Use for Tribeca® trim set.

Tribeca® (Metro™) gaskets prior to 1999 are available in the service only section page 149

Order No. 2962513

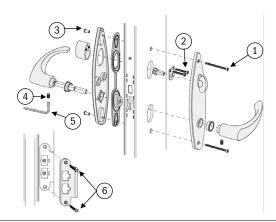
400 Series Frenchwood® Hinged Doors (1988 to Present) 2 Panel, 3 Panel, and Stationary

Hardware

Dummy Cylinder - Lock Set / Tribeca® Ref. No. 15 page 102				
Note:		Finish	Order No.	
Use for	Use for Tribeca® trim sets.	Stone	2579860	
		White	2579847	
		Black	9184691	

Escutcheon Plate Bolt with Stud / Tribeca®			
	Description	Finish	Order No.
	2 - #8 - 32 x 2 PH OH MS YZP	Stone	2579855
	2 - threaded studs	White	2579842
		Black	9184690

Screw Package - Trim Set / Tribeca®





Note:

Threaded stud shown as #3 not included with this kit. See escutcheon plate bolt with stud as shown above.

Ref. No.	Package Includes	Finish	Order No.
1	2 -screw, # 8 - 32 x 2 PH OH MS YZP	Stone	2579767
2	2 - screw, 5mm x 35 PH Pan MS YXP	White	2579766
6 4	2 - screw, #10 x 1" PH FH S/M/S 2 - screw, 1/4 - 20 UNC SS knurled cup point set	Black	9184684
5	1 - 1/8 allen wrench		

Note:	
Made of Nylon. Tribeca® handles made prior to November 2020 use this bushing. If replacing this vintage of bushing you will need to order the current trim set screw pack (includes bushing), handle and escutcheon plate.	N/A
Tribeca® handles made November 2020 - present use bushing included in current trim set screw pack page 144	
Replace the old style gold bushing used prior to 1999 with this bushing.	



Andersen® Hardware - Anvers® Note: See Accessory Guide 0005156. (9) (10) 0 6. Strike Plate 11. Interior Nylon Bushing 1. Interior Handle (LH Shown) 7. Handle Set Screw (Package) 12. Trim Set Gasket 2. Exterior Handle (RH Shown) **Key Cylinder Mounting Bolts** 13. Spindle 3. Active Exterior Escutcheon Plate 8. 14. Exterior Nylon Bushing 4. Active Interior Escutcheon Plate 9. **Lock Limiting Plate** 15. **Dummy Cylinder** 10. Lock Actuator 5. Escutcheon Plate Bolts **Anvers® Hinged Patio Door Hardware - Single Trim Set**

Anvers® Hardware - Passive Hardware Illustration See Accessory Guide 0004286. Note: Additional parts with Double Hardware Set 0 6. AP/PA Strike Plate 1. Exterior Handle (LH Shown) 7. Interior Nylon Bushing 2. Interior Handle (RH Shown) 8. Exterior Nylon Bushing 3. Passive Exterior Escutcheon Plate **Trim Set Gasket** 4. Passive Interior Escutcheon Plate 10. Spindle 5. Escutcheon Plate Bolts

Anvers® Hinged Patio Door Hardware - Double Trim Set



Complete Trim Set - Anvers® / Interior and Exterior See Illustration page 106 and page 107				
	Finish	Single	Double AP/PA	
	Bright Brass	2578913	2578914	
	Oil Rubbed Bronze	2578917	2578918	
	Satin Nickel	2578915	2578916	

Trim Set - Anvers® / Interior See Illustration page 99 See Handing Illustration page 7				
		Single		Double AP/PA
	Finish	Left	Right	Order No.
	Bright Brass	2572676	2572779	2572677
	Oil Rubbed Bronze	2572686	2572784	2572687
	Satin Nickel	2572692	2572787	2572693

Trim Set - Anvers® / Exterior See Illustration page 100 See Handing Illustration page 7				
		Single		Double AP/PA
	Finish	Left	Right	Order No.
	Bright Brass	2572632	2572757	2572633
	Oil Rubbed Bronze	2572642	2572762	2572643
	Satin Nickel	2572648	2572765	2572649

Handle with Screws - Anvers® Ref. No. 1 and 2 page 106 and page 107 See Handing Illustration page 7			
	Finish	Left	Right
	Bright Brass	2573719	2573720
	Oil Rubbed Bronze	2573721	2573722
	Satin Nickel	2573723	2573724

Escutcheon Plate - Anvers® / Exterior Ref. No. 3 page 106 and page 107			
	Finish	Active	Passive
	Bright Brass	2573741	2573742
	Oil Rubbed Bronze	2573745	2573746
	Satin Nickel	2573749	2573750

Escutcheon Plate - Anvers® / Interior Ref. No. 4 page 106 and page 107			
	Finish	Active	Passive
	Bright Brass	2573739	2573740
	Oil Rubbed Bronze	2573743	2573744
	Satin Nickel	2573747	2573748

Andersen® Hardware - Albany

Note:

See Accessory Guide 0005156.

Albany Hardware - Single Trim Set Illustration 11. Interior Nylon Bushing 6. Strike Plate 1. Interior Handle (LH Shown) 12. Trim Set Gasket 7. Handle Set Screw (Package) 2. Exterior Handle (RH Shown) 13. Spindle 8. Key Cylinder Mounting Bolts 3. Active Exterior Escutcheon Plate 14. Exterior Nylon Bushing 9. Lock Limiting Plate 1. Active Interior Escutcheon Plate 15. Dummy Cylinder 10. Lock Actuator 5. Escutcheon Plate Bolts

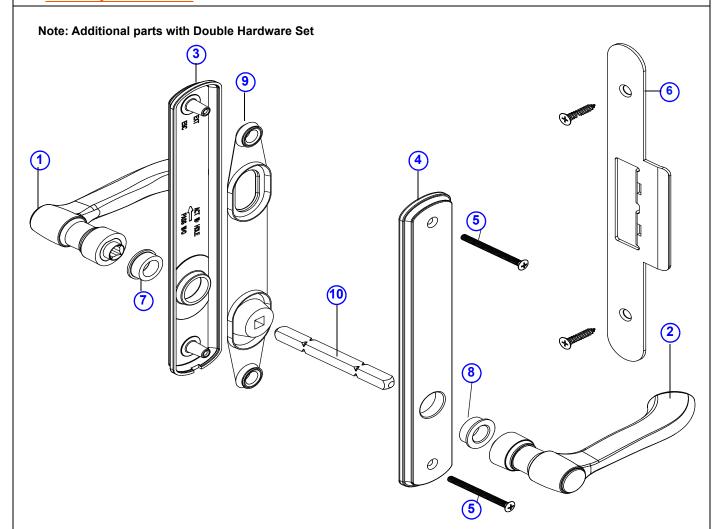
Albany Hardware for Hinged Doors - Single Trim Set



Albany Hardware - Passive Hardware Illustration

Note:

See Accessory Guide 0004286.



- 1. Exterior Handle (LH Shown)
- 2. Interior Handle (RH Shown)
- 3. Passive Exterior Escutcheon Plate
- 4. Passive Interior Escutcheon Plate
- 5. Escutcheon Plate Bolts
- 6. AP/PA Strike Plate
- 7. Interior Nylon Bushing
- 8. Exterior Nylon Bushing
- 9. Trim Set Gasket
- 10. Spindle

Albany Hardware for Hinged Doors - Double Trim Set

400 Series Frenchwood® Hinged Doors (1988 to Present) 2 Panel, 3 Panel, and Stationary

Complete Trim Set - Interior/Exterior Albany See Illustration page 109 and page 110					
	Finish	Single	Double AP/PA		
	White	9007546	9007550		
	Stone	9007547	9007551		
	Gold Dust	N/A	N/A		
	Black	9007549	9007553		

Trim Set - Interior Albany See Illustration page 99 See Handing Illustration page 7						
		Sin	gle	Double AP/PA		
	Finish	Left	Right	Order No.		
	White	9007570	9007578	9007571		
	Stone	9007572	9007579	9007573		
	Gold Dust	N/A	N/A	N/A		
	Black	9007576	9007581	9007577		
Trim Set - Exterior Albany See Illustr	ration <u>page 100</u> See Ha	nding Illustration	page 7			
		Sin	gle	Double AP/PA		
	Finish	Left	Right	Order No.		
	White	9007582	9007590	9007583		
	Stone	9007584	9007591	9007585		
	Gold Dust	N/A	N/A	N/A		
	Black	9007588	9007593	9007589		

Lever Handle with Screws Albany Ref. No. 1 and 2 page 109 and page 110					
	Finish	Left	Right		
	White	9018906	9018907		
	Stone	9018908	9018909		
	Gold Dust	N/A	N/A		
	Black	9018912	9018913		

Escutcheon Plate - Interior Albany Ref. No. 4 page 109 and page 110					
	Finish	Active	Passive AP/PA		
	White	9018941	9018949		
	Stone	9018942	9018950		
	Gold Dust	9018943	N/A		
	Black	9018944	9018952		

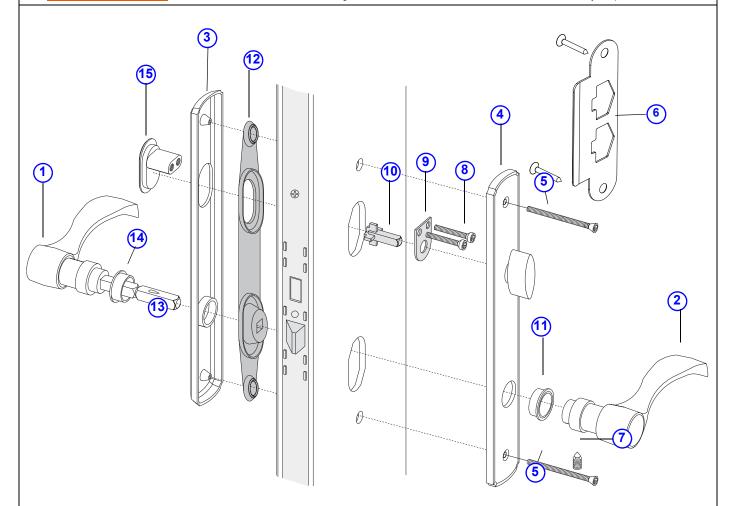
Escutcheon Plate - Exterior Albany Ref. No. 3 page 109 and page 110					
	Finish	Active	Passive AP/PA		
	White	9018937	9018945		
	Stone	9018938	9018946		
	Gold Dust	9018939	N/A		
	Black	9018940	9018948		



Andersen® Hardware - Newbury®

Note:

See Accessory Guide 0005156. Estate™ hardware on Frenchwood Hinged doors manufactured from 1999 to 2004 uses Newbury® replacement hardware.



- 1. Exterior Handle (LH Shown)
- 2. Interior Handle (RH Shown)
- 3. Active Exterior Escutcheon Plate 8.
- 4. Active Interior Escutcheon Plate 9.
- 5. Escutcheon Plate Bolts
- 6. Strike Plate
- 7. Handle Set Screw (Package)
- 8. Key Cylinder Mounting Bolts
- 9. Lock Limiting Plate
- 10. Lock Actuator

- 11. Interior Nylon Bushing
- 12. Trim Set Gasket
- 13. Spindle
- 14. Exterior Nylon Bushing
- 15. Dummy Cylinder

Newbury® Hardware for Hinged Doors - Single Trim Set

400 Series Frenchwood® Hinged Doors (1988 to Present)

2 Panel, 3 Panel, and Stationary

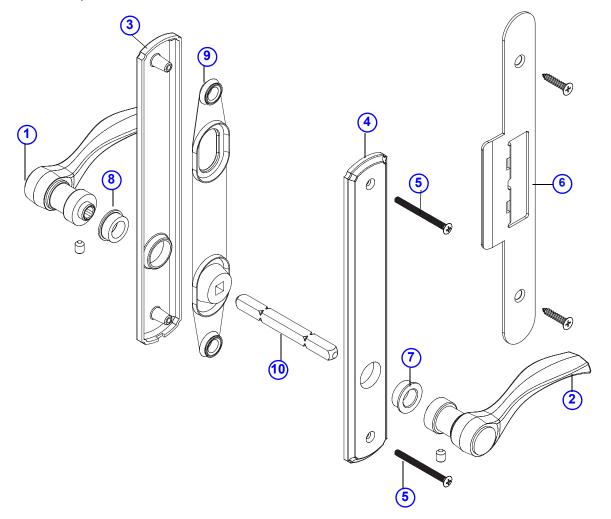
Hardware

Newbury® Hardware - Passive Hardware Illustration

Note:

See Accessory Guide 0004286.

Note: Additional parts with Double Hardware Set



- 1. Exterior Handle (LH Shown)
- 2. Interior Handle (RH Shown)
- 3. Passive Exterior Escutcheon Plate
- 4. Passive Interior Escutcheon Plate
- 5. Escutcheon Plate Bolts
- 6. AP/PA Strike Plate
- 7. Interior Nylon Bushing
- 8. Exterior Nylon Bushing
- 9. Trim Set Gasket
- 10. Spindle

Newbury® Hardware for Hinged Doors - Double Trim Set



Complete Trim Set - Newbury® / Interior and Exter	rior See Illustration pag	e 112 and page 113	
	Finish	Single	Double AP/PA
	Antique Brass	2577504	2577521
	Brushed Chrome	2579746	2579747
	Chrome	2577501	2577533
	H.P. Brass	2577543	2577544
	Oil Rubbed Bronze	2579742	2579743
	Satin Nickel	2579443	2579455

Trim Set - Newbury® / Interior See Illustration page	99 See Handing Illustrati	on page 7					
		Sin	gle	Double AP/PA			
	Finish	Left	Right	Order No.			
	Antique Brass	2572666	2572774	2572667			
	Brushed Chrome	N/A	N/A	N/A			
	Chrome	N/A	N/A	N/A			
	H.P. Brass	2572664	2572773	2572665			
	Oil Rubbed Bronze	2572672	2572777	2572673			
	Satin Nickel	2572674	2572778	2572675			
Frim Set - Newbury® / Exterior See Illustration page	100 See Handing Illustra	ation page 7	Trim Set - Newbury® / Exterior See Illustration page 100 See Handing Illustration page 7				
		12.02	_				
			gle	Double AP/PA			
	Finish			Double AP/PA Order No.			
		Sin	gle				
	Finish	Sin Left	gle Right	Order No.			
•	Finish Antique Brass	Sin Left 2572607	gle Right 2572752	Order No. 2572608			
	Finish Antique Brass Brushed Chrome	Sin Left 2572607 N/A	Right 2572752 N/A	Order No. 2572608 N/A			
	Finish Antique Brass Brushed Chrome Chrome	Sin Left 2572607 N/A N/A	gle Right 2572752 N/A N/A	Order No. 2572608 N/A N/A			

Handle with Screws - Newbury® Ref. No. 1 and 2 page 112 and page 113 See Handing Illustration page 7 (1999 to Present)



Note: Handles prior to 1999 were offered in Bright Brass, Antique Brass, and Polished Chrome. Current Antique Brass finish may not match previous vintages of Antique Brass.

Finish	Left	Right
Antique Brass	2579610	2579614
Brushed Chrome	N/A	N/A
Chrome	2579597	2579598
H.P. Brass	2579611	2579612
Oil Rubbed Bronze	2579901	2579903
Satin Nickel	2579441	2579442

400 Series Frenchwood® Hinged Doors (1988 to Present) 2 Panel, 3 Panel, and Stationary

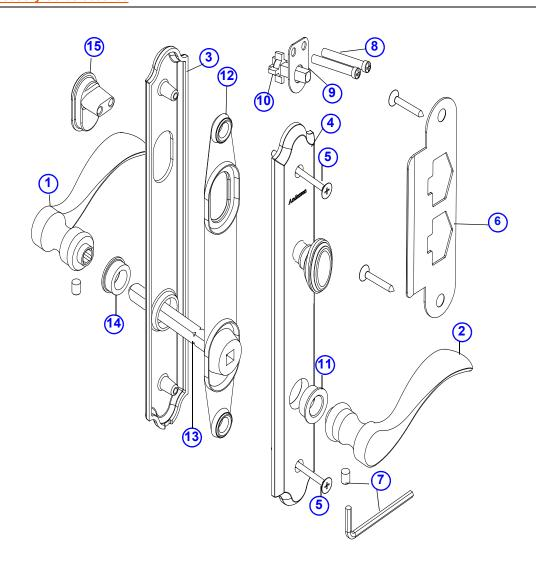
		Note:	Finish	Active	Passive
		Escutcheon plates prior to 1999 were	Antique Brass	2579606	2579680
		offered in Bright Brass, Antique Brass, and Polished Chrome. Current Antique Brass	Brushed Chrome	2579914	2579916
		finish may not match previous vintages of Antique Brass.	Chrome	N/A	2579604
			H.P. Brass	2579605	2579601
			Oil Rubbed Bronze	2579913	2579915
Q 97	0		Satin Nickel	2579449	2579448
A - 4!					
Active	Passive on Plate - Nev	wburv® / Interior Ref. No. 4 page 112 and	page 113		
		wbury® / Interior Ref. No. 4 page 112 and p	page 113 Finish	Active	Passive
		Note: Escutcheon plates prior to 1999 were		Active 2579602	Passive 2579674
		Note: Escutcheon plates prior to 1999 were offered in Bright Brass, Antique Brass, and	Finish		2579674
		Note: Escutcheon plates prior to 1999 were offered in Bright Brass, Antique Brass, and Polished Chrome. Current Antique Brass finish may not match previous vintages of	Finish Antique Brass	2579602	257967 ² 2579910
		Note: Escutcheon plates prior to 1999 were offered in Bright Brass, Antique Brass, and Polished Chrome. Current Antique Brass	Finish Antique Brass Brushed Chrome	2579602 2579912	2579674 2579910 2579603
		Note: Escutcheon plates prior to 1999 were offered in Bright Brass, Antique Brass, and Polished Chrome. Current Antique Brass finish may not match previous vintages of	Finish Antique Brass Brushed Chrome Chrome	2579602 2579912 2579587	2579674 2579910 2579603 2579589
		Note: Escutcheon plates prior to 1999 were offered in Bright Brass, Antique Brass, and Polished Chrome. Current Antique Brass finish may not match previous vintages of	Finish Antique Brass Brushed Chrome Chrome H.P. Brass	2579602 2579912 2579587 2579609	



Andersen® Hardware - Covington™

Note:

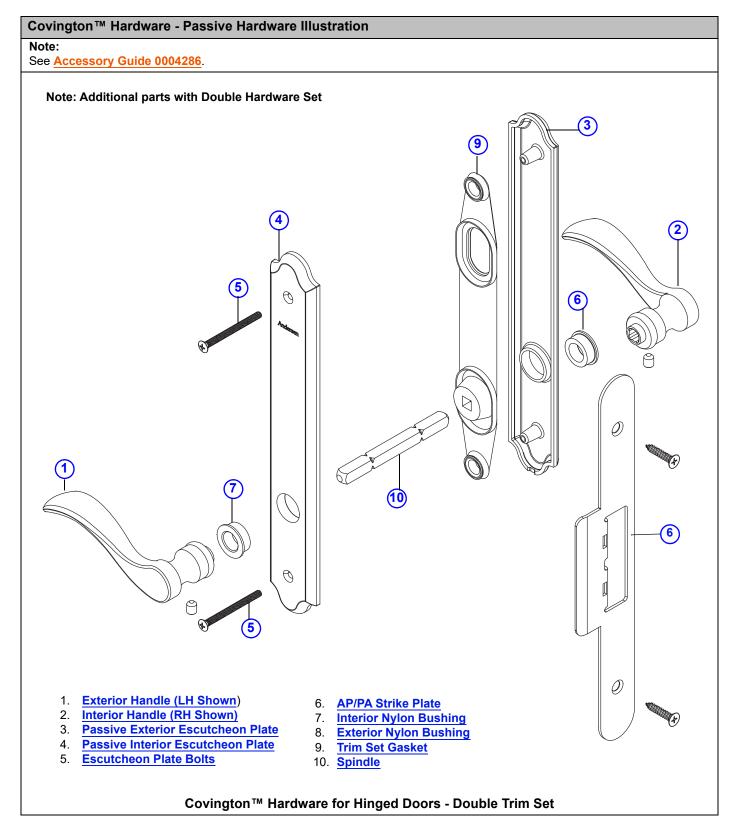
See Accessory Guide 0005156.



- 1. Exterior Handle (LH Shown)
- 2. Interior Handle (RH Shown)
- 3. Active Exterior Escutcheon Plate
- 4. Active Interior Escutcheon Plate
- 5. Escutcheon Plate Bolts
- 6. Strike Plate
- 7. Handle Set Screw (Package)
- 8. Key Cylinder Mounting Bolts
 - 9. Lock Limiting Plate
- 10. Lock Actuator

- 11. Interior Nylon Bushing
- 12. Trim Set Gasket
- 13. Spindle
- 14. Exterior Nylon Bushing
- 15. **Dummy Cylinder**

Covington™ Hardware for Hinged Doors - Single Trim Set





Complete Trim Set - Covington™ / Interior and Exterior See Illustration page 116 and page 117					
	Finish Single				
	Antique Brass	2578937	2578938		
	Bright Brass	2578935	2578936		
	Oil Rubbed Bronze	2578941	2578942		

Trim Set - Covington™ / Interior See Illustration page 99 See Handing Illustration page 7					
		Single		Double AP/PA	
	Finish	Left	Right	Order No.	
	Antique Brass	N/A	N/A	N/A	
	Bright Brass	N/A	N/A	N/A	
	Oil Rubbed Bronze	N/A	N/A	N/A	

Trim Set - Covington™ / Exterior See Illustration page 100 See Handing Illustration page 7					
		Sin	igle	Double AP/PA	
	Finish	Left	Right	Order No.	
	Antique Brass	N/A	N/A	N/A	
	Bright Brass	N/A	N/A	N/A	
	Oil Rubbed Bronze	N/A	N/A	N/A	

Handle with Screws - Covington™ Ref. No. 1 and 2 page 116 and page 117 See Handing Illustration page 7					
Finish Left Rig					
	Antique Brass 2573733 Bright Brass 2573735 2				
Oil Rubbed Bronze N/A					

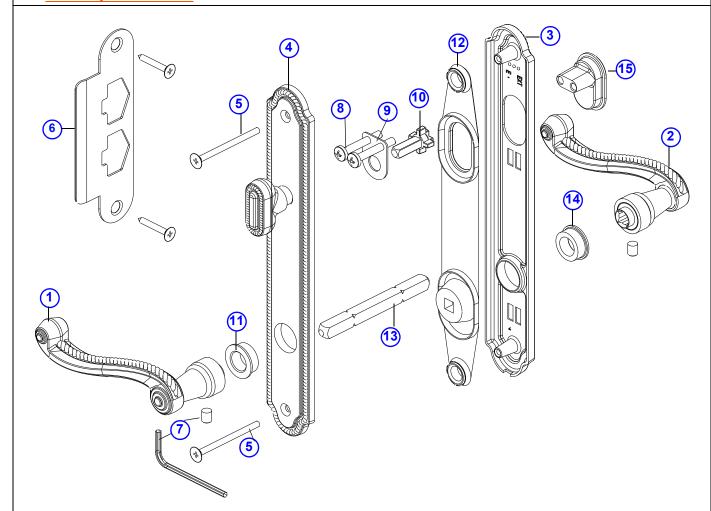
Escutcheon Plate - Covington™ / Exterior Ref. No. 3 page 116 and page 117					
Finish Active					
	Antique Brass	2573769	2573770		
	Bright Brass	2573773	N/A		
	Oil Rubbed Bronze	2573777	2573778		

Escutcheon Plate - Covington™ / Interior Ref. No. 4 page 116 and page 117						
Finish Active Pa						
	Antique Brass	2573767	2573768			
	Bright Brass	2573771	2573772			
	Oil Rubbed Bronze	2573775	2573776			

Andersen® Hardware - Whitmore®

Note:

See Accessory Guide 0005156.



- 1. Interior Handle (LH Shown)
- 2. Exterior Handle (RH Shown)
- 3. Active Exterior Escutcheon Plate 8. Key Cylinder Mounting Bolts
- 4. Active Interior Escutcheon Plate 9. Lock Limiting Plate
- 5. Escutcheon Plate Bolts
- 6. Strike Plate
- 7. Handle Set Screw (Package)

- 10. Lock Actuator

- 11. Interior Nylon Bushing
- 12. Trim Set Gasket
- 13. Spindle
- 14. Exterior Nylon Bushing
- 15. Dummy Cylinder

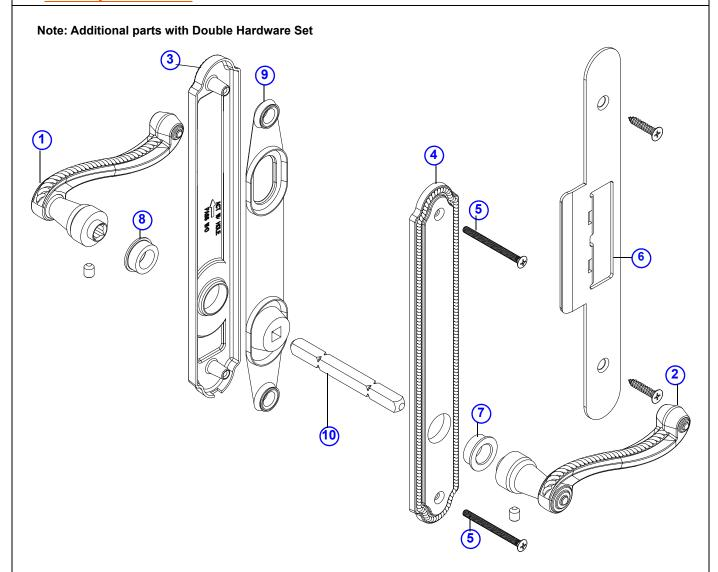
Whitmore® Hinged Patio Door Hardware - Single Trim Set



Whitmore® Hardware - Passive Hardware Illustration

Note:

See Accessory Guide 0004286.



- 1. Exterior Handle (LH Shown)
- 2. Interior Handle (RH Shown)
- 3. Passive Exterior Escutcheon Plate
- 4. Passive Interior Escutcheon Plate
- 5. Escutcheon Plate Bolts
- 6. AP/PA Strike Plate
- 7. Interior Nylon Bushing
- 8. Exterior Nylon Bushing
- 9. Trim Set Gasket
- 10. Spindle

Whitmore® Hinged Patio Door Hardware - Double Trim Set

400 Series Frenchwood® Hinged Doors (1988 to Present) 2 Panel, 3 Panel, and Stationary

Complete Trim Set - Whitmore® / Interior and Exterior See Illustration page 119 and page 120					
	Finish	Single	Double AP/PA		
	Antique Brass	2578923	2578924		
	Bright Brass	2578919	2578920		
	Oil Rubbed Bronze	2578925	2578926		
	Satin Nickel	2578921	2578922		

Trim Set - Whitmore® / Interior See Illustration page 99 See Handing Illustration page 7							
		Sin	gle	Double AP/PA			
	Finish	Left	Right	Order No.			
	Antique Brass	N/A	N/A	N/A			
	Bright Brass	N/A	N/A	N/A			
	Oil Rubbed Bronze	N/A	N/A	N/A			
	Satin Nickel	N/A	N/A	N/A			

Trim Set - Whitmore® / Exterior See Illustration page 100 See Handing Illustration page 7							
		Sin	gle	Double AP/PA			
	Finish	Left	Right	Order No.			
	Antique Brass	N/A	N/A	N/A			
	Bright Brass	N/A	N/A	N/A			
	Oil Rubbed Bronze	N/A	N/A	N/A			
	Satin Nickel	N/A	N/A	N/A			

Handle with Screws - Whitmore® Ref. No. 1 and 2 page 119 and page 120 See Handing Illustration page 7					
Ca Left	Finish	Left	Right		
Hand	Antique Brass	2573725	2573726		
	Bright Brass	2573727	2573728		
	Oil Rubbed Bronze	2573729	2573730		
Right Hand	Satin Nickel	2573731	2573732		



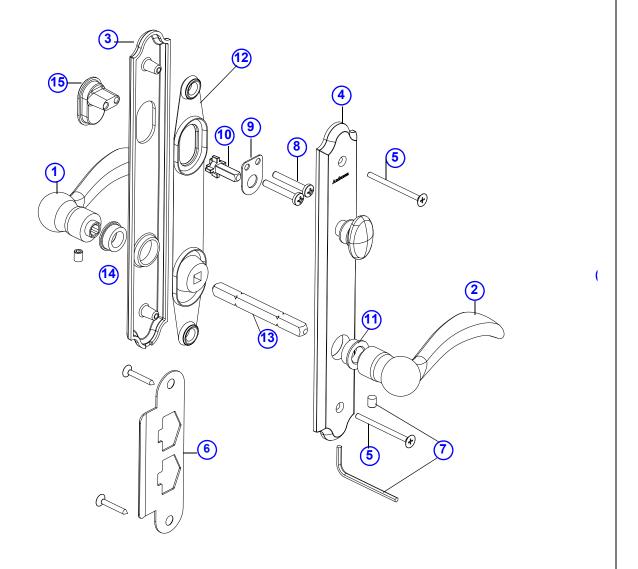
Escutcheon Plate - Whitmore® / Exterior Ref. No. 3 page 119 and page 120				
	Finish	Active	Passive	
	Antique Brass	2573753	2573754	
	Bright Brass	2573757	N/A	
0	Oil Rubbed Bronze	2573761	2573762	
	Satin Nickel	2573765	N/A	

Escutcheon Plate - Whitmore® / Interior Ref. No. 4 page 119 and page 120					
	Finish	Active	Passive		
	Antique Brass	2573751	2573752		
	Bright Brass	2573755	2573756		
	Oil Rubbed Bronze	2573759	2573760		
	Satin Nickel	2573763	2573764		

Andersen® Hardware - Encino®

Note:

See Accessory Guide 0005156.



- 1. Exterior Handle (LH Shown)
- 6. Strike Plate
- 2. Interior Handle (RH Shown)
- 7. Handle Set Screw (Package)
- 4. Active Interior Escutcheon Plate 9. Lock Limiting Plate
- 3. Active Exterior Escutcheon Plate 8. Key Cylinder Mounting Bolts
- 5. Escutcheon Plate Bolts
- 10. Lock Actuator

- 11. Interior Nylon Bushing
- 12. Trim Set Gasket
- 13. Spindle
- 14. Exterior Nylon Bushing
- 15. **Dummy Cylinder**

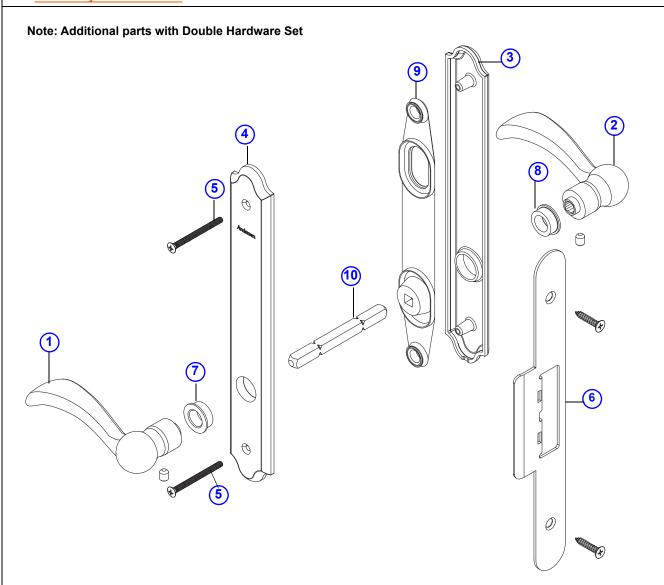
Encino® Hinged Patio Door Hardware - Single Trim Set



Andersen® Encino® Hardware - Passive Hardware Illustration

Note:

See Accessory Guide 0004286.



- 1. Exterior Handle (LH Shown)
- 2. Interior Handle (RH Shown)
- 3. Passive Exterior Escutcheon Plate
- 4. Passive Interior Escutcheon Plate
- 5. Escutcheon Plate Bolts

- 6. AP/PA Strike Plate
- 7. Interior Nylon Bushing
- 8. Exterior Nylon Bushing
- 9. Trim Set Gasket
- 10. Spindle

Encino® Hinged Patio Door Hardware - Double Trim Set

400 Series Frenchwood® Hinged Doors (1988 to Present) 2 Panel, 3 Panel, and Stationary

Complete Trim Set - Encino® / Interior and Exterior See Illustration page 123 and page 124						
	Finish	Single		Double AP/PA		
	Distressed Bronze	2578927		2578928		
	Distressed Nickel 2578929		3929	2578930		
Trim Set - Encino® / Interior See Illustration page 99 See Handing Illustration page 7						
		Single		Single		Double AP/PA
	Finish	Left	Right	Order No.		
	Distressed Bronze	2572696	2572789	2572697		
	Distressed Nickel	2572701	2572791	2572702		
Trim Set - Encino® / Exterior See Illustration page 10	O See Handing Illustration	on page 7				
		Sin	gle	Double AP/PA		
	Finish	Left	Right	Order No.		
	Distressed Bronze	2572652	2572767	2572653		
	Distressed Nickel	2572656	2572769	2572657		

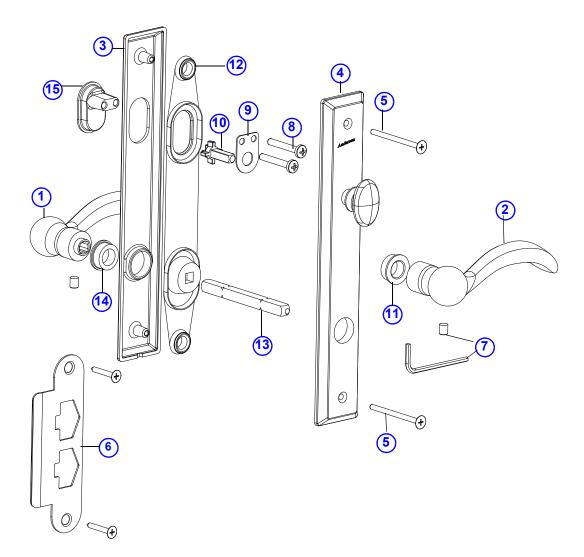
Handle with Screws - Encino® Ref. No. 1 and 2 page 123 and page	e 124 See Handing Illust	ration page 7			
	Finish	Left	Right		
	Distressed Bronze	2573789	2573790		
	Distressed Nickel	2573791	2573792		
Escutcheon Plate - Encino® / Exterior No. 3 page 123 and page 124					
	Finish	Active	Passive		
	Distressed Bronze	2573804	2573805		
	Distressed Nickel	2573808	2573809		
Escutcheon Plate - Encino® / Interior No. 4 page 123 and page	124				
	Finish	Active	Passive		
	Distressed Bronze	2573802	2573803		
	Distressed Nickel	2573806	2573807		



Andersen® Hardware - Yuma®

Note:

See Accessory Guide 0005156.



- 1. Exterior Handle (LH Shown)
- 2. Interior Handle (RH Shown)
- 3. Active Exterior Escutcheon Plate 8. Key Cylinder Mounting Bolts
- 4. Active Interior Escutcheon Plate 9. Lock Limiting Plate
- 5. Escutcheon Plate Bolts
- 6. Strike Plate
- 7. Handle Set Screw (Package)
- 10. Lock Actuator

- 11. Interior Nylon Bushing
- 12. Trim Set Gasket
- 13. Spindle
- 14. Exterior Nylon Bushing
- 15. Dummy Cylinder

Yuma® Hinged Patio Door Hardware - Single Trim Set

Andersen® Yuma® Hardware - Passive Hardware Illustration See Accessory Guide 0004286. Note: Additional parts with Double Hardware Set 1. Exterior Handle (LH Shown) 6. AP/PA Strike Plate 7. Interior Nylon Bushing 2. Interior Handle (RH Shown) 8. Exterior Nylon Bushing 3. Passive Exterior Escutcheon Plate 9. Trim Set Gasket 4. Passive Interior Escutcheon Plate 5. Escutcheon Plate Bolts 10. Spindle

Yuma® Hinged Patio Door Hardware - Double Trim Set



Complete Trim Set - Yuma® / Interior and Exterior	See Illustration	n page 1	26 and page	127			
	Finish)	Single		Double AP/PA		
	Distressed Br	onze	2578931 2578933		2578932 2578934		
	Distressed Ni	ckel					
Trim Set - Yuma® / Interior See Illustration page 99 S	ee Handing Illu	stration <u>p</u>	age 7				
			Single Double A			uble AP/PA	
	Finish	1	Left	Right	C	rder No.	
	Distressed Br	onze	2572698	2572790		2572699	
	Distressed Ni	ckel	2572703	2572792		2572705	
Trim Set - Yuma® / Exterior See Illustration page 100	See Handing II	lustration	page 7				
			Sin	gle	Double AP/PA		
	Finish	1	Left	Right	Order No.		
	Distressed Br	onze	2572654	2572768		2572655	
	Distressed Ni	ckel	2572658	2572770	0 2572659		
Handle with Screws - Yuma® Ref. No. 1 and 2 page	126 and page 1	27 See H	Handing Illus	tration page	<u> 7</u>		
		F	Finish	Let	ft	Right	
			sed Bronze 2573				
		Distress	sed Bronze	2573	789	2573790	
			sed Bronze sed Nickel	2573 2573		2573790 2573792	
Escutcheon Plate - Yuma® / Exterior Ref. No. 3 page	ge 126 and pag	Distress					
Escutcheon Plate - Yuma® / Exterior Ref. No. 3 page	ge 126_and pag	Distress			791		
Escutcheon Plate - Yuma® / Exterior Ref. No. 3 page	ge 126 and pag	Distress	sed Nickel	2573	791 ve	2573792	

Finish

Distressed Bronze

Distressed Nickel

Active

2573810

2573814

Passive

2573811

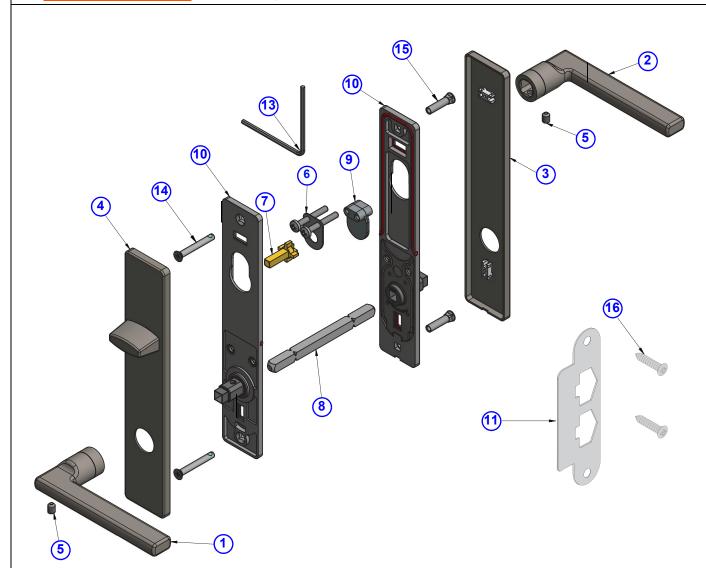
2573815

Escutcheon Plate - Yuma® / Interior Ref. No. 4 page 126 and page 127

Designer Hardware - FSB® FSB® Hardware - Active

Note:

See Accessory Guide 9173980. FSB® 1035 Style shown.



- 1. Interior Handle
- 2. Exterior Handle
- 3. Active Exterior Escutcheon Plate
- 4. Active Interior Escutcheon Plate
- 5. Handle Set Screw

- 6. Lock Limiting Plate
- 7. Lock Actuator
- 8. Spindle
- 9. Screw Retainer
- 10. Escutcheon Base Plate
- 11. Strike Plate (Single)
- 13. Hex Key (3MM)
- 14. Escutcheon Base Plate Screw
- 15. Escutcheon Base Plate Sleeve Nut
- 16. Strike Plate Screw

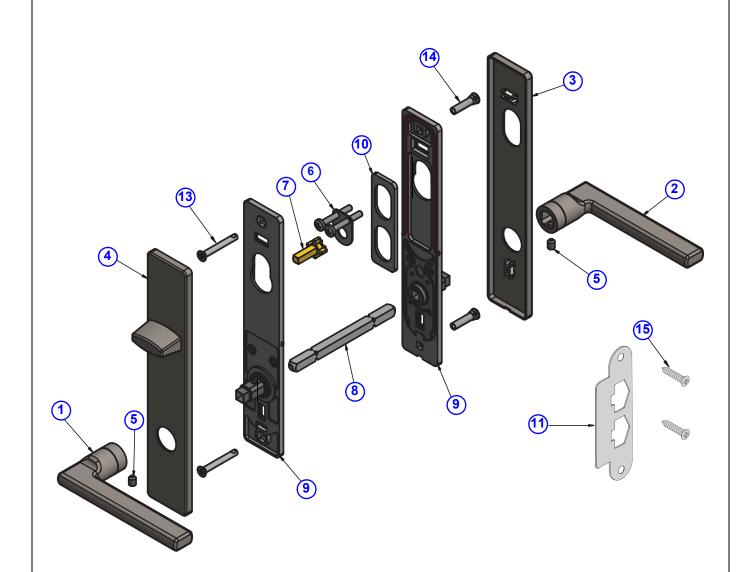
FSB® Hinged Patio Door Hardware - Active Single Trim Set



FSB® Hardware - Active / Keyed Lock

Note:

See <u>Accessory Guide 9173980</u>. FSB 1035 Style shown. Escutcheon plate routed for keyed lock but does not include keyed lock. <u>Keyed lock</u> sold separately.



- 1. Interior Handle
- 2. Exterior Handle
- 3. Active Exterior Escutcheon Plate
- 4. Active Interior Escutcheon Plate
- 5. Handle Set Screw
- 6. Lock Limiting Plate

- 7. Lock Actuator
- 8. Spindle
- 9. Escutcheon Base Plate
- 10. Gasket
- 11. Strike Plate (Single)
- 13. Escutcheon Base Plate Screw
- 14. Escutcheon Base Plate Sleeve Nut
- 15. Strike Plate Screw

FSB® Hinged Patio Door Hardware - Single Trim Set

400 Series Frenchwood® Hinged Doors (1988 to Present)

2 Panel, 3 Panel, and Stationary

Hardware

FSB® Hardware - Passive

Note:

See Accessory Guide 9173980. FSB® 1035 Style shown.

Note: Additional parts with Double Hardware Set



- 1. Exterior Handle
- 2. Interior Handle
- 3. Passive Exterior Escutcheon Plate
- 4. Passive Interior Escutcheon Plate
- 5. Set Screw
- 6. Spindle

- 7. Escutcheon Base Plate
- 8. Strike Plate (AP/PA)
- 10. Escutcheon Base Plate Screw
- 11. Escutcheon Base Plate Sleeve Nut
- 12. Strike Plate Screw

FSB® Hinged Patio Door Hardware - Double Trim Set



Complete Trim Set Ref. contents shown in illustrations on page 129 and page 130 and page 131 Note: **Keyed lock** sold separately. 1076 1035 1075 1102 Keyed Non-Keyed **Black Anodized Satin Stainless Steel Black Anodized Satin Stainless Steel** Type Single Double AP/PA Single Double AP/PA Single Double AP/PA Single Double AP/PA 1035 9184744 9184750 9172936 9172944 9184747 9184753 9172940 9172948 1075 9184745 9184751 9172937 9172945 9184748 9184754 9172941 9172949 1076 9184746 9184752 9172938 9172946 9184749 9184755 9172942 91729570 1102 9172939 9172947 9172943 9172951

Handle with Screws - FSB® Ref. No. 1 and 2 page 129 and page 130 and page 131						
		Black Anodized		Satin Stainless Steel		
	Type	Left	Right	Left	Right	
	1035	9184760	9184759	9173722	9173721	
	1075	9184762	9184761	9173724	9173723	
	1076	9184764	9184763	9173726	9173725	
	1102			9173728	9173727	

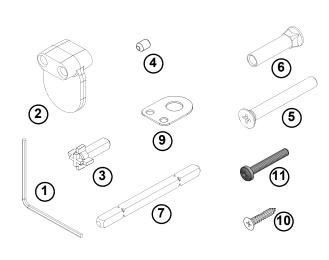
Escutcheon Plate - FSB® / Exterior Ref. No. 3 and 4 page 129 and page 130 and page 131						
Note: All styles (1035, 1075, 1076 and 1102) use the same interior/exterior	Finish	Active (Non-Keyed)	Active (Keyed Lock)	Passive		
escutcheon plate.	SS Steel	9173719	9173720	9173719		
	Black Anodized	9184757	9184758	9184757		
Escutcheon Plate - FSB® / Interior Ref. No. 3 and 4 page 129 a	nd page 130 ar	nd page 131				
		Finish	Active	Passive		
		SS Steel	9173718	9173719		
		Black Anodized	9184756	9184757		

Escutcheon Base Plate Assembly - FSB® Ref. No. 10 page 129 No. 9 page 130 No. 7 page 131				
	Finish	Order No.		
	Zinc	9173729		

Order No.

9173731

Trim Set Hardware Package - FSB®



Ref. No.	Double Package Includes
1	2 - Hex Key 3MM
2	1 - Screw Retainer
3	1 - Lock Actuator
4	4 - Set Screw 3MM
5	4 - Escutcheon Base Plate Screw
6	4 - Escutcheon Base Plate Sleeve Nut
7	2 - Spindle
9	1 - Lock Limiting Plate
10	2 - Strike Plate Screws (Satin Nickel or ORB) #10 - 13 x 1" PH FL undercut wood
11	2 - Keyed Cylinder Mounting Bolt M5 x .8 - 35mm PH w/#10 fill HD mach zinc

Note: FSB® style hardware uses a unique screw pack. See PKD 1150.

Finish	Single	Double
Stainless Steel	9173735	9173736
Black	9184911	9184912

Screw Pack - FSB®



Package Includes:

- (2) Escutcheon Base Plate Screw
- (2) Escutcheon Base Plate Sleeve Nut
- (2) Handle Set Screw, 3MM
- (1) Hex Key, 3MM

Note:

FSB style uses unique set screw.

Escutcheon Base Plate - FSB®					
	Note:	Order No.			
O ROOM	Use for FSB style trim sets.	9173729			

Gasket - FSB® / Keyed Lock				
	Note:	Order No.		
	Used with keyed lock exterior escutcheon plate.	9173734		



Spindle - FSB®					
		Note: FSB style hardware uses unique spindle.			
			Length	Standard	Retrofit
Standard	Retrofit		4 ⁵ / ₈	9173732	9173737

Screw Retainer - FSB®	/ Construction Trim Sets	
		Order No.
		9173733

Escutcheon Plate Clip - FSB®			
	Note:	Order No.	
	Secures to back side of escutcheon plate.	9173730	

400 Series Frenchwood® Hinged Doors (1988 to Present)

2 Panel, 3 Panel, and Stationary

Hardware

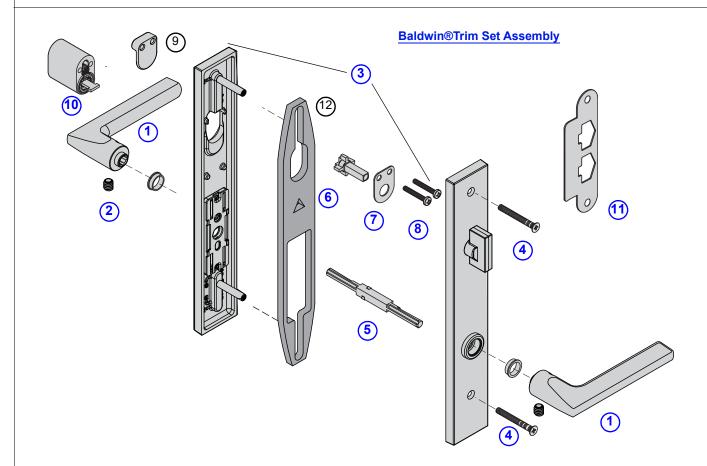
Designer Hardware - Baldwin®

Baldwin® Designer Hardware - Active

Note:

See Accessory Guide 9208753. 5162 handle style shown.

Escutcheon plate routed for keyed lock but does not include keyed lock. Keyed lock sold separately.



- 1. Handle
- 2. Handle Set Screw
- 3. Active Escutcheon Plate
- 4. Escutcheon Plate Screw
- 5. Spindle
- 6. Lock Actuator
- 7. Lock Limiting Plate
- 8. Key Cylinder Mounting Bolts
- 9. Screw Retainer used with Non-Keyed Sets
- 10. Used with Keyed Lock Sets
- 11. Strike Plate (Inswing Only)
- 12. Escutcheon Gasket (Same on Active and Passive)

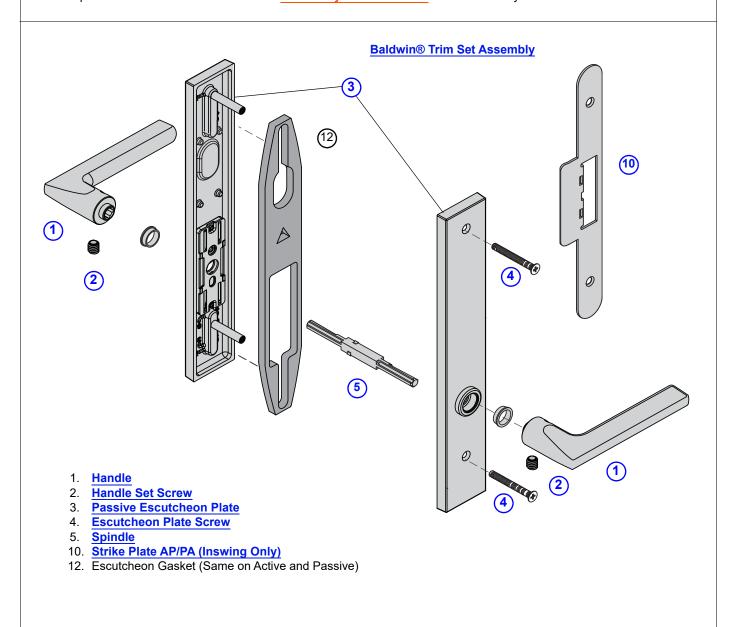
Baldwin® Hinged Patio Door Hardware - Single Active Trim Set



Baldwin® Designer Hardware - Passive

Note:

Additional parts with Double Hardware Set. See Accessory Guide 9208753. 5162 handle style shown.



Baldwin® Hinged Patio Door Hardware - Double Passive Trim Set

Complete Trim Sets - Baldwin® / Interior and Exterior

Note:

Active and Passive Trim Sets are configured to order.

400 Series Frenchwood® Hinged Doors (1988 to Present) 2 Panel, 3 Panel, and Stationary

Handle with Screws - Baldwin® L	021 Ref. No. 1 on <u>page 135</u>		
	Finish	Left	Right
	Non-Lacquered Brass	9208359	9208395
	Oil Rubbed Bronze	9208361	9208391
	Satin Black	9208357	9208387
	Satin Brass	9208358	9208388
	Satin Nickel	9208358	9208388
,			
Handle with Screws - Baldwin® Lo	023 Ref. No. 1 <u>page 135</u>		
	Finish	Left	Right
	Non-Lacquered Brass	9208360	9208390
	Oil Rubbed Bronze	9208366	9208396
	Satin Black	9208362	9208392
	Satin Brass	9208364	9208394
	Satin Nickel	9208363	9208393
1			
Handle with Screws - Baldwin® 5	162 Ref. No. 1 <u>page 135</u>		
	Finish	Left	Right
	Non-Lacquered Brass	9208355	9208385
	Oil Rubbed Bronze	9208356	920838
	Satin Black	9208352	9208382
	Satin Brass	9208354	9208384
	Satin Nickel	9208353	9208383
Handle with Screws - Baldwin® 5	173 Ref. No. 1 <u>page 135</u>		
	Finish	Left	Right
	Non-Lacquered Brass	9208380	9208410
	Oil Rubbed Bronze	9208381	9208411
	Satin Black	9208377	9208407
	Satin Brass	9208379	9208409
	Satin Nickel	9208378	9208408
Handle with Screws - Baldwin® 45	55V Ref. No. 1 <u>page 135</u>		
Handle with Screws - Baldwin® 4	55V Ref. No. 1 page 135 Finish	Left	Right
Handle with Screws - Baldwin® 49		Left 9208375	Right 9208405
Handle with Screws - Baldwin® 4	Finish		
Handle with Screws - Baldwin® 4	Finish Non-Lacquered Brass	9208375	9208405
Handle with Screws - Baldwin® 4	Finish Non-Lacquered Brass Oil Rubbed Bronze	9208375 9208376	9208405 9208406



Handle with Screws - Baldwin® 5485V Ref. No. 1 page 135					
		Finish	Left	Right	
		Non-Lacquered Brass	9208370	9208400	
		Oil Rubbed Bronze	9208371	9208401	
		Satin Black	9208367	9208397	
		Satin Brass	9208369	9208399	
		Satin Nickel	9208368	9208398	

Set Screw package w/Wrench - Handle Ref. No. 2 page 135	
Note:	Order No.
1 - M5 X 8MM knurl cup point set screw	9207269

Note:				
Baldwin escutcheon plates a	are sold as pairs both in	terior and exterior.		
		Finish	Keyed Lock	Non-Keyed
		Non-Lacquered Brass	9208340	9208345
		Oil Rubbed Bronze	9208341	9208346
		Satin Black	9208337	9208342
		Satin Brass	9208339	9208344
		Satin Nickel	9208338	9208343

Note:		
Baldwin escutcheon plates are sold as pairs bo	th interior and exterior.	
	Finish	Part No.
	Non-Lacquered Brass	9208350
	Oil Rubbed Bronze	9208351
	Satin Black	9208347
	Satin Brass	9208349
	Satin Nickel	9208348

Screw Package - Escutcheon Screw Kits - Baldwin® Ref. No. 4 page 135			
	Note:	Finish	Order No.
	Screw pack contains:(4) Screws, #8-32 UNC	Non-Lacquered Brass	9207265
		Oil Rubbed Bronze	9207264
		Satin Black	9207264
		Satin Brass	9207262
		Satin Nickel	9207263

400 Series Frenchwood® Hinged Doors (1988 to Present) 2 Panel, 3 Panel, and Stationary

25" doors.	
Length	Order No.
4 1/2"	9207268

Yeyed Lock - Baldwin ® Ref. No. 10 page 13	<u>35</u>	
lote: aldwin can only be keyed alike to Baldwin locks	S.	
	Finish	Order No.
	Non-Lacquered Brass	9207266
	Oil Rubbed Bronze	9207266
	Satin Black	9207266
	Satin Brass	9207266
	Satin Nickel	9207267



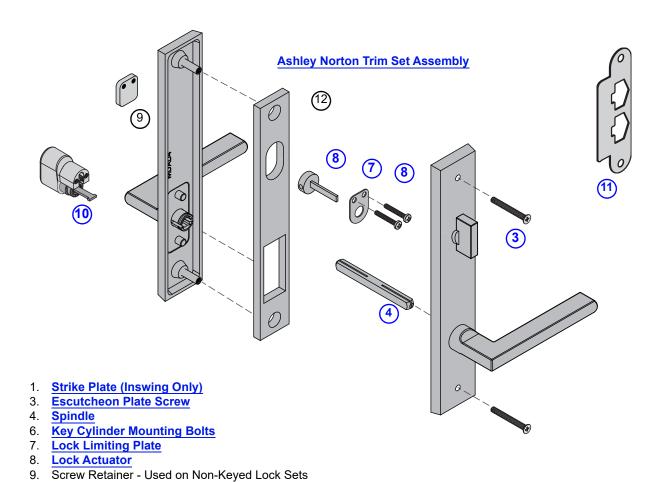
Designer Hardware - Ashley Norton

Ashley Norton Desinger Hardware - Active

Note:

See Accessory Guide 9208751. .

Escutcheon plate routed for keyed lock but does not include keyed lock. Keyed lock sold separately.



Hinged Patio Door Hardware - Single Active Trim Set

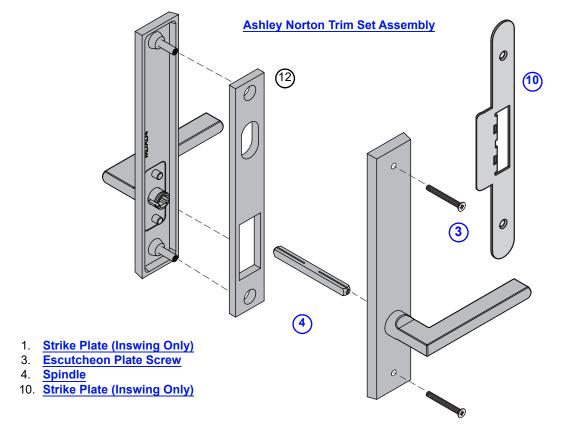
10. Keyed Lock - Used on Keyed Lock Sets

12. Escutcheon Gasket (Same on Active and Passive)

11. Strike Plate (Inswing Only)

Ashley Norton Hardware - Passive

Note: Additional parts with Double Hardware Set



Hinged Patio Door Hardware - Double Passive Trim Set

Complete Trim Set - Ashley Norton / Interior and Exterior

Note:

Active and Passive Trim Sets are configured to order.

Handle with Screws - Ashley Norton page 140

Note:

Handles and escutcheon plate are permanently attached to together. Parts are only available in the complete trim set.

Plate, Escutcheon Active and Passive - Ashley Norton page 140

Note:

Escutcheon plate and handles are permanently attached to together. Parts only available in the complete trim set.



Screw Package - Escutcheon Screw Kits / Ashley Norton Ref. No. 3 page 140

Note:

Ashley Norton screw pack contains:

- (4) Screws, #8-32 UNC X 2.75"
- (4) Screws, #8-32 UNC X 2.25"

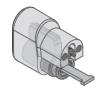


Finish	Order No.
Dark Bronze	9207255
Dark Oil Rubbed	9207255
Flat Black	9207255
Matte Black	9207255
Natural Bronze	9207252
Polished Chrome	9207253
Polished Nickel	9207254
Satin Nickel	9207251
White Bronze	9207251
White Medium	9207256

Keyed Lock - Ashley Norton Ref. No. 3 page 140

Note:

Ashley Norton can only be keyed alike to Ashley Norton locks.



Finish	Order No.
Dark Bronze	9207257
Dark Oil Rubbed	9207257
Flat Black	9207257
Matte Black	9207257
Natural Bronze	9207258
Polished Chrome	9207259
Polished Nickel	9207259
Satin Nickel	9207259
White Bronze	9207259
White Medium	9207259

Order No.

9207260

Replacement Parts Kit / Ashley Norton (For "standard" 1 3/4" door)

Ref. No. 4, 6, 7 and 8 page 140



Note: Ashley style hardware uses uniqu	e spindle and available in the par
kit.	

Kit Includes:

- (1) Spindle 95 MM
- (1) Lock Actuator
- (1) Allen Wrench
- (4) Screws M4 x 8mm Knurl Cup Pt
- (2) Screws M4 X .8-30mm PH W/19 Fill Hd Mach Zinc
- (1) Limiting Plate Thick
- (1) Limiting Plate Thin

400 Series Frenchwood® Hinged Doors (1988 to Present) 2 Panel, 3 Panel, and Stationary

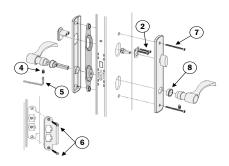
Hardware Screw Pack / Ashley Norton (for "standard" 1 3/4" door)		
Kit Includes:	Order No.	
(1) Spindle 95 MM	9207260	
(1) Lock Actuator	0201200	
(1) Allen Wrench		
(4) Screws M4 x 8mm Knurl Cup Pt		
(2) Screws M4 X .8-30mm PH W/19 Fill Hd Mach Zinc		
(1) Limiting Plate Thick		
(1) Limiting Plate Thin		

Hardware Screw Pack / Ashley Norton - 2 1/4" thick panel		
	Kit Includes:	Order No.
	(1) Spindle 108 mm (1) Lock Actuator 28mm	9207261



Andersen® Shared Trim Set Parts

Screw Package - Trim Set / Andersen Hardware (2009 to Present)





Ref. No.	Andersen Package Includes
6	2 - screw, #10 - 13 x 1" PH FL undercut wood
7	4 - screw, #8 - 32 UNC x 2 PH oval head mach
2	2 - screw, M5 x .8 - 35mm PH w/#10 fill HD mach zinc
8	4 - bushing, trim adaptor
4	4 - screw, 1/4 - 20 UNC SS knurled cup point set
5	1 - 1/8 allen wrench

Note:

- Chrome used for Brushed Chrome and Polished Chrome finishes.
- •To receive a white bushing order a Satin Nickel trim set screw pack.
- To receive a black bushing order an Oil Rubbed Bronze trim set screw pack.
- Albany style introduced in 2009.

Finish	Andersen
Antique Brass	2579757
Black (Albany)9	9019320
Bright Brass	2579756
Chrome	N/A
Distressed Bronze	2579760
Distressed Nickel	2573819
Gold Dust (Albany)	N/A
Oil Rubbed Bronze	2579760
Satin Nickel	2579390
Stone (Albany)	9056230
White (Albany)	9056231

Bushing

Note

Tribeca® handles manufactured prior to November 2020 have unique bushing page 105.

White and black bushings available as part of the trim set screw package <u>page 144</u>. White to use Bright Chrome trim set screw pack and black to use Oil Rubbed Bronze trim set screw pack.

Replace the old style gold bushing used prior to 1999 with clear bushing page 105.



Color	Order No.
White	N/A
Black	N/A

Set Screw Package w/w	vrench - Handle		
	Andersen Package Includes:	Baldwin	Andersen
	4 - 1/4-20 UNC knurled cup point set screws	9207269	2579829
	1 - 1/8 Allen wrench	3207203	2010020
	Baldwin Includes:		
25 000	1 - M5 X 8MM knurl cup point set screw		
	Note:		
	Replacement set screw finish may not match original.page 144		
	Set Screw Package is included in trim set hardware pack page 144.		

Lock Actu	uator	
Note: See Lock	Actuator Replacement Video	
		Order No.
		2579542

Lock Limiting Plate		
		Order No.
		2579540

Key Cylinder Mounting Bolt			
	Description	Order No.	
	Qty 2 - M5 x .8-35mm, PH with #10 fill HD, mach, zinc Note:	2579824	
	Key cylinder mounting bolt is included in trim set hardware pack <u>page 144</u> .		

Spindle				
	Note:	Length	Order No.	
	The standard spindle is 3 3/4.	3 ³ / ₄	2579830	
	The 4 3/4" spindle is used with one <u>handle extender</u> . The 5 3/4" spindle is used with two <u>handle extenders</u> .	4 ³ / ₄	2579831	
		5 3/ ₄	2579832	

Gasket - Trim Set / Other Hardware Styles (1999 to Present)		
		Order No.
	Note: Use for all trim set styles except Tribeca® page 104.	2962512



Strike Plate Cover		
Note: Strike plate cover does not come with screws. FSB stainless steel hardware uses satin nickel finish. FSB black hardware uses oil rubbed bronze finish. Satin Brass introduced in September 2023.	Receiver	Receiver
Finish	Single AS/SA	Double AP/PA
Stone (Tribeca®)	2579857	2579858
White (Tribeca®)	2579844	2579845
Antique Brass	2579579	2579608
Bright Brass	2579615	2579616
Satin Brass	9206888	9206889
Polished Chrome	2579583	2579584
Brushed Chrome	2579958	2579960
Satin Nickel	2579451	2579456
Oil Rubbed Bronze/Distressed Bronze	2579957	2579959
Distressed Nickel	2573824	2573825
Gold Dust	N/A	N/A
Black	9007629	9007631

Strike Plate Screw		
	Description	Order No.
(* Dillipolities	Qty 2 - 10 -13 x 1 PH FL TYP AB	N/A
(* Difference	Note:	
	Strike plate cover does not come with screws. See trim set screw package <u>page 144</u> .	

Handle Extender - 1" (1999 to Present) See spindle options. See Installation Video. Note: **Finish** Order No. Handle extenders are made for handles 1999 to Stone 2579851 present. White 2579838 Antique Brass 2579820 Vintage handle extenders are no longer available **Bright Brass** 2579821 see page 149 Polished Chrome 2579819 **Brushed Chrome** 2579908 Satin Nickel 2579440 Oil Rubbed Bronze 2579907 Distressed Bronze 2573787 Distressed Nickel 2573788 Gold Dust N/A Black 9007633

Andersen® Shared Key Lock Parts

Keyed Lock - Andersen®

Note:

See <u>Accessory Guide 0005155</u>. Parts included: lock spacer, tail piece seal, spacer gasket, seal, key cylinder, housing, and key. Keyed alike assembly only available in quantities of two or more. FSB® stainless steel finish hardware uses satin nickel finish.



Tribeca®



All Other Andersen® Styles

Finish	Keyed Assembly	Keyed Alike Assembly
Stone (Tribeca®)	2579722	9056143
Stone (Albany)	9007621	9056142
White (Tribeca®)	2579721	9056145
White (Albany)	9007620	9056144
Antique Brass	2579519	9056133
Bright Brass	2579499	9056135
Polished Chrome	2579596	9056140
Brushed Chrome	2579753	9056136
Satin Nickel/FSB®	2579457	9056141
Oil Rubbed Bronze/	2579752	9056139
Distressed Bronze	2579752	9056139
Distressed Nickel	2573827	9056137
Gold Dust	N/A	9056138
Black (Albany	9007623	9056134
Black (Tribeca®)	9184683	9184692



No Lock Cylinder with Keys No Lock Bri Th sel Bright Brass Chrome

Note:

Lock cylinders are available in three finishes: Bright Brass, Chrome and Oil Rubbed Bronze. The table to the right shows the recommended selection for each trim set finish.

Finish	Order No.
rinisn	Order No.
Stone (Tribeca®)	2579641
Stone (Albany)	2579641
White (Tribeca®)	2579641
White (Albany)	2579641
Antique Brass	2579637
Bright Brass	2579637
Polished Chrome	2579641
Brushed Chrome	2579641
Satin Nickel	2579641
Oil Rubbed Bronze	2579389
Distressed Bronze	2579389
Distressed Nickel	2579641
Gold Dust	2579641
Black	2579389

Lock Set Dummy Cylinder





Tribeca®



All Other Andersen® Styles

Note

Old style and current vintage cylinders are interchangeable.

* 060 Antique Brass finish was offered from 1/99 to 7/99. The finish is commonly referred to as "chocolate brown."

Finish	Order No.
Stone (Tribeca®)	2579860
Stone (Albany)	9056226
White (Tribeca®)	2579847
White (Albany)	2579847
Antique Brass	2579581
Bright Brass	2579621
Polished Chrome	2579582
Brushed Chrome	N/A
Satin Nickel	2579438
Oil Rubbed Bronze	2579963
Distressed Bronze	2573781
Distressed Nickel	2573782
Gold Dust	N/A
Black	9056229

Blank Key - Reachout Lock



Note:		
Six pin	key	blank

Order No. 2573561

Hardware

Andersen® Vintage Trim Set Hardware

Trim Set Gasket (1988 to 1999)		
Note: Current Metro™ gasket is Tribeca® on page 104. Current Estate™ gasket is on page 145.		
	Metro™	Estate™
	2962513	2962512

Handle Extender (1988 to 1999)			
├── ⁵¹ / ₆₄ ──	Note:	Finish	Order No.
764	Use the following for replacement:	Antique Brass	N/A
	Current vintage interior handle in the desired finish (see handles in Hardware Collections starting on page 102.	Bright Brass	
45/64	2. Current vintage handle extender in the desired finish see page 147. 3. Current vintage nylon bushings Tribeca® see page 105.	Polished Chrome	



Lock Mechanisms

Note:

Lock mechanisms for custom sized doors are made to order. Product ID label is located on top edge of operating panel.

See Service Guide 0005233. See Service Guide 0005204 to change handing. See Latch Handing Video.

To order, state:

- 1. Description of part (Lock Mechanism, Active or Passive)
- 2. Quantity
- 3. Product ID

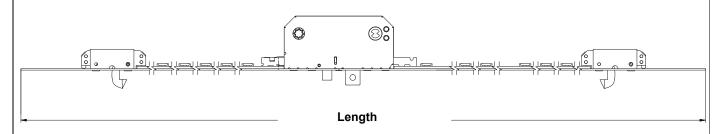
Lock Mechanism - 3 Point / Stainless Steel / Active (March 2003 to Present)

Note:

Stainless steel active lock mechanism replaces all previous vintage active lock mechanisms. If **existing** lock has a label the graphics and text will be black.

See Service Guide 0005233. See Service Guide 0005204 to change handing. See Latch Handing Video.

*"Custom" length (68 1/2, 69 1/2, 69 3/4 and 610) part numbers introduced in February 2022.



Label Graphic:



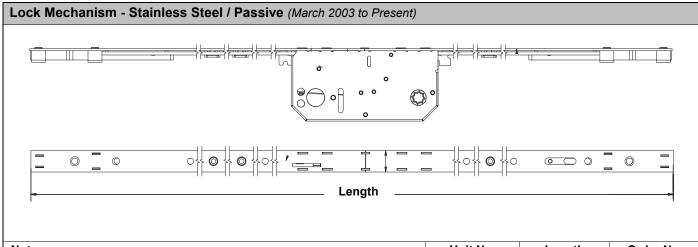
Unit No.	Length	Order No.
FWH68	76 ²⁷ / ₆₄	2579771
*FWH68 1/ ₂	76 ¹⁵ / ₁₆	9192841
*FWH69 1/ ₂	77 ¹⁵ / ₁₆	9192840
*FWH69 3/ ₄	78 ¹¹ / ₆₄	9192842
*FWH610	78 ¹³ / ₃₂	9192839
FWH611	79 ¹⁹ / ₆₄	2579772
FWH76	86 ²⁷ / ₆₄	2578189
FWH80	92 ²⁷ / ₆₄	2579773

Lock Mechanism Screw - Stainless Steel			
	Description	Order No.	
mmmmmmmm	8-15 x 1 1/2" TYPE 17	2579418	
ν 	Note: 68 and 611 doors use 13 screws; 80 doors use 14 screws.		

400 Series Frenchwood® Hinged Doors (1988 to Present)

2 Panel, 3 Panel, and Stationary

Hardware



Note:

Replace a stainless steel passive lock with a stainless steel passive replacement lock.

Zinc dichromate lock no longer available; use stainless steel lock kit <u>page</u> 151 as replacement

*"Custom" length (69 1/2, 69 3/4 and 610) part numbers introduced in February 2022. See Service Guide 0005233

Unit No.	Length	Order No.
FWH68	76 ⁷ / ₁₆	2579777
*FWH69 1/ ₂	77 ¹⁵ / ₁₆	9192837
*FWH69 ³ / ₄	78 ³ / ₁₆	9192838
*FWH610	78 ⁷ / ₁₆	9192836
FWH611	79 ¹¹ / ₃₂	2579778
FWH76	86 ⁷ / ₁₆	2578191
FWH80	92 ⁷ / ₁₆	2579779

Lock Mechanism Screw - Stainless Steel		
	Description	Order No.
mmmmmmm	8-18 x 2" TYPE AB	2579415
	Note: 68 and 611 doors use 13 screws; 80 doors use 14 screws.	,

Lock Mechanism - Replacement Kit / Passive			
Note:	Unit No.	Туре	Order No.
The zinc dichromate (gold finish appearance) passive lock is no longer	FWH68	AP/PA	2573469
available. Upgrade with lock mechanism replacement kit.	FWH611	AP/PA	2573470
The kit requires Service Guide 0005516.	FWH80	AP/PA	2573471
Kit Includes:			
(1) Service Guide			
(1) Stainless steel passive lock mechanism			
(2) Hook bolt receiver			
(2) Flush bolt receiver			
(1) Latch receiver blocker			



Service Lock Mechanisms

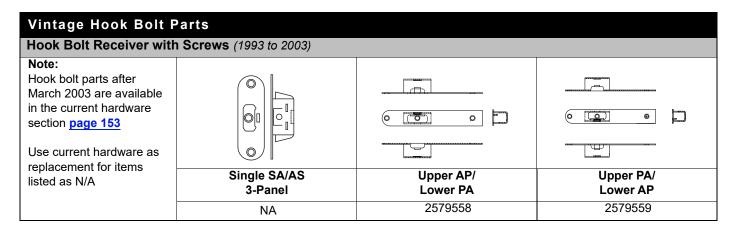
Lock Mechanism - 3-p	oint Tapered (March 2003 to Present	<i>t</i>)		
Note:				
Can also be used on vinta	ges prior to March 2003.			
		Unit No.	Left	Right
		FWH68	2578193	2578192
		FWH611	2578195	2578194
		FWH76	2578198	2578199
9		FWH80	2578197	2578196

Lock Mechanism Screw - Zinc Dichromate		
	Description	Order No.
	#8 - 18 x 2 type AB - stainless steel	2540742

Vintage Lock Mechanisms			
Lock Mechanism - Passive / Zinc Dichromate (1993 to March 2003	3)		
Note:	Unit No.	Туре	Order No.
The zinc dichromate (gold finish appearance) passive lock is no longer	FWH68	AP/PA	N/A
available. Replace with stainless steel lock kit.	FWH611	AP/PA	N/A
68 AP/PA 2573469 611 AP/PA 2573470 80 AP/PA 2573471	FWH80	AP/PA	N/A
The kit requires Service Guide 0005516.			

Hook Bolt Parts	
Hook Bolt Receiver with Screws / Single / SA/AS / 3-Panel (Ma	arch 2003 to Present)
Note: Hook bolt parts prior to March 2003 are available in the service only secti	ion page 154 .
	Single SA/AS 3-Panel
	2579784
Hook Bolt Receiver / AP (March 2003 to Present)	
Note: See fasteners page 49.	
	AP/PA
	2579764
Hook Bolt Blocker (March 2003 to Present)	
Note:	
Use with stainless steel lock mechanism.	
	Order No.
	2579780



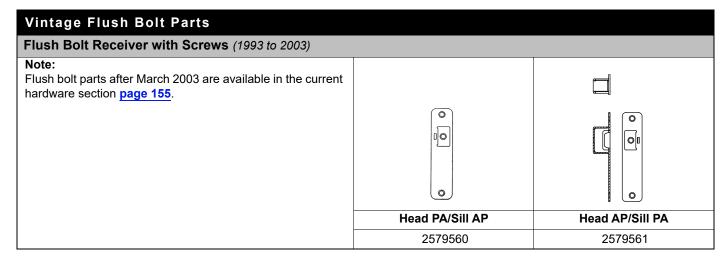


Screw - Hook Bolt Receiver / AP/PA		
	Description	Order No.
	10-12 x 3 1/2 TYP A	3621460

Receiver Spring (1988 to 1990)		
		Order No.
		2579530

Flush Bolt Parts			
Flush Bolt Receiver (December 2016 to Present)			
	Note: Use with stainless steel lock mechanism. Current vintage shown replaces 2003-2016 vintages. Flush bolt parts prior to March 2003 are available in the service only section page 156	Head/Sill 9159420	
Flush Bolt Screw (March 2003 to Present)			
	Note:	Order No.	
	Use with stainless steel lock mechanism. #10-12 x 3" Type 17	3621330	
Sill Liner (2007 to Present)		
	Note:	Order No.	
	Part is clear in appearance.	9000575	





Flush Bolt Receiver with Screws (1990 to 1993)		
Note; Used with manually activated head and foot bolt.		
	Head PA/Sill AP	Head AP/Sill PA
	N/A	N/A

Flush Mount Bolt (1990 to 1993)			
	Note;	AP/PA.	
	Used with manually activated head and foot bolt. Located on the passive panel.	2579564	

Latch Bolt Parts		
Latch Bolt Receiver (Ma	rch 1990 to Present)	
	Note: Replaces all previous vintage latch receivers.	Single SA/AS 3-Panel
	Used on patio doors without a passive panel: AL, AR, SAR, SAL, SASL, and SASR.	2579577
Latch Bolt Receiver (Ma	rch 2003 to Present)	
	Note: Replaces all previous vintage AP/PA latch receivers. Use 2003 to present on patio doors with a passive panel: PALR, APLR.	AP/PA With Blocker
		2579781
Latch Blocker (March 200	03 to Present)	
	Note:	Order No.
legs-sandusenwh dows-tom	Use 2003 to present on patio doors with stainless steel lock mechanism. Used on AP/PA latch bolt receiver. See Blocker Adjustment Video.	2579401
	Previous vintage blockers are available in the service only section page 158	



Vintage Latch Bolt Parts			
Blocker - Housing (1993 to 2003)			
	Note:	Order No.	
	Plastic Insert blocker does not ship with blocker housing.	2579555	
	Latch Blockers after March 2003 are available in the current hardware section page 157.		
Blocker - Plastic Insert (1993 to 2003)			
_		Black Plastic	
		2579539	

	Note:	Order No.
2 1/8"	This was a one piece latch receiver with the strike plate cover as one assembly. Use current vintage latch bolt receiver page 157 and strike plate cover for replacement page 146. Receiver on the right came in Right/Left handing and Antique Brass/Bright Brass finishes.	N/A

Latch Bolt with Blocker AP/PA (1988 to 1990)		
	Note:	Order No.
0	Use current vintage latch bolt receiver page 157.	N/A
	Part number listed under AW logo, 2579563.	

400 Series Frenchwood® Hinged Doors (1988 to Present)

2 Panel, 3 Panel, and Stationary

Hardware

Hinge Parts

Hinge Kits (November 2005 to Present)

Note:

A new adjustable hinge for Frenchwood® Hinged Doors was phased into production starting in 11/2005 with the white-finished hinge for interior white doors. Additional finishes were added 2/2006. Brassy Gold finish standard on doors manufactured from 11/2005 to 9/2010. Gold Dust finish standard on doors manufactured 10/2010 to present. Hinges used prior to 11/2005 located in Service Replacement section, page 161

The new hinge can be identified by the name "Andersen" spelled out on the hinge leaf. The old hinge has an Andersen triangle logo. All doors manufactured after 4/2005 have a modified panel rout to accept the new hinge. Three and four pack hinge kits include a template for modifying the rout on doors manufactured prior to 4/2005. The new hinges and the old hinges are not interchangeable. When replacing an old hinge with a new, all hinges must be replaced.

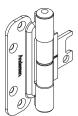
See Hinge Adjustment Video. See Hinge Replacement Video.

68 and 611 height doors use three hinges. 80 height uses four hinges.

Hinge Kit with Screws - Single Hinge Pack

Kit Includes:

Hinge (leaf and hinge receiver) installation screws, and <u>Service Guide 0005413</u>. Current Antique Brass finish may not match previous vintages of Antique Brass. If using Brassy Gold hinge to replace Brassy Gold hinges used prior to 11/2005 all hinges must be replaced and hinge route template and <u>Service Guide 0005420</u> may be needed.







Color	Left	Right
White	2578972	2578944
Brassy Gold/Zinc	2578971	2578943
Antique Brass	2578974	2578946
Bright Brass	2578973	2578945
Polished Chrome	2578976	2578948
Brushed Chrome	2578977	2578949
Satin Nickel	2578978	2578950
Oil Rubbed Bronze	2578975	2578947
Distressed Bronze	2578979	2578951
Distressed Nickel	2578980	2578952
Gold Dust	9007598	9007595
Black	9007599	9007596

Hinge Route Template (November 2005 to Present)		
	Order No.	
	2579167	



Hinge Kit with Screws - 3 Hinge Pack / 68 & 611 Heights

Kit Includes:

3 hinges, hinge receivers, rout template, installation screws and guides. See single hinge for items N/A.



Color	Left	Right
White	N/A	N/A
Antique Brass	N/A	N/A
Bright Brass	N/A	N/A
Polished Chrome	N/A	N/A
Brushed Chrome	N/A	N/A
Satin Nickel	N/A	N/A
Oil Rubbed Bronze	N/A	N/A
Distressed Bronze	N/A	N/A
Distressed Nickel	N/A	N/A

Hinge Kit with Screws - 4 Hinge Pack / 80 Height

Kit Includes:

4 hinges, hinge receivers, rout template, installation screws and guides. See single hinge for items N/A.



Color	Left	Right
White	N/A	N/A
Antique Brass	N/A	N/A
Bright Brass	N/A	N/A
Polished Chrome	N/A	N/A
Brushed Chrome	N/A	N/A
Satin Nickel	N/A	N/A
Oil Rubbed Bronze	N/A	N/A
Distressed Bronze	N/A	N/A
Distressed Nickel	N/A	N/A

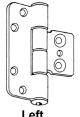
400 Series Frenchwood® Hinged Doors (1988 to Present)

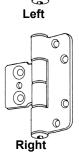
2 Panel, 3 Panel, and Stationary

Hardware

Vintage Hinge Parts (Prior to November 2005)

Leaf Hinge





Note:

If N/A, replace with current leaf hinge and receiver listed in hardware section, page 159. All hinges on the panel/frame must be replaced if replacing with current.

Finish	Left	Right	Replace- ment
Stone	N/A	N/A	See Note
White	N/A	N/A	See Note
Sandtone	N/A	2579868	See Note
Brassy Gold (Standard Finish)	N/A	N/A	See Note
Bright Brass	N/A	N/A	See Note
Polished Chrome	N/A	N/A	See Note
Brushed Chrome	N/A	N/A	See Note
Satin Nickel	N/A	N/A	See Note
Oil Rubbed Bronze	N/A	N/A	See Note

Hinge Screw Package

Note:

If N/A, current leaf hinge and receiver can be used, hardware section, <u>page 159</u>. All hinges on the panel/frame must be replaced if replacing with current.

Finish	Order No.	Replace- ment
Bright Brass	2579978	-
Polished Chrome	2579980	-
Brushed Chrome	N/A	-
Oil Rubbed Bronze	N/A	See Note

Hinge Receiver - 1 Piece with Lateral Adjustment Screws / Right Hand/Left Hand



Note:

If N/A, replace with current leaf hinge and receiver listed in hardware section. page 159 All hinges on the panel/frame must be replaced if switching to current.

Stone hinges are not available in the current style, gold dust is the suggested replacement.

Finish	Order No.
Stone	N/A
White	2579869
Sandtone	N/A
Brassy Gold (Standard Finish)	N/A
Bright Brass	N/A
Polished Chrome	2579663
Satin Nickel	N/A
Oil Rubbed Bronze	N/A



Hinge Fixing Screw					
	Description	Finish	sh Order		
	1/4 x 28 x.625 flat head hex socket machine	White	257	2579990	
_	screw	Terratone	N	N/A	
(1)		Brassy Gold (standard finish)	257	2579536 2579982	
		Bright Brass	257		
		Polished Chrome	2579984		
		Brushed Chrome	257	9983	
		Satin Nickel	atin Nickel 2579	9407	
	Oil Rubbed Bronze 2		257	9981	
Caps for Vertical Adjuster Hinge Screw					
		Finish Lower		Upper	
		Brassy Gold (standard finish)	2579525	2579528	

Screw Packages - Hinge	e Kit			
Note: Oil Rubbed Bronze and Dis	tressed Bronze hinge finishes use B	lack screw package finish.		
#10 x 1* Screw	Single Hinge Kit Screws for one hinge and receiver	3-Hinge Pack 68 or 611 units	4-Hinge Pack 80 units	
#10 x 1-3/4' Screw #10 x 3' Screw	Kit Includes: (2) #10-12 x 1 Typ 17 FL HD (2) #10-12 x 3 Typ 17 FL HD (4) #10-12 x 1- 3/4 Typ 17 FLHD	Kit Includes: (6) #10 -12 x 1 TYP 17 FL HD (6) #10 -12 x 3 TYP 17 FL HD (12) #10-12 x 1- 3/4 TYP 17 FLHD	Kit Includes: (8) #10 - 12 x 1 TYP 17 FL HD (8) #10 - 12 x 3 TYP 17 FL HD (16) #10-12 x 1- 3/4 TYP 17 FLHD	
Color	Order No.	Order No.	Order No.	
White	2579770	9013232	9013236	
Brassy Gold/Zinc	2579975	9013233	9013237	
Antique Brass	2579976	2579175	2579180	
Bright Brass	2579978	2579174	2579179	
Polished Chrome	2579980	2579176	2579181	
Brushed Chrome	2579979	2579176	2579181	
Satin Nickel	2579979	2579176	2579181	
Oil Rubbed Bronze	N/A	N/A	N/A	
Distressed Bronze	N/A	N/A	N/A	
Distressed Nickel	2579979	2579176	2579181	
Gold Dust	9019323	9013235	9013239	
Black	9019324	9013234	9013238	



Installation Kits

Note:

Single Active Panel kit to be used with units that have one active panel.

Installation Kit with Screws

Kit Includes:	Single Stationary
(1) Installation Guide 0004234	Panel
(9) 3" x #10 Installation Screws	2571686

Hinge Installation Kit with Screws



Kit Includes: 4 - 1" x #10 Stainless Steel Screws	Single Active Panel
1 - Allen Wrench	2579543
1 - <u>Service Guide 0005413</u>	2010010
1 - Installation Guide 0004234	
1 - Temporary Lock Handle	
8 - 3" x #10 White Head Installation Screws	
11 - 3" x #10 Brass Head Installation Screws	

Installation Kit with Screws



Kit Includes:	2 Panel A/P
4 - 1" x #10 Stainless Steel Screws	2571785
1 - Allen Wrench	2011100
1 - Service Guide 0005413	
1 - Installation Guide 0004234	
1 - Temporary Lock Handle	
6 - 3" x #10 Installation Screws	
16 - 3" x #10 White Head Installation Screws	

Installation Kit - Door 72 x 83

Note:

Used for rectangular openings up to 72" x 83". See Installation Guide 9080775.

16 - 3" x #10 Brass Head Installation Screws



Kit Includes:	Product Lines	Order No.
(1) Backer Rod - 20 ft.	Multiple	9080774
(64) Shims	Manapie	0000111
(54) Fasteners - 1 1/2" Roofing nails		
(1) Flexible Sill Flashing Tape - 7 ft.		
(1) Insulating Foam - 12 oz. can		
(3) Sealant - 10.1 oz. tube		
Installation Guide		

400 Series Frenchwood® Hinged Doors (1988 to Present)

2 Panel, 3 Panel, and Stationary

Hardware

Andersen® Miscellaneous Hardware Parts

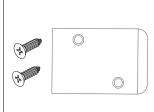
Extension Jamb Strike Extender with Screws

Note

Numbers in red have been discontinued. 7 9/16" size is for service replacement only on Tribeca® trim sets. Current Antique Brass finish may not match previous vintages of Antique Brass.

Kit Includes:

Strike plate extension and screws, 8 -18 x 5/8 panhead.



	5 1/4" Wall	6 ⁹ / ₁₆ "Wall	7 ¹ / ₈ " Wall	7 ⁹ / ₁₆ " Wall
Finish	1 ³ / ₃₂ "	2 ¹³ / ₃₂ "	2 ³¹ / ₃₂ "	3 ¹³ / ₃₂ "
Stone	2579928	2579933	2579938	N/A
White	2579927	2579932	2579937	2579416
Antique Brass	2579686	2579688	2579676	2579690
Bright Brass	2579552	2579554	2579675	2579556
Polished Chrome	2579691	2579692	2579677	N/A
Brushed Chrome	2579926	2579931	N/A	N/A
Satin Nickel	2579452	2579453	2579454	N/A
Oil Rubbed Bronze/ Distressed Bronze	2579925	2579930	2579935	N/A
Distressed Nickel	2573831	2573832	2573833	N/A
Gold Dust	9007634	9007636	9007638	N/A
Black	9007635	9007637	9007639	N/A



Screws - Extension Jamb Strike Extender				
	Description	Finish	Order No.	
	2 -18 x 5/8 PH FL TYP AB	Stone	2578303	
		White	2578299	
		Antique Brass	2578296	
		Bright Brass	2578297	
S DOMINIO		Polished Chrome/ Brushed Chrome/ Satin Nickel	2578295	
		Oil Rubbed Bronze/ Distressed Bronze	2578298	
		Distressed Nickel	2578305	
		Gold Dust	N/A	
		Black	N/A	



Door Stop				
	Note:	Finish	Order No.	
	Current Antique Brass finish may not match previous vintages of Antique Brass.	Stone	2579458	
		White	2579687	
		Antique Brass	2577520	
		Bright Brass	2579501	
parts and seen windows, com		Polished Chrome	2577529	
		Brushed Chrome	2579940	
		Satin Nickel	2579445	
		Oil Rubbed Bronze	2579939	
		Distressed Bronze	2573799	
		Distressed Nickel	2573801	
		Gold Dust	9007626	
		Black	9007627	

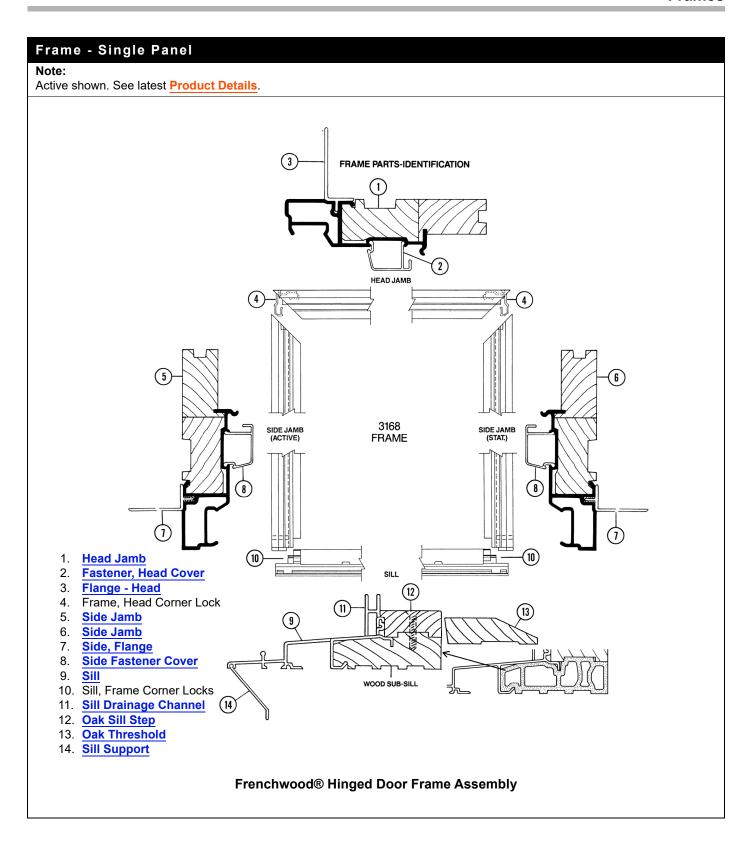
Fasteners		
Note:		

Screw - Insect S	creen Latch to Astragal, Receiver Side Jambs		
	Description	Finish	Order No.
	#8 ROUND HEAD	Stainless Steel	-
Screw - Head an	nd Sill Corner Lock, Head Jamb Sub-Assembly		
	Description	Finish	Order No.
	#7 FLAT HEAD	Stainless Steel	-
Screw - Astraga	I to Sill. Center to Wood		
	Description	Finish	Order No.
	#8 PAN HEAD	Steel	-
Screw - Astraga	I to Head Jamb		
	Description	Finish	Order No.
	#8 FLAT HEAD	Steel	-
Screw - Frame A	Assembly, Stationary Panel Installation		
	Description	Finish	Order No.
	#10 FLAT HEAD	Steel	1973113
Screw - Lock Ha	rdware to Lock Stile		
	Description	Finish	Order No.
	#8 FLAT HEAD	Steel	2579415
Screw - Astraga	I, Side Jambs, Head Jambs and Sills		
	Description	Finish	Order No.
	#10 FLAT HEAD	Steel	-
Screw - Oak Sill	Step to Sill Core		
	Description	Finish	Order No.
	#8 FLAT HEAD	Brass	3621310
Screw - Hardwai	re to Stiles, Astragal to Stationary Panel		
	Description	Finish	Order No.
04011-	#10 FLAT HEAD	Steel	-
Screw - SAS Un	its Hinge, Astragal to Stationary Panel	Einich	Ouder No
	Description #10 FLAT HEAD	Finish Steel	Order No.
	# TO FLAT HEAD	Sieei	_

Screw - SAS Units Insect Screen Bumper to Sill					
	Description	Finish	Order No.		
	#8 FLAT HEAD	Stainless Steel	-		
Screw - SAS Units Inse	ct Screen Bumper to Head Jamb				
	Description	Finish	Order No.		
	#8 FLAT HEAD	Stainless Steel	-		



Screw - AP/PA Astra	agal End Cap		
	Description	Finish	Order No.
	#6 FLAT HEAD	Stainless Steel	-
Screw - AP/PA Astra	agal to Passive Panel		
	Description	Finish	Order No.
	#10 FLAT HEAD	Zinc Dichromate	-
Screw - Operating E	Bottom Rail Filler		
	Description	Finish	Order No.
	#8 FLAT HEAD	Steel	1361962
Screw - Sash Lamin	nate Kit		
	Description	Finish	Order No.
	#8 FLAT HEAD	Steel	-
Screw - Sub-Assem	bly		
	Description	Finish	Order No.
	#10 FLAT HEAD	Steel	-
Screw -			
	Description	Finish	Order No.
	8-18X2 3/8 PH BUGLE HD		2579993
Screw -			
	Description		Order No.
	10-12X2 1/2TYP 17 PH FL STL Z-Y-D		3621230
Screw -			
	Description		Order No.
	10-12X3 1/2TYP A PH SP FL STL Z-Y		3621460





Frames

Note:

Replacement frames are available by description or configured. Product ID label is located on top edge of operating panel.

Guide to door types:

A: Active **S**: Stationary **AP**: Active Passive **PA**: Passive Active **AS**: Active Stationary **SA**: Stationary Active **SS**: Stationary Stationa

Exterior color options:

White, Terratone, Sandtone, Forest Green.

Interior finish options:

Pine, Maple, Oak, Pre-finished white.

To order, state:

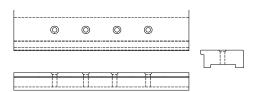
- 1. Description of part (Frame Only)
- 2. Door Type
- 3. Size
- 4. Handing
- 5. Exterior Color
- 6. Interior Finish
- 7. Quantity
- 8. Product ID (from product label, see Service Guide 9051877.)

Sill Components

Sill Step with Screws - Oak

Note

*Use the parts with an asterisk on units with manually activated passive lock mechanisms, offered from 1990 to 1993. End gaskets were added to AP/PA unit sill step in 2/2008 and to the other configurations in mid-2011.



Unit No.	Type	Quantity of Screws Used	Length	Oak	Unit No.	Туре	Quantity of Screws Used	Length	Oak
FWH21	_	3	22 ⁷ / ₁₆	2578618	FWH54	AP/PA	8	61 ⁷ / ₃₂	2578627
FWH27	_	3	28 ³ / ₆₄	2578620	FWH50	AP/PA	8	57 ⁷ / ₃₂	2578629
FWH29	_	4	30 ³ / ₆₄	2578622	FWH50* (1990 to 1993)	AP/PA	8	57 ⁷ / ₃₂	2578626
FWH31	_	4	34 ³ / ₆₄	2578624	FWH60	AP/PA	8	69 ⁷ / ₃₂	2578631
FWH41	AP/PA	6	45 ¹⁵ / ₁₆	2578619	FWH60* (1990 to 1993)	AP/PA	8	69 ⁷ / ₃₂	2578628

Right
9000910

Sill Step Screw		
	Description	Order No.
	#8 x 1 1/2 brass PH FL	2562415

Sill Drainage Channel					
	l	Unit No.	Туре	Dimensions	Gray
ηη	FV	WH21	_	21 ¹⁵ / ₃₂	2578601
	FV	WH27	_	27 ⁵ / ₆₄	2578602
	FV	WH29	-	29 5/64	2578604
	FV	WH31	_	33 ⁵ / ₆₄	2578608
	FV	WH41	AP/PA	44 31/32	2578596
	FV	WH50	AP/PA	56 ¹⁵ / ₆₄	2578597
	FV	WH54	AP/PA	60 ¹⁵ / ₆₄	2578598
	FV	WH60	AP/PA	68 ¹⁵ / ₆₄	2578599



Sill Support with Screws			
Order No.	Gray		
PD30	1997055		
PD40	1997056		
PD50	1997054		
PD60	1997057		
PD80	1997058		
PD90	1997059		
PD100	2573218		
PD120	1997060		
PD160	2573216		

Exterior Sill Extension - Gray					
Note: Includes sill spacer. See	Accessory Guide 0004	1282 .			
	Unit No.	Dimensions	5 1/4" Wall	6 ⁹ / ₁₆ " Wall	7 ⁹ / ₁₆ " Wall
	FWH21/27/29/31	39	2577236	2577336	2577436
	FWH50/60	75	2577238	2577338	2577438
	FWH80/90	111	2577240	2577340	2577440
	FWH106	126	2577235	2577335	2577435

Installation Flanges

Flange - Head							
	Unit No.	Length	Order No	Unit No.	Length	Gray	
	FWH21	27 ¹ / ₃₂	2578301	FWH50	61 ¹³ / ₁₆	2578308	
	FWH27	32 ²¹ / ₃₂	2578302	FWH54	65 ¹³ / ₁₆	2578310	
	FWH29	34 ²¹ / ₃₂	2578304	FWH60	73 ¹³ / ₁₆	2578312	
	FWH31	38 ²¹ / ₃₂	2578306	FWH80	97 ²³ / ₃₂	2578314	
	FWH41	50 9/ ₁₆	2578307	FWH90	109 ²³ / ₃₂	2578318	
Flange - Side (Pair)			<u> </u>				
				Unit No.	Length	Gray	
				FWH68	80 1/4	2550026	
				FWH611	83 ⁵ / ₃₂	2427016	
				FWH76	90 1/4	2577697	
				FWH80	96 1/ ₄	2572536	

Installation Kits **Hinge Installation Kit with Screws** Kit Includes: Single Panel (1) **Service Guide 0005413** 2579543 (9) 3" x #10 Stainless Steel Screws **Installation Kit with Screws / Passive** 2/3 & AP/PA Panel Kit Includes: (4) 1" x #10 Stainless Steel Screws 2571785

(1) Allen Wrench

(1) Service Guide 0005413

(1) Installation Guide 0004234 (1) Temporary Lock Handle

(6) 3" x #10 Installation Screws

(16) 3" x #10 White Head Installation Screws

(16) 3" x #10 Brass Head Installation Screws

Installation Kit - Door 72 x 83

Used for rectangular openings up to 72" x 83". See Installation Guide 9080775.



Kit Includes:	Product Lines	Order No.
(1) Backer Rod - 20 ft.	Multiple	9080774
(64) Shims	Manapic	9000774
(54) Fasteners - 1 1/2" Roofing nails		
(1) Self-Adhering Flashing Tape - 22 ft.		
(1) Flexible Sill Flashing Tape - 7 ft.		
(1) Insulating Foam - 12 oz. can		
(3) Sealant - 10.1 oz. tube		
Installation Guide		

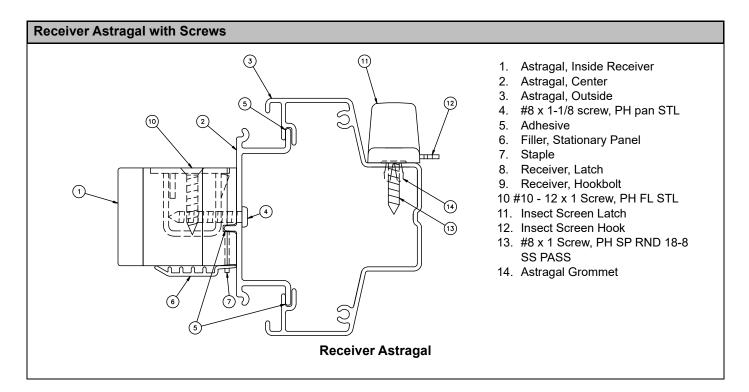


Astragal

Note:

Hinge/receiver astragals are not available as a replacement part and entire frame replacement required if part is needed. Drawing is for reference only. **SAS:** Stationary Active Stationary

Hinge Astragal with Screws 1. Astragal, Inside LSAS 2. Astragal, Center 3. Astragal, Outside 4. #8 x 1-1/8 screw, PH pan STL 5. Adhesive 6. Filler, Stationary Panel 7. Staple 8. Hinge, Leaf 9. Screw Hinge Astragal



Frames

Insect Screen Hea	d Guide										
Insect Screen Head Guide											
	Unit No.	Length	White	Terratone	Sandtone	Forest Green					
	FWH41	N/A	N/A	N/A	N/A	N/A					
	FWH50	57 ¹ / ₁₆	2578708	2668408	0924402	1267612					
	FWH54	61 ¹ / ₁₆	2578710	2668410	0924403	1267613					
l l	FWH60	69 ¹ / ₁₆	2578712	2668412	0924404	1267614					
	FWH80	92 ³¹ / ₃₂	2578714	2668414	0924406	1267615					
	FWH90	104 31/32	2578718	2668418	0924408	1267616					



Fastener Covers

Guide to door types:

A: Active S: Stationary AP: Active Passive PA: Passive Active AS: Active Stationary SA: Stationary Active SS: stationary Stationary Stationary Stationary Stationary Stationary Stationary R: RIght L: Left

Note:

Fastener covers for custom sized doors are made to order. Product ID label is located on top edge of operating panel.

To order, state:

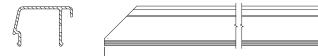
- 1. Description of part (Fastener Covers, Head or Side)
- 2. Type (S/A/AP/PA/SAS)
- 3. Quantity
- 4. Product ID (from product label, see Service Guide 9051877.)

Fastener Cover - Head / Single

Note:

Head fastener covers are mitered on both ends for use with single hinged doors only.

One (1) head fastener cover per door unit.



Unit No.		Length	White	Terratone	Sandtone	Forest Green
FWH21	S/AR/AL	21 ¹¹ / ₁₆	2578503	2668301	0924307	1267572
FWH27	S/A	27 ⁵ / ₁₆	2578528	2668328	0924306	1267573
FWH29	S/A	29 ⁵ / ₁₆	2578530	2668330	0924312	1267576
FWH31	S/AR/AL	33 ⁵ / ₁₆	2578522	2668322	0924318	1267579

Fastener Cover - Head / AP/PA

Note:

Head fastener covers are mitered on both ends for use with AP/PA doors.

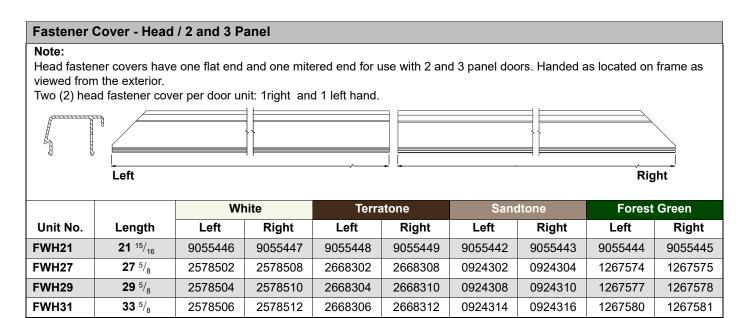
One (1) head fastener cover per door unit.

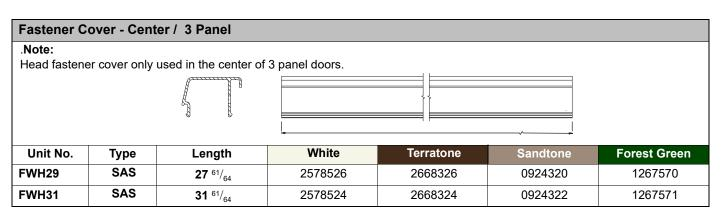
Unit No.		Length	White	Terratone	Sandtone	Forest Green
FWH41	AP/PA	45 ¹ / ₄	2578531	2668303	0924309	1267582
FWH50	AP/PA	56 ¹ / ₂	2578532	2668332	0924324	1267583
FWH54	AP/PA	60 ¹ / ₂	2578533	2668333	0924325	1267584
FWH60	AP/PA	68 ¹ / ₂	2578534	2668334	0924326	1267585

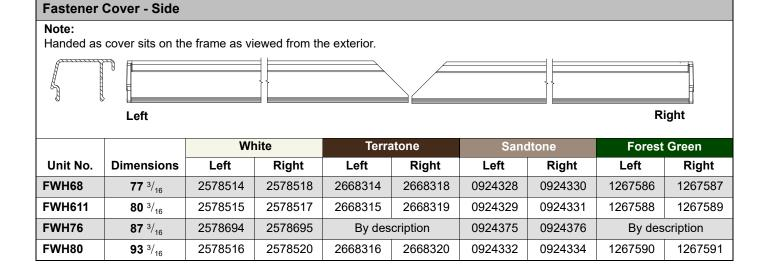
400 Series Frenchwood® Hinged Doors (1988 to Present)

2 Panel, 3 Panel, and Stationary

Frames







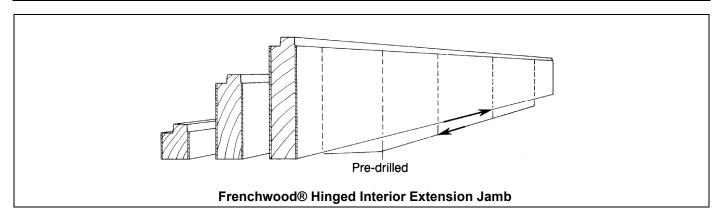


Extension Jambs - Interior

Kit Includes:

1 head jamb, 1 side stationary jamb, and 1 side active jamb.

See Accessory Guide 0004246.



Extension	Jamb Head/S	Sides - In	terior / P	ine					
				5 ¹ / ₄	`Wall	6 ⁹ / ₁₆ " Wall		7 ¹ / ₈ " Wall	
Unit No.	Type	Head	Sides	Left	Right	Left	Right	Left	Right
FWH68	Α	35 ⁷ / ₈	78 ⁹ / ₁₆	257	7202	2577302		2577402	
FWH611	Α	35 ⁷ / ₈	81 7/16	2577203	2577207	2577303	2577307	2577403	2577407
FWH80	Α	35 ⁷ / ₈	94 9/16	2577222	2577224	2577322	2577324	2577422	2577424
FWH31100	Α	35 ⁷ / ₈	120	2577597	2577596	2577613	2577612	2577625	2577624
FWH68	AS/SA	71	78 ⁹ / ₁₆	257	7206	2577306		257	7406
FWH611	SA/AS	71	81 7/16	2577212	2577213	2577312	2577313	2577412	2577413
FWH80	SA/AS	71	94 9/16	2577230	2577228	2577330	2577328	2577430	2577428
FWH60100	Α	71	120	2577637	2577636	2577649	2577648	2577661	2577660
FWH10 ft	SA/AS	120	120	2577561	2577560	2577573	2577572	2577585	2577584
FWH68	SSAL/ASSR	106 ¹⁵ / ₁₆	78 ⁹ / ₁₆	9105690	9105681	9105693	9105684	9105696	9105687
FWH611	SSAL/ASSR	106 ¹⁵ / ₁₆	81 ⁷ / ₁₆	9105691	9105682	9105694	9105685	9105697	9105688
FWH80	SSAL/ASSR	106 ¹⁵ / ₁₆	94 9/16	9105692	9105683	9105695	9105686	9105698	9105689

Extension	Extension Jamb Head/Sides - Interior / Maple												
				5 ¹ / ₄ " Wall		6 ⁹ / ₁₆ " Wall		7 ¹ / ₈ "Wall					
Unit No.	Type	Head	Sides	Left	Right	Left	Right	Left	Right				
FWH68	Α	35 ⁷ / ₈	78 ⁹ / ₁₆	257	2577215		2577381		2577479				
FWH611	Α	35 ⁷ / ₈	81 ⁷ / ₁₆	2577219	2577220	2577386	2577387	2577484	2577485				
FWH80	Α	35 ⁷ / ₈	94 9/16	2577231	2577233	2577393	2577394	2577491	2577492				
FWH31100	Α	35 ⁷ / ₈	120	2577601	2577599	2577619	2577618	2577631	2577630				
FWH68	AS/SA	71	78 ⁹ / ₁₆	2577214		2577382		2577480					
FWH611	SA/AS	71	81 ⁷ / ₁₆	2577221	2577223	2577388	2577389	2577486	2577487				

Frames

Extension	Extension Jamb Head/Sides - Interior / Maple												
				5 1/4" Wall		6 ⁹ / ₁₆ " Wall		7 ¹ / ₈ " Wall					
Unit No.	Type	Head	Sides	Left	Right	Left	Right	Left	Right				
FWH80S	SA/AS	71	94 9/16	2577239	2577237	2577396	2577395	2577494	2577493				
FWH60100	Α	71	120	2577640	2577639	2577655	2577654	2577667	2577666				
FWH10ft	SA/AS	120	120	2577564	2577563	2577579	2577578	2577591	2577590				
FWH68	SSAL/ASSR	106 15/16	78 ⁹ / ₁₆	9105708	9105699	9105711	9105702	9105714	9105705				
FWH611	SSAL/ASSR	106 15/16	81 7/16	9105709	9105700	9105712	9105703	9105715	9105706				
FWH80	SSAL/ASSR	106 15/16	94 9/16	9105710	9105701	9105713	9105704	9105716	9105707				

Extension	Jamb Head/S	Sides - Int	terior / Oa	ak					
				5 1/ ₄	Wall	6 ⁹ / ₁₆ " Wall		7 ¹ / ₈ " Wall	
Unit No.	Type	Head	Sides	Left	Right	Left	Right	Left	Right
FWH68	Α	35 ⁷ / ₈	78 ⁹ / ₁₆	257	7182	257	7362	2577460	
FWH611	Α	35 ⁷ / ₈	81 7/16	2577186	2577187	2577367	2577368	2577465	2577466
FWH80	Α	35 ⁷ / ₈	94 9/16	2577193	2577194	2577374	2577375	2577472	2577473
FWH31100	Α	35 ⁷ / ₈	120	2577607	2577605	2577616	2577615	2577628	2577627
FWH68	AS/SA	71	78 ⁹ / ₁₆	257	7181	2577363		2577461	
FWH611	SA/AS	71	81 7/16	2577188	2577189	2577369	2577370	2577467	2577468
FWH80S	SA/AS	71	94 9/16	2577196	2577195	2577377	2577376	2577475	2577474
FWH60100	Α	71	120	2577643	2577642	2577652	2577651	2577664	2577663
FWH10ft	SA/AS	120	120	2577567	2577566	2577576	2577575	2577588	2577587
FWH68	SSAL/ASSR	106 15/16	78 ⁹ / ₁₆	9105726	9105717	9105729	9105720	9105732	9105723
FWH611	SSAL/ASSR	106 15/16	81 7/16	9105727	9105718	9105730	9105721	9105733	9105724
FWH80	SSAL/ASSR	106 15/16	94 9/16	9105728	9105719	9105731	9105722	9105734	9105725

Extension	Jamb Head/S	Sides - Int	terior / Vi	nyl Wrappe	d White				
				5 1/4	`Wall	6 9/ ₁₆	"Wall	7 1/8" Wall	
Unit No.	Type	Head	Sides	Left	Right	Left	Right	Left	Right
FWH68	Α	35 ⁷ / ₈	78 ⁹ / ₁₆	257	6044	257	6062	2576081	
FWH611	Α	35 ⁷ / ₈	81 7/16	2576048	2576049	2576067	2576068	2576086	2576087
FWH80	Α	35 ⁷ / ₈	94 9/16	2576055	2576056	2576074	2576075	2576093	2576094
FWH31100	Α	35 ⁷ / ₈	120	2577610	2577609	2577622	2577621	2577634	2577633
FWH68	AS/SA	71	78 ⁹ / ₁₆	257	6043	2576063		2576082	
FWH611	SA/AS	71	81 7/16	2576050	2576051	2576069	2576070	2576088	2576089
FWH80	SA/AS	71	94 9/16	2576058	2576057	2576077	2576076	2576096	2576095
FWH60100	Α	71	120	2577646	2577645	2577658	2577657	2577670	2577669
FWH10ft	SA/AS	120	120	2577570	2577569	2577582	2577581	2577594	2577593
FWH68	SSAL/ASSR	106 ¹⁵ / ₁₆	78 ⁹ / ₁₆	9105744	9105735	9105747	9105738	9105750	9105741
FWH611	SSAL/ASSR	106 15/16	81 7/16	9105745	9105736	9105748	9105739	9105751	9105742
FWH80	SSAL/ASSR	106 15/16	94 9/16	9105746	9105737	9105749	9105740	9105752	9105743



Extension	Jamb Head/Si	des - Interi	or / Pine			
Unit No.	Type	Head	Side	5 ¹ / ₄ " Wall	6 ⁹ / ₁₆ " Wall	7 1/8" Wall
FWH68	S	35 ⁷ / ₈	78 ⁹ / ₁₆	2577204	2577304	2577404
FWH611	S	35 ⁷ / ₈	81 ⁷ / ₁₆	2577205	2577305	2577405
FWH80	S	35 ⁷ / ₈	94 9/16	2577226	2577326	2577426
FWH31100	S	35 ⁷ / ₈	120	2577595	2577611	2577623
FWH68	AP/PA/SS	71	78 ⁹ / ₁₆	2577210	2577310	2577410
FWH611	AP/PA/SS	71	81 7/16	2577211	2577311	2577411
FWH80	AP/PA/SS	71	94 9/16	2577234	2577334	2577434
FWH60100	S	71	120	2577635	2577647	2577659
FWH68	SAS/SSS/ ASSL/SSAR	106 15/16	78 ⁹ / ₁₆	2577208	2577308	2577408
FWH611	SAS/SSS/ ASSL/SSAR	106 15/16	81 ⁷ / ₁₆	2577209	2577309	2577409
FWH80	SAS/SSS/ ASSL/SSAR	106 15/16	94 9/16	2577232	2577332	2577432
FWH10ft	SS	120	120	2577559	2577571	2577583

Extension .	Jamb Head/Si	des - Inte	rior / Pai	nted White					
				5 1/4	Wall	6 ⁹ / ₁₆	"Wall	7 ¹ / ₈ " Wall	
Unit No.	Type	Head	Sides	Left	Right	Left	Right	Left	Right
FWH68	Α	35 ⁷ / ₈	78 ⁹ / ₁₆	2572	2356	2572	2462	2572572	
FWH611	Α	35 ⁷ / ₈	81 7/16	2572361	2572380	2572467	2572468	2572577	2572596
FWH80	Α	35 ⁷ / ₈	94 9/16	2572368	2572369	2572474	2572475	2572584	2572585
FWH31100	Α	35 ⁷ / ₈	120	2572376	2572377	2572482	2572483	2572592	2572593
FWH68	AS/SA	71	78 ⁹ / ₁₆	2572	2357	2572463		2572573	
FWH611	SA/AS	71	81 7/16	2572363	2572364	2572469	2572470	2572579	2572580
FWH80	SA/AS	71	94 9/16	2572370	2572371	2572476	2572477	2572586	2572587
FWH60100	Α	71	120	2572379	2572380	2572485	2572486	2572595	2572596
FWH10ft	SA/AS	120	120	2572373	2572374	2572479	2572480	2572589	2572590
FWH68	SSAL/ASSR	106 ¹⁵ / ₁₆	78 ⁹ / ₁₆	9105762	9105753	9105765	9105756	9105768	9105759
FWH611	SSAL/ASSR	106 15/16	81 7/16	9105763	9105754	9105766	9105757	9105769	9105760
FWH80	SSAL/ASSR	106 ¹⁵ / ₁₆	94 9/16	9105764	9105755	9105767	9105758	9105770	9105761

400 Series Frenchwood® Hinged Doors (1988 to Present) 2 Panel, 3 Panel, and Stationary

Frames

Extension .	Extension Jamb Head/Sides - Interior / Maple									
Unit No.	Туре	Head	Sides	5 ¹ / ₄ " Wall	6 ⁹ / ₁₆ " Wall	7 1/8" Wall				
FWH68	S	35 ⁷ / ₈	78 ⁹ / ₁₆	2577197	2577378	2577476				
FWH611	S	35 ⁷ / ₈	81 7/16	2577216	2577383	2577481				
FWH80	S	35 ⁷ / ₈	94 9/16	2577225	2577390	2577488				
FWH31100	S	35 ⁷ / ₈	120	2577598	2577617	2577629				
FWH68	AP/PA/SS	71	78 ⁹ / ₁₆	2577199	2577380	2577478				
FWH611	AP/PA/SS	71	81 7/16	2577218	2577385	2577483				
FWH80	AP/PA/SS	71	94 9/16	2577229	2577392	2577490				
FWH60100	S	71	120	2577638	2577653	2577665				
FWH68	SAS/SSS/ ASSL/SSAR	106 15/16	78 ⁹ / ₁₆	2577198	2577379	2577477				
FWH611	SAS/SSS/ ASSL/SSAR	106 15/16	81 7/16	2577217	2577384	2577482				
FWH80	SAS/SSS/ ASSL/SSAR	106 15/16	94 ⁹ / ₁₆	2577227	2577391	2577489				

Extension .	Extension Jamb Head/Sides - Interior / Oak										
Unit No.	Туре	Head	Sides	5 1/4" Wall	6 9/ ₁₆ " Wall	7 1/8" Wall					
FWH68	S	35 ⁷ / ₈	78 ⁹ / ₁₆	2577178	2577359	2577457					
FWH611	S	35 ⁷ / ₈	81 ⁷ / ₁₆	2577183	2577364	2577462					
FWH80	S	35 ⁷ / ₈	94 ⁹ / ₁₆	2577190	2577371	2577469					
FWH31100	S	35 ⁷ / ₈	120	2577603	2577614	2577626					
FWH68	AP/PA/SS	71	78 ⁹ / ₁₆	2577180	2577361	2577459					
FWH611	AP/PA/SS	71	81 ⁷ / ₁₆	2577185	2577365	2577464					
FWH80	AP/PA/SS	71	94 ⁹ / ₁₆	2577192	2577373	2577471					
FWH60100	S	71	120	2577641	2577650	2577662					
FWH68	SAS/SSS/ ASSL/SSAR	106 ¹⁵ / ₁₆	78 ⁹ / ₁₆	2577179	2577360	2577458					
FWH611	SAS/SSS/ ASSL/SSAR	106 ¹⁵ / ₁₆	81 ⁷ / ₁₆	2577184	2577365	2577463					
FWH80	SAS/SSS/ ASSL/SSAR	106 ¹⁵ / ₁₆	94 ⁹ / ₁₆	2577191	2577372	2577470					
FWH10ft	SS	120	120	2577565	2577574	2577586					



Frames

Extension .	Extension Jamb Head/Sides - Interior / Vinyl Wrapped White									
Unit No.	Туре	Head	Sides	5 1/4" Wall	6 ⁹ / ₁₆ " Wall	7 1/8" Wall				
FWH68	S	35 ⁷ / ₈	78 ⁹ / ₁₆	2576040	2576059	2576078				
FWH611	S	35 ⁷ / ₈	81 7/16	2576045	2576064	2576083				
FWH80	S	35 ⁷ / ₈	94 9/16	2576052	2576071	2576090				
FWH31100	S	35 ⁷ / ₈	120	2577608	2577620	2577632				
FWH68	AP/PA/SS	71	78 ⁹ / ₁₆	2576042	2576061	2576080				
FWH611	AP/PA/SS	71	81 ⁷ / ₁₆	2576047	2576066	2576085				
FWH80	AP/PA/SS	71	94 ⁹ / ₁₆	2576054	2576073	2576092				
FWH60100	S	71	120	2577644	2577656	2577668				
FWH68	SAS/SSS/ ASSL/SSAR	106 ¹⁵ / ₁₆	78 ⁹ / ₁₆	2576041	2576060	2576079				
FWH611	SAS/SSS/ ASSL/SSAR	106 ¹⁵ / ₁₆	81 ⁷ / ₁₆	2576046	2576065	2576084				
FWH80	SAS/SSS/ ASSL/SSAR	106 ¹⁵ / ₁₆	94 9/16	2576053	2576072	2576091				
FWH10ft	SS	120	120	2577568	2577580	2577592				

Extension .	Extension Jamb Head/Sides - Interior / Painted White									
Unit No.	Туре	Head	Sides	5 1/4" Wall	6 9/ ₁₆ " Wall	7 1/8" Wall				
FWH68	S	35 ⁷ / ₈	78 ⁹ / ₁₆	2572353	2572459	2572569				
FWH611	S	35 ⁷ / ₈	81 7/16	2572358	2572464	2572574				
FWH80	S	35 ⁷ / ₈	94 9/16	2572365	2572471	2572581				
FWH31100	S	35 ⁷ / ₈	120	2572375	2572481	2572591				
FWH68	AP/PA/SS	71	78 ⁹ / ₁₆	2572355	2572461	2572571				
FWH611	AP/PA/SS	71	81 7/16	2572360	2572466	2572576				
FWH80	AP/PA/SS	71	94 9/16	2572367	2572473	2572583				
FWH60100	S	71	120	2572378	2572484	2572594				
FWH68	SAS/SSS/ ASSL/SSAR	106 ¹⁵ / ₁₆	78 ⁹ / ₁₆	2572354	2572460	2572570				
FWH611	SAS/SSS/ ASSL/SSAR	106 ¹⁵ / ₁₆	81 7/16	2572359	2572465	2572575				
FWH80	SAS/SSS/ ASSL/SSAR	106 ¹⁵ / ₁₆	94 9/16	2572366	2572472	2572582				
FWH10ft	SS	120	120	2572372	2572478	2572588				

2 Panel, 3 Panel, and Stationary

Frames

Extension Jamb Kits - Exterior

Note

Exterior jamb kit can be used alone or with double hinge insect screen. It cannot be used with double gliding insect screen track. See Accessory Guide 0005208.

Kit Includes:

Head clip, side clips (2), sill extension, corner locks (2), head cover, side covers (2), sill spacer, screw pack, installation rivets and instructions.

Note

Exterior extension jamb kits for custom sized doors are made to order. Product ID label is located on top edge of operating panel.

To order, state:

- 1. Description of part (Exterior Extension Jamb Kit)
- 2. Quantity
- 3. Product ID (from product label, see Service Guide 9051877.)

Extens	Extension Jamb Kit - Exterior / 5 1/4" Wall								
	Unit No.	White	Terratone	Sandtone	Forest Green				
	FWH2168	2577341	2667798	0921289	1267480				
21	FWH21611	2577342	2667799	0921290	1267490				
	FWH2180	2577343	2667801	0921291	1267817				
	FWH2768	2577241	2667841	0921241	1267481				
27	FWH27611	2577289	2667817	0921217	1267491				
	FWH2780	2577265	2667865	0921265	1267501				
	FWH2968	2577242	2667842	0921242	1267482				
29	FWH29611	2577290	2667818	0921218	1267492				
	FWH2980	2577266	2667866	0921266	1267502				
	FWH3168	2577243	2667843	0921243	1267483				
31	FWH31611	2577291	2667819	0921219	1267493				
	FWH3180	2577267	2667867	0921267	1267503				
	FWH4168	2577350	2667802	0921210	1267484				
41	FWH41611	2577351	2667803	0921211	1267494				
	FWH4180	2577352	2667804	0921212	1267504				
	FWH5068	2577244	2667844	0921244	1267485				
50	FWH50611	2577292	2667820	0921220	1267495				
	FWH5080	2577268	2667868	0921268	1267505				
	FWH54611	2577293	2667821	0921221	1267496				
54	FWH5468	2577245	2667845	0921245	1267486				
	FWH5480	2577269	2667869	0921269	1267506				
	FWH6068	2577246	2667846	0921246	1267487				
60	FWH60611	2577294	2667822	0921222	1267497				
	FWH6080	2577270	2667870	0921270	1267507				
	FWH8068	2577247	2667847	0921247	1267488				
80	FWH80611	2577295	2667823	0921223	1267498				
	FWH8080	2577271	2667871	0921271	1267508				
	FWH9068	2577248	2667848	0921248	1267489				
90	FWH90611	2577296	2667824	0921224	1267499				
	FWH9080	2577272	2667872	0921272	1267509				
	FWH 10 ft	2577297	2667795	0921329	1267605				



Frames

Exten	sion Jamb Kit - Exte	erior / 6 9/16" Wall				
	Unit No.	White	Terratone	Sandtone	Forest Green	
	FWH2168	2577344	2667805	0921292	1267510	
21	FWH21611	2577345	2667806	0921293	1267520	
	FWH2180	2577346	2667807	0921294	1267530	
	FWH2768	2577249	2667849	0921249	1267511	
27	FWH27611	2577441	2667825	0921225	1267521	
	FWH2780	2577273	2667873	0921273	1267531	
	FWH2968	2577250	2667850	0921250	1267512	
29	FWH29611	2577442	2667826	0921226	1267522	
	FWH2980	2577274	2667874	0921274	1267532	
	FWH3168	2577251	2667851	0921251	1267513	
31	FWH31611	2577443	2667827	0921227	1267523	
	FWH3180	2577275	2667875	0921275	1267533	
	FWH4168	2577353	2667808	0921213	1267514	
41	FWH41611	2577354	2667809	0921214	1267524	
	FWH4180	2577355	2667810	0921215	1267534	
	FWH5068	2577252	2667852	0921252	1267515	
50	FWH50611	2577444	2667828	0921228	1267525	
	FWH5080	2577276	2667876	0921276	1267535	
	FWH54611	2577445	2667829	0921229	1267526	
54	FWH5468	2577253	2667853	0921253	1267516	
	FWH5480	2577277	2667877	0921277	1267536	
	FWH6068	2577254	2667854	0921254	1267517	
60	FWH60611	2577446	2667830	0921230	1267527	
	FWH6080	2577278	2667878	0921278	1267537	
	FWH8068	2577255	2667855	0921255	1267518	
80	FWH80611	2577447	2667831	0921231	1267528	
	FWH8080	2577279	2667879	0921279	1267538	
	FWH9068	2577256	2667856	0921256	1267519	
90	FWH90611	2577448	2667832	0921232	1267529	
	FWH9080	2577280	2667880	0921280	1267539	
	FWH 10 ft	2577298	2667796	0921330	1267606	

400 Series Frenchwood® Hinged Doors (1988 to Present) 2 Panel, 3 Panel, and Stationary

Frames

	Unit No.	White	Terratone	Sandtone	Forest Green
	FWH2168	2577347	2667811	0921295	1267540
21	FWH2160	2577348	2667812	0921295	1267540
21	FWH2180	2577349	2667813	0921297	1267560
	FWH2768	2577257	2667857	0921257	1267500
27	FWH2760 FWH27611	2577257	2667833	0921237	1267541
4 1	FWH27811			00-1-00	120,001
		2577281	2667881	0921281	1267561
20	FWH2968	2577258	2667858	0921258	1267542
29	FWH29611	2577450	2667834	0921234	1267552
	FWH2980	2577282	2667882	0921282	1267562
24	FWH3168	2577259	2667859	0921259	1267543
31	FWH31611	2577451	2667835	0921235	1267553
	FWH3180	2577283	2667883	0921283	1267563
41	FWH4168	2577356	2667814	0921216	1267544
	FWH41611	2577357	2667815	0921298	1267554
	FWH4180	2577358	2667816	0921299	1267564
	FWH5068	2577260	2667860	0921260	1267545
50	FWH50611	2577452	2667836	0921236	1267555
	FWH5080	2577284	2667884	0921284	1267565
	FWH5468	2577261	2667861	0921261	1267546
54	FWH54611	2577453	2667837	0921237	1267556
	FWH5480	2577285	2667885	0921285	1267566
	FWH6068	2577262	2667862	0921262	1267547
60	FWH60611	2577454	2667838	0921238	1267557
	FWH6080	2577286	2667886	0921286	1267567
	FWH8068	2577263	2667863	0921263	1267548
80	FWH80611	2577455	2667839	0921239	1267558
	FWH8080	2577287	2667887	0921287	1267568
	FWH9068	2577264	2667864	0921264	1267549
90	FWH90611	2577456	2667840	0921240	1267559
	FWH9080	2577288	2667888	0921288	1267569
	FWH 10 ft	2577299	2667797	0921331	1267607

Screw Pack - Exterior Extension Jamb					
Pack Includes:	Part No.				
Screws, gaskets, rivets and corner locks for all 3 widths of exterior extension jambs.	9069019				



Frames

Extension Jamb Covers

Extension Ja	Extension Jamb Cover - Head / 5 1/4" Wall									
Unit No.	White	Terratone	Sandtone	Forest Green						
FWH21	2578796	2668390	0924338	1267437						
FWH27	2578757	2668457	0924447	1267438						
FWH29	2578758	2668458	0924448	1267439						
FWH31	2578759	2668459	0924449	1267440						
FWH41	2578799	2668391	0924407	1267441						
FWH50	2578760	2668460	0924450	1267442						
FWH54	2578761	2668461	0924451	1267443						
FWH60	2578762	2668462	0924452	1267444						

Extension Ja	Extension Jamb Cover - Head / 6 9/16" Wall									
Unit No.	White	Terratone	Sandtone	Forest Green						
FWH21	2578797	2668392	0924339	1267445						
FWH27	2578763	2668463	0924453	1267446						
FWH29	2578764	2668464	0924454	1267447						
FWH31	2578765	2668465	0924455	1267448						
FWH41	2578803	2668393	0924409	1267449						
FWH50	2578766	2668466	0924456	1267450						
FWH54	2578767	2668467	0924457	1267451						
FWH60	2578768	2668468	0924458	1267452						

Extension Ja	Extension Jamb Cover - Head / 7 9/16" Wall									
Unit No.	White	Terratone	Sandtone	Forest Green						
FWH21	2578798	2668394	0924495	1267453						
FWH27	2578769	2668469	0924459	1267454						
FWH29	2578770	2668470	0924460	1267455						
FWH31	2578771	2668471	0924461	1267456						
FWH41	2578805	2668395	0924413	1267457						
FWH50	2578772	2668472	0924462	1267458						
FWH54	2578773	2668473	0924463	1267459						
FWH60	2578774	2668474	0924464	1267460						

Extension Ja	Extension Jamb Covers - Side 5 1/4" Wall										
	White		Terratone		Sandtone		Forest Green				
Unit No.	Left	Right	Left	Right	Left	Right	Left	Right			
FWH68	2578775	2578776	2668475	2668476	0924465	0924466	1267461	1267462			
FWH611	2578787	2578788	2668491	2668492	0924489	0924490	1267463	1267464			
FWH80	2578777	2578778	2668477	2668478	0924467	0924468	1267465	1267466			

2 Panel, 3 Panel, and Stationary

Frames

Extension Jamb Covers - Side 6 9/16" Wall									
	White		Terra	atone	Sandtone		Forest Green		
Unit No.	Left	Right	Left	Right	Left	Right	Left	Right	
FWH68	2578779	2578780	2668479	2668480	0924469	0924470	1267467	1267468	
FWH611	2578789	2578790	2668493	2668494	0924491	0924492	1267469	1267470	
FWH80	2578781	2578782	2668481	2668482	0924471	0924472	1267471	1267472	

Extension Jamb Covers - Side 7 9/16" Wall									
	White		Terra	atone	Sandtone		Forest	Forest Green	
Unit No.	Left	Right	Left	Right	Left	Right	Left	Right	
FWH68	2578783	2578784	2668483	2668484	0924473	0924474	1267473	1267474	
FWH611	2578791	2578792	2668495	2668496	0924493	0924494	1267475	1267476	
FWH80	2578785	2578786	2668485	2668486	0924475	0924476	1267477	1267478	

Extension Jamb Strike Extender

Note:

Located in the hardware section page 165

Sill Ramp Parts

Sill Ramp Insert Kits

Kit Includes:

Exterior ramp, center ramp, track cover, interior ramp and fasteners.

See Accessory Guide 0004392.

Unit No.	Type	Maple	Oak
FWH27/29	_	2572190	2572160
FWH31	_	2572191	2572161
FWH41	AP/PA	2572193	2572155
FWH50	AS/SA	2572190	2572160
FWH50	AP/PA	2572194	2572163
FWH60	AS/SA	2572191	2572161
FWH60	AP/PA	2572195	2572164
FWH80	SAS	2572190	2572160
FWH90	SAS	2572191	2572161



Frames

Sill Ramp Insert - Interior				
	Unit No.	Туре	Maple	Oak
	FWH27/29	_	2572197	2572166
	FWH31	_	2572198	2572167
	FWH41	AP/PA	2572201	2572156
	FWH50	AS/SA	2572197	2572169
	FWH50	AP/PA	2572202	2572169
	FWH60	AP/PA	2572203	2572170
	FWH60	AS/SA	2572198	2572167
	FWH80	SAS	2572197	2572166
	FWH90	SAS	2572198	2572167
II Ramp Insert - Center				
		Unit No.	Туре	Order No.
		FWH27/29	_	2572178
		FWH31	_	2572179
		FWH41	AP/PA	2572158
		FWH50	AP/PA	2572181
		FWH60	AP/PA	2572182
II Ramp Insert - Exterior				
		Unit No.	Туре	Order No.
0		FWH27/29/50	_	2572172
		FWH31	_	2572173
		FWH50	AP/PA	2572175
		FWH60	AP/PA	2572176
		FWH41	AP/PA	2572157
II Ramp Insert - Track Cover				
		Unit No.	Туре	Order No.
		FWH27/29	_	2572184
0		FWH31	_	2572185
		FWH50	AP/PA	2572187
		FWH60	AP/PA	2572188
-		FWH41	AP/PA	2572159

400 Series Frenchwood® Hinged Doors (1988 to Present) 2 Panel, 3 Panel, and Stationary

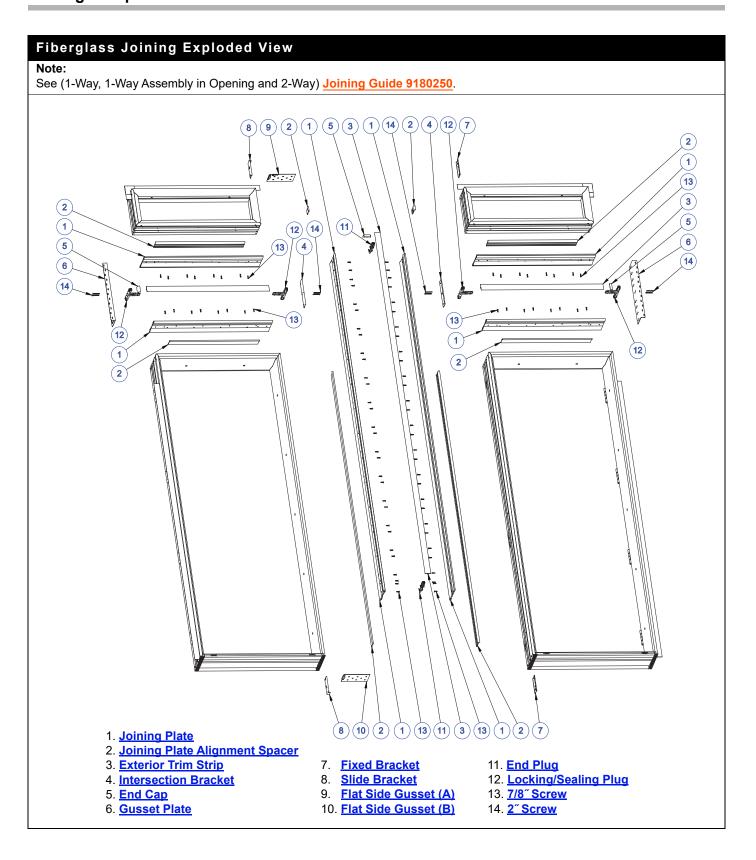
Frames

Frame Parts						
Astragal Weatherstrip -	Astragal Weatherstrip - Foam/Neoprene Sponge / Gray					
		Head AP/PA				
		2579566				
Astragal Weatherstrip F	Plug - Sill					
	Note:	Order No.				
2 3/ ₈	Use with old drainage channel with zinc lock/astragal combination.	2579485				

Threshold with Screws				
	Unit No.	Length	Maple	Oak
2 3/ ₄	29/30/33	40	1207056	1207010
	40/43	52	1207057	1207020
	50	63	1207058	1207025
47/64	510/60	74	1207059	1207030
	8	98	1207060	1207040
	9	111	1207061	1207045
	100/4	120	1207062	1207048
	12	145	1207063	1207050
	160/4	193	1207064	1207055

Screw Package - Thres	shold / 3/4	
	Package includes:	Order No.
	3 screws	1277102
Screw Package - Thres	shold / 5/6	
	Package includes:	Order No.
	5 screws	1277104
Screw Package - Thres	shold / 8/9	
	Package includes:	Order No.
	7 screws	1277106
Screw Package - Three	shold / 10/12	
	Package includes:	Order No.
	9 screws	1277108
Screw Package - Three	shold / 15	
	Package includes:	Order No.
	13 screws	1277110





2 Panel, 3 Panel, and Stationary

Joining Components

Fiberglass Joining Kits

Joining Kits - FGL / 4 9/16"

Kit Includes:

- (2) Joining Plate
- (2) Alignment Spacer
- (1) Exterior Trim Strip (length dimension shown)
- (2) Flange Gusset 18"
- (1) Hardware Kit (1) Sealant

	Size									
	31	33	60	64	68	611	80	100	104	120
					Len	gth	Į.		Į.	
Color	35 ²⁷ / ₃₂	37 ¹⁹ / ₃₂	71	74 ³ / ₄	79 ¹ / ₄	82 ¹ / ₈	95 ¹ / ₄	119 1/4	123 ¹ / ₄	143 ³ / ₄
White	9179836	9179837	9179838	9179839	9179840	9179841	9179842	9179843	9179844	9179845
Terratone	9179826	9179827	9179828	9179829	9179830	9179831	9179832	9179833	9179834	9179835
Sandtone	9179816	9179817	9179818	9179819	9179820	9179821	9179822	9179823	9179824	9179825
Forest Green	9179786	9179787	9179788	9179789	9179790	9179791	9179792	9179793	9179794	9179795
Canvas	9179746	9179747	9179748	9179749	9179750	9179751	9179752	9179753	9179754	9179755
Black	9179736	9179737	9179738	9179739	9179740	9179741	9179742	9179743	9179744	9179745
Dark Bronze	9179766	9179767	9179768	9179769	9179770	9179771	9179772	9179773	9179774	9179775

Joining Kits - FGL / 6 9/16"					
Kit Includes: (2) Joining Plate (2) Alignment Spacer (1) Exterior Trim Strip (length dimension shown) (2) Flange Gusset 18" (1) Hardware Kit (1) Sealant	Color	Size			
		104	140		
		Ler	ngth		
		123 ¹ / ₄	167 ³ / ₄		
	White	9179866	9179867		
	Terratone	9179864	9179865		
	Sandtone	9179862	9179863		
	Forest Green	9179856	9179857		
	Canvas	9179848	9179849		
	Black	9179846	9179847		
	Dark Bronze	9179854	9179855		



Fiberglass Joining Hardware Kits					
Hardware Kit - FGL Joining					
Kit Includes:	Color	Order No.			
(1) Intersection Bracket	White	9180115			
(2) Fixed Bracket (2) Slide Bracket	Terratone	9180114			
(1) Flat Side Gusset Type A	Sandtone	9180113			
(1) Flat Side Gusset Type B	Forest Green	9180110			
(2) Locking/Sealing Plug (2) End Plug	Canvas	9180107			
(2) End Cap	Prairie Grass	9180111			
(18) Screw 10-16 x 2	Cocoa Bean	9180106			
(52) Screw 10-12 x 7/8 (1) Gasket	Dove Grey	9180108			
	Red Rock	9180112			
	Black	9179999			
	Dark Bronze	9180109			

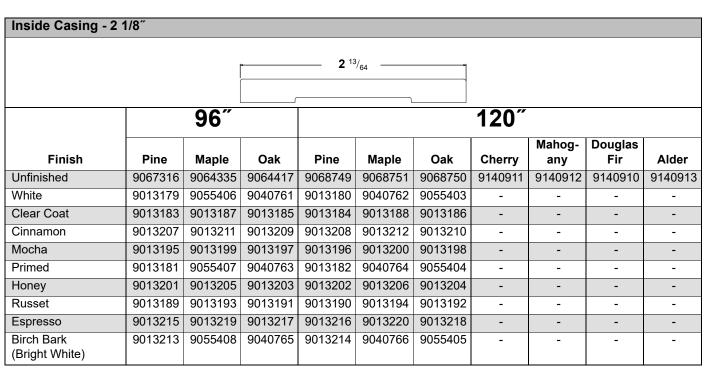
2 Panel, 3 Panel, and Stationary

Joining Components

Fiberglass Joining Kit Components **Trim Strip - FGL 1** ²¹/₃₂ Size Length **37** ²⁷/₃₂ **82** ¹/₈ Color **35** ²⁷/₃₂ 74 ³/₄ **79** ¹/₄ 94 1/4 119 1/4 123 1/4 143 3/4 167 3/4 White 9179978 9179979 9180159 9180160 Terratone Sandtone Forest Green Canvas Prairie Grass Cocoa Bean Dove Grey Red Rock Black Dark Bronze 9179928 9179929 9179933 9179934

End Cap - FGL		
	Co	lor Order No.
	White	9043111
	Terratone	9043119
	Sandtone	9043110
	Forest Gre	een 9043118
	Canvas	9043112
	Prairie Gra	ass 9043117
	Cocoa Be	an 9043116
7	Dove Gre	y 9043113
	Red Rock	9043114
	Black	9043115
	Dark Bron	ze 9043120





Joining Pla	ate - FGL				
Note:		too 4.4/0" also when the control would do with	ما فالمناب و ما و		
veed two pe	er muii. Gut to ii	tes 1 1/2" shorter than the overall mulled length Depth	Size	Length	Order No.
		31		34 ¹⁹ / ₃₂	9179868
9		33	3	36 ¹⁹ / ₃₂	9179869
55		60)	69 ³ / ₄	9179870
		64	ı	73 ¹ / ₂	9179871
ſί		68	3	78	9179872
d\	<u> </u>	4 ⁹ / ₁₆ 61	11	80 ⁷ / ₈	9179873
		80)	94	9179874
		100	00	118	9179875
()\ \		104)4	122	9179876
	120	20	142 ¹ / ₂	9179877	
		100	00	118	9179878
4 ⁹ / ₁₆	6 ⁹ / ₁₆	6 9/16	10	166 ¹ / ₂	9179879

2 Panel, 3 Panel, and Stationary

Note:			
Need one per unit jamb that is to be joined. Required le	ength: Join dimension - 1 1/ ₂ Size	Length	Order No.
	31	26 ³ / ₃₂	9179880
	33	28 ³ / ₃₂	9179881
ζ	60	61 ¹ / ₄	9179882
	64	65	9179883
	68	69 ¹ / ₂	9179884
}	611	72 ³ / ₈	9179885
}	80	85 ¹ / ₂	9179886
	100	109 ¹ / ₂	9179887
	104	113 ¹ / ₂	9179888
	120	134	9179889
	140	158	9179890

Intersection Bracket - FGL		
		Order No.
		9152243

Gusset Plate - FGL / 18"		
Note: Need two per join. Required length: Join dimension - 1 1/2"		
	Туре	Order No.
	Flat	9179993
	Flanged	9179994
Flanged Flat		

Fixed Bracket - FGL	
	Order No.
	9179997



Slide Bracket - FGL	
	Order No.
(10 3	9179998

Flat Slide Gusset - FGL		
	Туре	Order No.
	Α	9179995
	В	9179996
Туре А Туре В		

End Plug - FGL	
	Order No.
	9179992

Locking/Sealing Plug - FGL			
		Order No.	
		9177451	

Screw Package - 7/8" F	GL Screw	
Package Includes: (52) Fasteners 10-16 x 7/8"	PH FL Type 17	
	Qty	Order No.
7/8	52	9159384

Screw Package - 2" FGL Screw		
	Qty	Order No.
	18	9017654

2 Panel, 3 Panel, and Stationary

Joining Components

Narrow Mull Joining Kits

Narrow Mullion Joining Kit with Joining Strip

Note

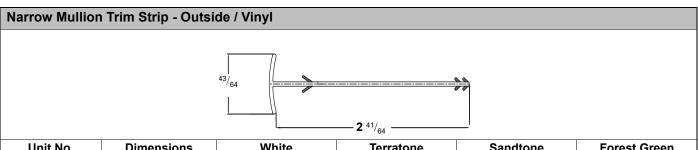
Dimensions shown for outside trim strip.

Kit Includes:

- (8) Screws, PH FL STL Z-Y-D #10-12 X 1-3/4 type 17
- (12) Screws, self-drilling #8-18 x 2-3/8 PH bugle HD #2 blk
- (18) Screws, PH FL STL Z-Y #10-12 X 1 type 17
- (2) End plates
- (1) Sill support bar
- (2) OS narrow mull flashing
- (1) Aluminum joining strip
- (1) Outside trim strip

Unit No.	Dimensions	White	Terratone	Sandtone	Forest Green
FWH31	35 ²⁷ / ₃₂	2510110	2666314	0900401	1267826
FWH68	79 1/4	2576302	2666302	0921202	1267753
FWH611	82 ¹ / ₈	2576303	2666303	0921203	1267754
FWH80	95 1/4	2576304	2666304	0921204	1267755
FWH 10 ft	120	2510111	2666313	0900407	1267811

Narrow Mullion Casing - Interior					
Unit No.	Dimensions	Pine	Maple	Oak	Interior White
FWH68/611/80	96	2579720	2579736	2579733	2579717
FWH10 ft	120	2579887	2579889	2579888	2579890



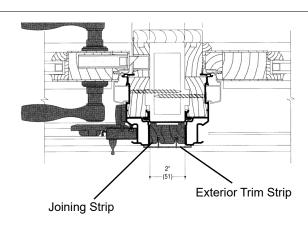
Unit No.	Dimensions	White	Terratone	Sandtone	Forest Green
FWH68	79 1/4	2579702	2668702	0924702	1267807
FWH611	82 1/8	2579703	2668703	0924703	1267808
FWH80	95 1/4	2579704	2668704	0924704	1267809
FWH10 ft	120	2579705	2668705	0924705	1267810

Narrow Mullion Joining Strip - Aluminum						
Unit No.	Dimensions	Order No.	Unit No.	Dimensions	Order No.	
FWH68	78	2579994	FWH80	94	2579996	
FWH611	80 ⁷ / ₈	2579995	FWH10 ft	116	2579997	



Joining Components

Support Mull Joining Kits



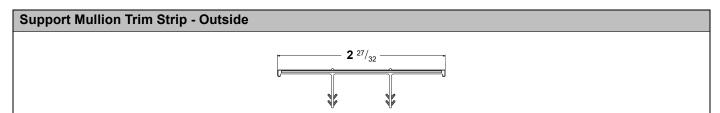
Frenchwood® Hinged Door Support Mullion

Support Mullion Joining Kit

Kit Includes:

Outside vinyl trim strip, filler, flashing. Dimensions shown for outside trim strip.

Unit No.	Dimensions	White	Terratone	Sandtone	Forest Green
FWH68	79 ³ / ₈	2576306	2666306	0921206	1267762
FWH611	82 1/4	2576307	2666307	0921207	1267763
FWH80	95 3/8	2576308	2666308	0921208	1267764



Unit No.	Dimensions	White	Terratone	Sandtone	Forest Green
FWH68	79 ³ / ₈	2579706	2668706	0924706	1267804
FWH611	82 1/4	2579707	2668707	0924707	1267805
FWH80	95 ³ / ₈	2579708	2668708	0924708	1267806

Support Mullion Filler Strip			
	Unit No.	Dimensions	Order No.
	FWH68	79 3/8	2579714
	FWH611	82 1/4	2579715
	FWH80	95 ³ / ₈	2579716

2 Panel, 3 Panel, and Stationary

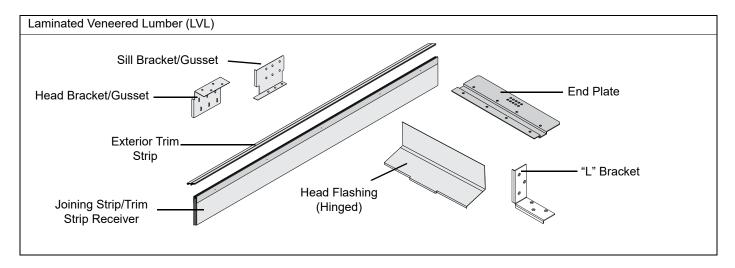
Aluminum Reinforced Joining Kit Components					
Extension Jamb Kit - Exterior					
	Note:	Unit No.	Dimension	Order No.	
	Kit has an aluminum joining strip. Used when joining a Frenchwood Hinged unit with an exterior extension jamb/double screen track is applied to a Flexiframe transom unit.	FWH80	79 1/2	2579701	

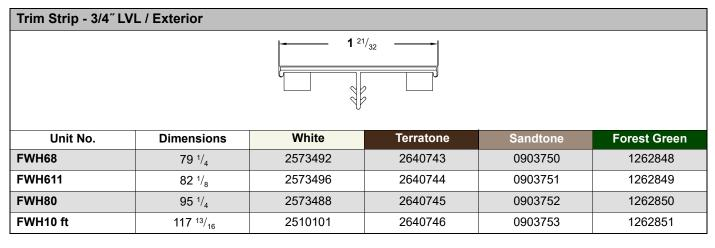


Joining Components

Vintage LVL Joining Kit Components

Note: Laminated Veneered Lumber (LVL) joining system was replaced by Easy Connect Joining System (ECJS) in July 2019. Some kits and component parts are unavailable.





400 Series Frenchwood® Hinged Doors (1988 to Present) 2 Panel, 3 Panel, and Stationary

Joining Flashing - 3/4" LVL		
	Finish	Order No.
	White	2573484
	Terratone	2640727
	Sandtone	0903517
	Forest Green	1252809

Inside Casing - 3/4" LVL / 2 3/8"					
Note:	Length	Finish	Order No.		
Inside casing is not included in the LVL joining kit.	96	Pine	1916007		
		Maple	1916010		
		Oak	1916009		
		Vinyl Wrapped PVC White	1916008		




Joining Components

Universal Drip Cap - Continuous

Note:

Use on side-by-side or vertical joins mulled at the factory or distributor. Consists of 24 gauge aluminum material.



		72″			120″		151	1/2″	
	Pa	Package Quantity		Package Quantity Package Quantity		Package Quantity		Package Quantity	
	1	10	40	1	10	40	1	10	
White	2222525	2222526	2222527	2222546	2222547	2222548	2222555	2222556	
Terratone	2222528	2222529	NA	2222549	2222550	NA	2222557	2222558	
Sandtone	2222530	2222531	NA	2222551	2222552	NA	2222559	2222560	
Forest Green	2222532	2222533	NA	2222553	2222554	NA	2222561	2222562	
Canvas	9003116	9003117	NA	9003126	9003127	NA	9003130	9003131	

2 Panel, 3 Panel, and Stationary

Art Glass Components

Art Glass Stops				
Art Glass Trim Stop- He	ad/Sill			
	U	Jnit No.	Length	Order No.
	AGI	FWH21	12 ²¹ / ₃₂	2370167
	AGI	FWH27	18 9/ ₃₂	2370169
	AGI	FWH29	20 9/ ₃₂	2370171
	AGI	FWH31	24 9/ ₃₂	2370173

Art Glass Trim Stop - S	de			
		Unit No.	Length	Order No.
		AG FWH68	65 ⁷ / ₁₆	2370184
		AGFWH611	68 ⁵ / ₁₆	2370179
		AG FWH80	81 ⁷ / ₁₆	2370185

Art Glass Hardware			
Bracket Package with \$	Shims and Screws - Art Glass / Top and Bot	ttom	
	Package includes:	Unit No.	Order No.
	(6) Upper brackets(3) Lower bracketsshimsfasteners	AG FWD	2370019
Bracket with Screws - A	Art Glass / Top		
	Package includes:	Unit No.	Order No.
	(2) upper brackets fasteners	AG FWD	2370024
Screw - Art Glass / Hea	d Package		
	Package includes:		Order No.
	(11) 1" brass trim screws		2370026
Screw - Art Glass / Sill	Stop Package		'
	Package includes:	Unit No.	Order No.
	(11) 9/16" brass trim screws	FWD/PSC	2370029



Stormwatch® Protection (Coastal Product)

Note:

Andersen® windows and doors with Stormwatch® protection are designed for use in coastal areas. They feature design pressure upgrades, glass options, and structural enhancements. The parts listed in this section are exclusive to the Stormwatch® line.

Parts shared with standard doors are listed in the standard product pages of the section.

Panels - Active

Panel - Active / Single (Impact Resistant)

Panels - Active / Single / High-Performance™ Low-E4® Tempered (Impact Resistant)

Note:

High-Performance™ Tempered Active Panels are available with the following finishes:

Interior: Pine, Maple, Oak and interior White

Exterior: White, Terratone, Sandtone, and Forest Green.

Order by description.

Panels - Active / Single / High-Performance™ Low-E4® Sun II Tempered (Impact Resistant)

Note

High-Performance™ Sun II Tempered Active Panels are available with the following finishes:

Interior: Pine, Maple, Oak and interior White

Exterior: White, Terratone, Sandtone, and Forest Green.

Order by description.

Panels - Active / Single / High-Performance™ Low-E4® Sun 3 Tempered (Impact Resistant)

Note:

High-Performance™ Sun 3 Tempered Active Panels are available with the following finishes:

Interior: Pine, Maple, Oak and interior White

Exterior: White, Terratone, Sandtone, and Forest Green.

Order by description.

Panels - Active / Single / Laminated Monolithic

Note:

Laminated Monolithic Active Panels are available in Gray and Clear. Order by description.

Panel - Active / Double / AP (Impact Resistant)

Panels - Active / Double / AP / High-Performance™ Low-E4® Tempered (Impact Resistant)

Note:

High-Performance™ Tempered Active Panels are available with the following finishes:

Interior: Pine, Maple, Oak and interior White

Exterior: White, Terratone, Sandtone, and Forest Green.

Order by description, specifying unit size as well.



Panels - Active

Panels - Active / Double / AP / High-Performance™ Low-E4® Sun 3 Tempered (Impact Resistant)

Note:

High-Performance™ Sun 3 Tempered Active Panels are available with the following finishes:

Interior: Pine, Maple, Oak and interior White.

Exterior: White, Terratone, Sandtone, and Forest Green.

Order by description, specifying unit size as well.

Panels - Active / Double / AP / High-Performance™ Sun II Tempered (Impact Resistant)

Note:

High-Performance™ Sun II Tempered Active Panels are available with the following finishes:

Interior: Pine, Maple, Oak and interior White.

Exterior: White, Terratone, Sandtone, and Forest Green.

Order by description, specifying unit size as well.

Panels - Active / Double / AP / Laminated Monolithic

Note:

Laminated Monolithic Active Panels are available in Gray and Clear. Order by description, specifying unit size as well.

Panel - Active / Double / PA (Impact Resistant)

Panels - Active / Double / PA / High-Performance™ Low-E4® Tempered (Impact Resistant)

Note:

High-Performance™ Tempered Active Panels are available with the following finishes:

Interior: Pine, Maple, Oak and interior White.

Exterior: White, Terratone, Sandtone, and Forest Green.

Order by description, specifying unit size as well.

Panels - Active / Double / PA / High-Performance™ Low-E4® Sun 3 Tempered (Impact Resistant)

Note:

High-Performance™ Sun 3 Tempered Active Panels are available with the following finishes:

Interior: Pine, Maple, Oak and interior White.

Exterior: White, Terratone, Sandtone, and Forest Green.

Order by description, specifying unit size as well.

Panels - Active / Double / PA / High-Performance™ Sun II Tempered (Impact Resistant)

Note:

High-Performance™ Sun II Tempered Active Panels are available with the following finishes:

Interior: Pine, Maple, Oak and interior White.

Exterior: White, Terratone, Sandtone, and Forest Green.

Order by description, specifying unit size as well.

Panels - Active / Double / PA / Laminated Monolithic

Note:

Laminated Monolithic Active Panels are available in Gray and Clear. Order by description, specifying unit size as well.

Panels - Passive

Panel - Passive

Panels - Passive / High-Performance™ Low-E4® Tempered (Impact Resistant)

Note:

High-Performance™ Tempered Passive Panels are available with the following finishes:

Interior: Pine, Maple, Oak and interior White.

Exterior: White, Terratone, Sandtone, and Forest Green.

Order by description, specifying unit size as well.

Panels - Passive / Laminated Monolithic

Note

Laminated Monolithic Passive Panels are available in Gray and Clear. Order by description, specifying unit size as well.

Panels - Passive / High-Performance™ Sun II Tempered (Impact Resistant)

Note:

High-Performance™ Sun II Tempered Passive Panels are available in Pine, Maple, Oak and interior White are available. Order by description, specifying unit size as well.

Panels - Passive / High-Performance™ Low-E4® Sun 3 Tempered (Impact Resistant)

Note

High-Performance™ Sun 3 Tempered Passive Panels are available in Pine, Maple, Oak and interior White are available. Order by description, specifying unit size as well.



Panels - Passive

Panel Astragal - Stainless Steel (Impact Resistant)

Note:

Astragal comes complete with transition plates and screws.

Panel Astr	agal - Pine								
			nterior/		nterior/		nterior/	Pine In	
		White E			e Exterior		Exterior	Forest Gree	
Unit No.	Length	AP	PA	AP	PA	AP	PA	AP	PA
FWH68	74 ¹³ / ₃₂	2563080	2563081	2664282	2664283	0914182	0914183	1208682	1208683
FWH611	77 9/ ₃₂	2563082	2563083	2664284	2664285	0914184	0914185	1208684	1208685
FWH80	90 ¹³ / ₃₂	2563084	2563085	2664286	2664287	0914186	0914187	1208686	1208687
Panel Astr	agal - Maple	•	<u> </u>						
			nterior/		Maple Interior/		nterior/	Maple Interior/	
		White E	Exterior		e Exterior		Exterior	Forest Gree	en Exterior
Unit No.	Length	AP	PA	AP	PA	AP	PA	AP	PA
FWH68	74 ¹³ / ₃₂	2563086	2563087	2664288	2664289	0914188	0914189	1208688	1208689
FWH611	77 9/ ₃₂	2563088	2563089	2664290	2664291	0914190	0914191	1208690	1208691
FWH80	90 13/32	2563090	2563091	2664292	2664293	0914192	0914193	1208692	1208693
Panel Astr	agal - Oak								
		Oak In	terior/	Oak In	nterior/	Oak In	terior/	Oak In	terior/
		White E	Exterior	Terratone	e Exterior	Sandtone	Exterior	Forest Gree	en Exterior
Unit No.	Length	AP	PA	AP	PA	AP	PA	7	PA
FWH68	74 ¹³ / ₃₂	2563092	2563093	2664294	2664295	0914194	0914195	1208694	1208695
FWH611	77 9/ ₃₂	2563094	2563095	2664296	2664297	0914196	0914197	1208696	1208697
FWH80	90 ¹³ / ₃₂	2563096	2563097	2664298	2664299	0914198	0914199	1208698	1208699
Panel Astr	agal - Interio	or White	<u> </u>						
								White Inter	
								Exte	rior
						Unit No.	Length	AP	PA
						FWH68	74 ¹³ / ₃₂	2563098	2563099
						FWH611	77 9/ ₃₂	2563101	2563102
						FWH80	90 13/32	2563103	2563104

Astragal Plug				
		Order No.		
		9013253		

Stormwatch® Protection (Coastal Product)

Panels - Stationary

Panel - Stationary (Impact Resistant)

Panels - Stationary / High-Performance™ Low-E4® Tempered (Impact Resistant)

Note:

High-Performance™ Tempered Stationary Panels are available with the following finishes:

Interior: Pine, Maple, Oak and interior White.

Exterior: White, Terratone, Sandtone, and Forest Green.

Order by description.

Panels - Stationary / Laminated Monolithic

Note:

Laminated Monolithic Stationary Panels are available in Gray and Clear. Order by description.

Panels - Stationary / High-Performance™ Sun II Tempered (Impact Resistant)

Note:

High-Performance™ Sun II Tempered Stationary Panels are available in Pine, Maple, Oak and interior White are available. Order by description.

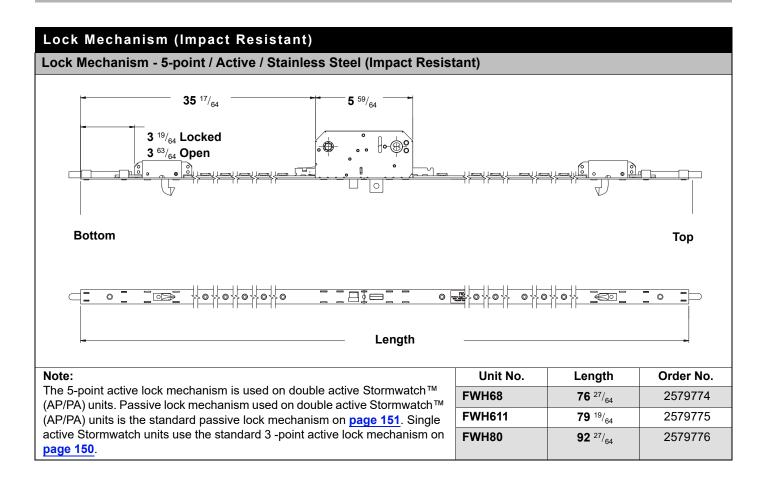
Panels - Stationary / High-Performance™ Low-E4® Sun 3 Tempered (Impact Resistant)

Note:

High-Performance™ Sun 3 Tempered Stationary Panels are available in Pine, Maple, Oak and interior White are available. Order by description.



Hardware



Stormwatch® Protection (Coastal Product)

Frames

Complete Sill Assembly (Impact Resistant)

Note

Replace with A-Series frame.

Head Jamb Assembly (Impact Resistant)

Note:

Replace with A-Series frame.

Side Jamb Assembly (Impact Resistant)

Note:

Replace with A-Series frame.

Sill Components (Impact Resistant)								
Sill Step with Screws - Oak								
	Unit No.	Length	Oak	Unit No.	Type	Length	Oak	
	FWH21	22 ⁷ / ₁₆	2573711	FWH41	AP/PA	45 31/32	2573715	
	FWH27	28 ¹ / ₁₆	2573712	FWH50	AP/PA	57 ⁷ / ₃₂	2573716	
	FWH29	30 ¹ / ₁₆	2573713	FWH54	AP/PA	61 7/32	2573717	
	FWH31	34 ¹ / ₁₆	2573714	FWH60	AP/PA	69 7/32	2573718	



Frames

Service Replacement

Service Replacement Only Parts

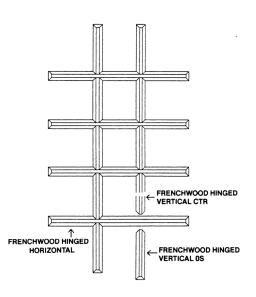
Service Replacement Only Parts

Note

This section is specifically designed for parts that should only be ordered if a Field Service Manager/Service Provider has requested them to be ordered <u>or</u> if the customer agrees to also pay for a non-warranty repair/replace service job (subject to availability) for these parts to be installed. We do not recommend anyone other than a trained AW employee or Service Provider install these parts due to the complexity of installation, modifications required for installation and/or requirement of special tools.



Exterior Grilles



Frenchwood® Hinged Door Exterior Grilles

Exterior Grille Kit - Colonial / 7/8" / Flat Profile / LDN

Unit No.	Forest Green	Unit No.	Forest Green	Unit No.	Forest Green
FWH2168	1267592	FWH21611	1267596	FWH2180	1267601
FWH2768	1267593	FWH27611	1267597	FWH2780	1267602
FWH2968	1267594	FWH29611	1267598	FWH2980	1267603
FWH3168	1267595	FWH31611	1267599	FWH3180	1267604

Exterior Grilles - Colonial / 7/8" / Vertical Center

Note:

7/8" Exterior Colonial Grilles - Vertical Center in White and Terratone are not available.

Unit No.	Dimensions	Sandtone
FWH68	12 13/32	0924808
FWH611	12 ⁶³ / ₆₄	0924809
FWH80	12 29/32	0924810

Exterior Grilles - Colonial / 7/8" / Vertical Outside

Note:

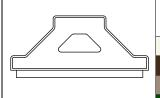
7/8" Exterior Colonial Grilles - Vertical Outside in White and Terratone are not available.

Unit No.	Dimensions	Sandtone	
FWH68	12 9/64	0924812	
FWH611	12 ²³ / ₃₂	0924813	
FWH80	12 ⁴⁵ / ₆₄	0924814	

Exterior Grilles - High Definition (HDN)

Permanently applied grilles can only be ordered by Andersen Territory Service Representatives, Andersen Service Dealers and Providers.

Exterior Grilles - Taped / Chamfer A / 96"



I				
Width/	2 ¹ / ₄ "	1 1/8″	7/8"	3/4"
Length	96"	96"	96"	96"
White	1284332	1284331	1284330	1284329
Terratone	9011974	9011973	9011972	9011971
Sandtone	1284328	1284327	1284326	1284325
Forest Green	9011970	9011969	9011968	9011967
Canvas	1284360	1284359	1284358	1284357

Exterior Grill	e - HDN / L
	\neg
VHB	

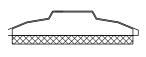
Exterior Grille - HDN / Lineal / PVC									
	Width/	2 1/4"		1 1	/8"	7/8"		3/4"	
	Length	60"	84"	60"	84"	60"	84"	60"	84"
	White	N	Α	2322038	2322039	2322034	2322035	2322030	2322031
VHB	Terratone	N	Α	N/A	N/A	N/A	N/A	N/A	N/A
	Sandtone	N	Α	N/A	N/A	N/A	N/A	N/A	N/A

Exterior Grilles - Low Definition (LDN)

Permanently applied grilles can only be ordered by Andersen Territory Service Representatives, Andersen Service Dealers and

Exterior Grille - Ribbed Profile (March 17, 1997 to 2004)

Exterior Grille - Flat Profile (1990 to March 17, 1997)



Width/	2 ¹ / ₄ "	1 1/8"	7/8"	3/4"	
Length	72"	72"	72"	72"	
White	N/A	2322120	2322116	2322111	
Terratone	N/A	2322121	N/A		
Sandtone	N/A	2322122	N/A		
Forest Green	N/A	2322123	N/A		

ב

,		<i>'</i>			
W	/idth/	2 1/4"	1 1/8"	7/8"	3/4"
Length		72"	72"	72"	72"
Whit	te	N/A	N/A	2322115	2322110
Terra	atone	N/A	N/A	2322117	2322112
Sand	Itone	N/A	N/A	2322118	2322113
Fores	st Green	N/A	N/A	2322119	2322114

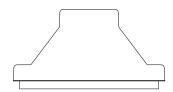


Interior Grilles - High Definition (HDN)

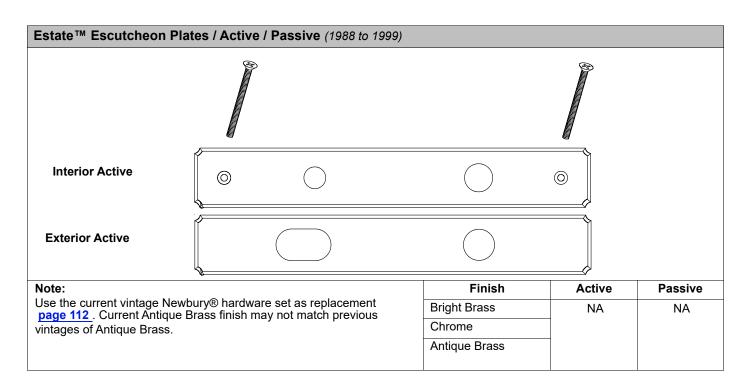
Interior Grilles - Taped / Chamfer A

Note:

Permanently applied grilles can only be ordered by Andersen Territory Service Representatives, Andersen Service Dealers and Providers. Contact your local <u>Andersen Service Provider</u>.



			D:		
	1	Pine			
	Length	3/4"	7/8″	1 1/8″	2 ¹ / ₄ "
	22″	2321131	2321136	2321141	2321146
	34″	2321132	2321137	2321142	2321147
PINE	44"	2321133	2321138	2321143	2321148
	60″	2321134	2321139	2321144	2321149
	84″	2321135	2321140	2321145	2321150
		Oak			
	Length	3/4"	7/8"	1 1/8″	2 ¹ / ₄ "
	22″	2321111	2321116	2321121	2321126
OAK	34"	2321112	2321117	2321122	2321127
	44"	2321113	2321118	2321123	2321128
	60″	2321114	2321119	2321124	2321129
	84″	2321115	2321120	2321125	2321130
		Maple			
	Length	3/4"	7/8"	1 ¹ / ₈ "	2 ¹ / ₄ "
MAPLE	22″	2321010	2321015	2321020	2321025
	34"	2321011	2321016	2321021	2321026
	44"	2321012	2321017	2321022	2321027
	60″	2321013	2321018	2321023	2321028
	84″	2321014	2321019	2321024	2321029



nish Size	
0.20	Order No.
rass 56MM x 4MM	2579626
56MM x 4MM	2579520
,	rass 56MM x 4MM ass 56MM x 4MM

Package includes: (1) 6 mm screw set (silver)	Silver
(1) Allen wrench Current handle set screw package is on page 145	2579538

Set Screw Package - Handle (Prior to 1990)		
	Package includes:	Black
	(1) 5 mm screw set (black) (1) Allen wrench	2579541



Shims		
Gasket Shim		
	Length	Order No.
	48"	8286001
Hinge Shim		
		Order No.
0		2579730
0		

Sill Drainage Channel				
Note: Increases the performance of single (AL/AR) and active	e/stationary (i.e. SAR/ASL/SASR) F	WH doors.		
Sill Drainage Channel - Single Doors				
		Unit No.	Gray	
		FWH27	2578613	
		FWH29	2578614	
		FWH31	2578615	
Sill Drainage Channel - 2 Panel (1990 to 2003)				
	Unit No.	Type	Gray	
	FWH41	AP/PA	2578609	
	FWH50	AP/PA	2578610	
	FWH54	AP/PA	2578611	
	FWH60	AP/PA	2578612	

Service Replacement

