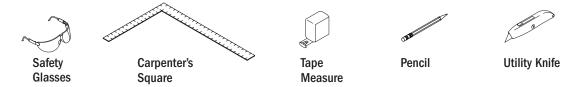
Rough Opening Template Instructions for Specialty Windows



Read these instructions before starting procedure. For additional information visit www.andersenwindows.com. For questions call 1-888-888-7020.

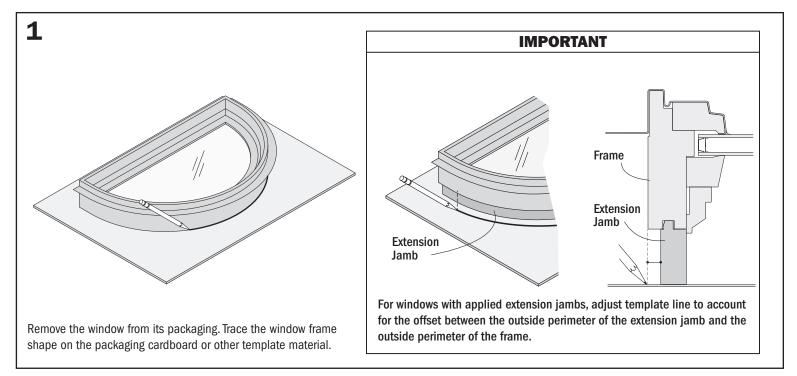
Para obtener una versión en español de esta guía, visite el sitio andersenwindows.com

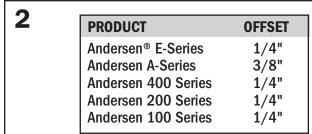
Tools and Supplies Needed:

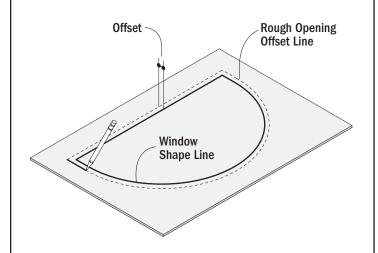


WARNING

- Windows and doors can be heavy. Use safe lifting techniques and a reasonable number of people with enough strength to lift, carry, and install window and door products. Heavier windows and doors will require mechanical assistance. Failure to do so could result in injury, product or property damage.
- Follow manufacturers' instructions for hand and power tools. Always wear safety glasses. Failure to do so could result in injury, product or property damage.
- DO NOT lift or carry window or door by the exterior trim or extension jambs. Doing so could result in injury, product or property damage.







Draw a rough opening offset line around the window shape. The offset dimension is specific to the window series.

