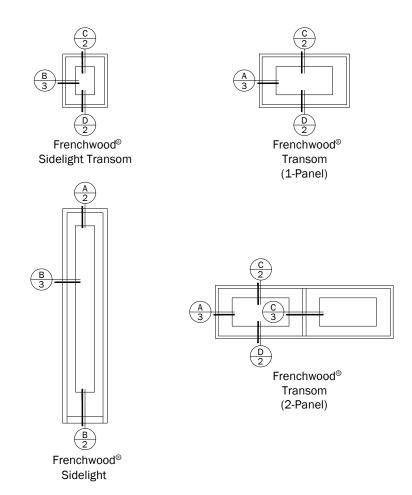
400 SERIES

Andersen W

Frenchwood® Patio Door Sidelights & Transoms



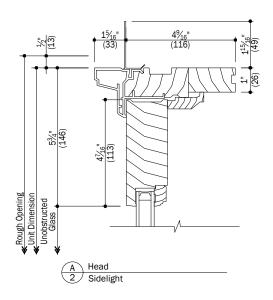
Notes:

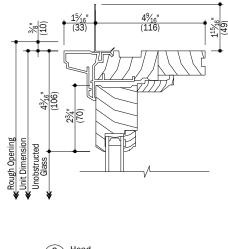
Details have been optimized for use in architectural software and do not match manufacturing specifications. Dimensions in parentheses are in millimeters.

See Pages 4 & 5 for Accessories

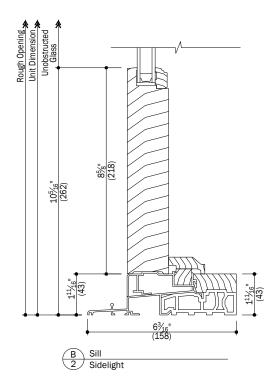
Date: 10/04/16 Scale: None

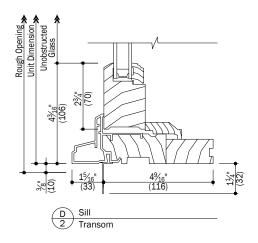












Notes:

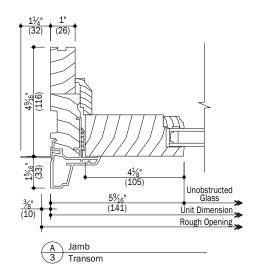
Details have been optimized for use in architectural software and do not match manufacturing specifications. Dimensions in parentheses are in millimeters.

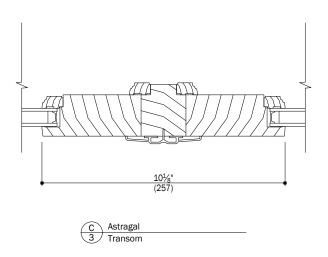
See Pages 4 & 5 for Accessories

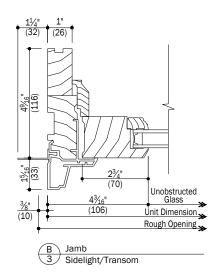
Date: 10/04/16 Scale: 3" (76) = 1' (305)

File: AW 400 Series Sections Sidelight & Transom Page 02 of 05









Notes:

Details have been optimized for use in architectural software and do not match manufacturing specifications. Dimensions in parentheses are in millimeters.

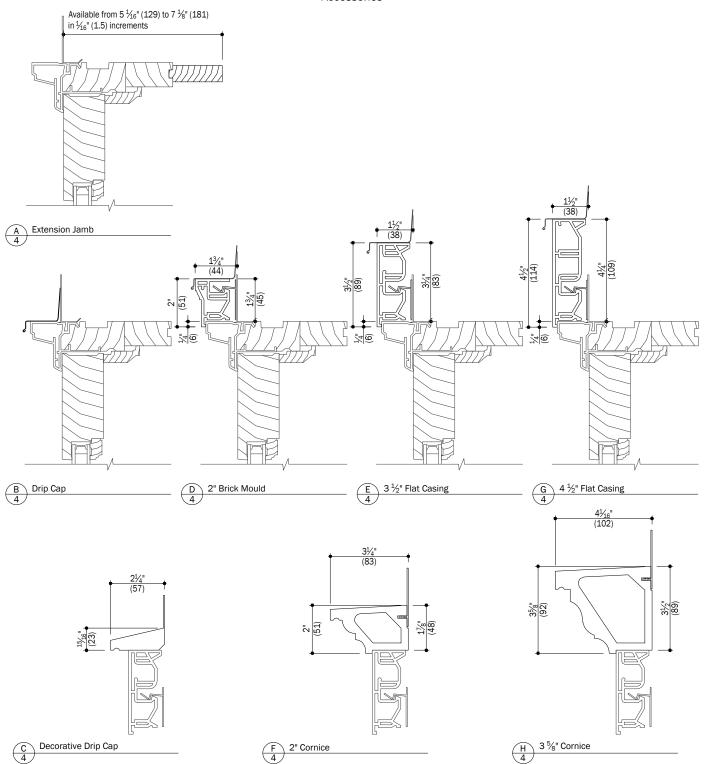
See Pages 4 & 5 for Accessories

Date: 10/04/16 Scale: 3" (76) = 1' (305)

400 SERIES



Frenchwood® Patio Door Sidelights & Transoms Accessories



Notes:

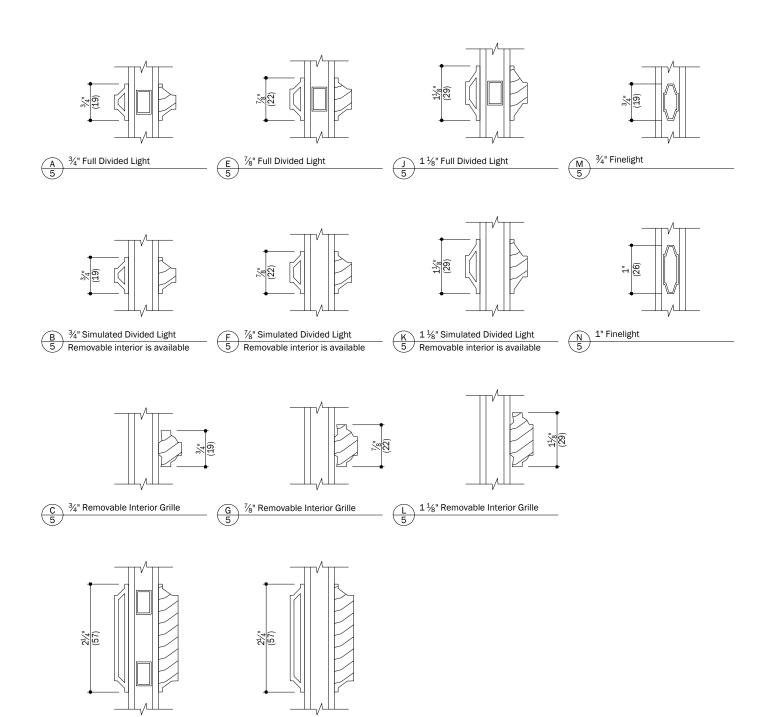
Details have been optimized for use in architectural software and do not match manufacturing specifications. Dimensions in parentheses are in millimeters.

Date: 10/04/16 Scale: 3" (76) = 1' (305)

400 SERIES



Frenchwood® Patio Door Sidelights & Transoms Accessories



Notes

2 1/4" Full Divided Light

Simulated check rail

Details have been optimized for use in architectural software and do not match manufacturing specifications. Dimensions in parentheses are in millimeters.

 $2\frac{1}{4}$ " Simulated Divided Light

Simulated check rail

Date: 10/04/16 Scale: 6" (152) = 1' (305)